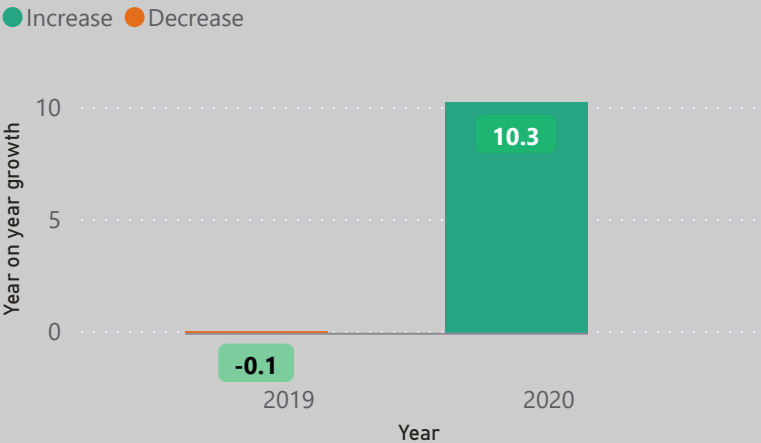

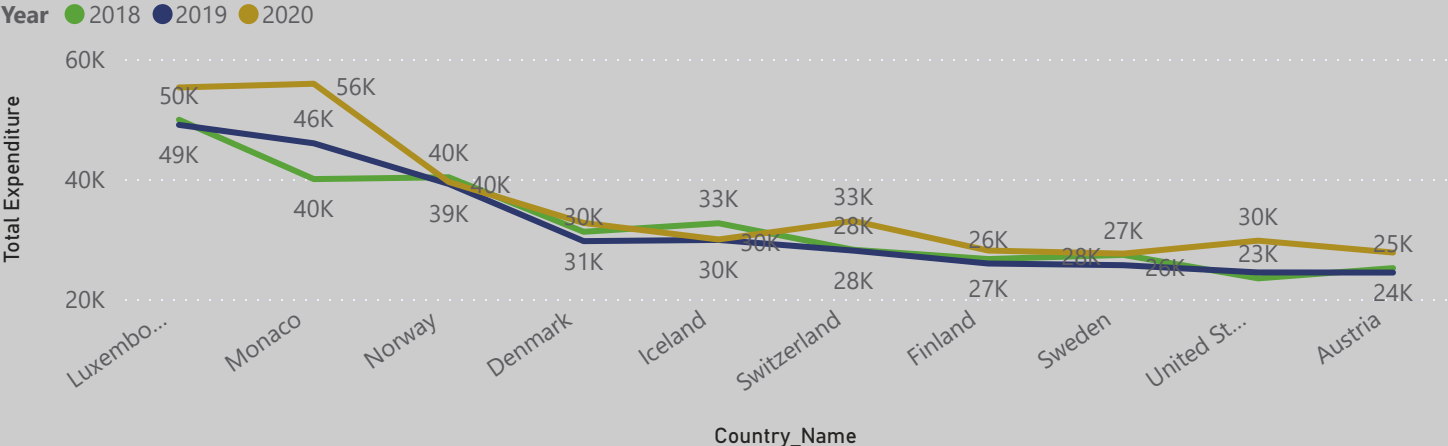


GLOBAL HEALTH EXPENDITURE ANALYSIS

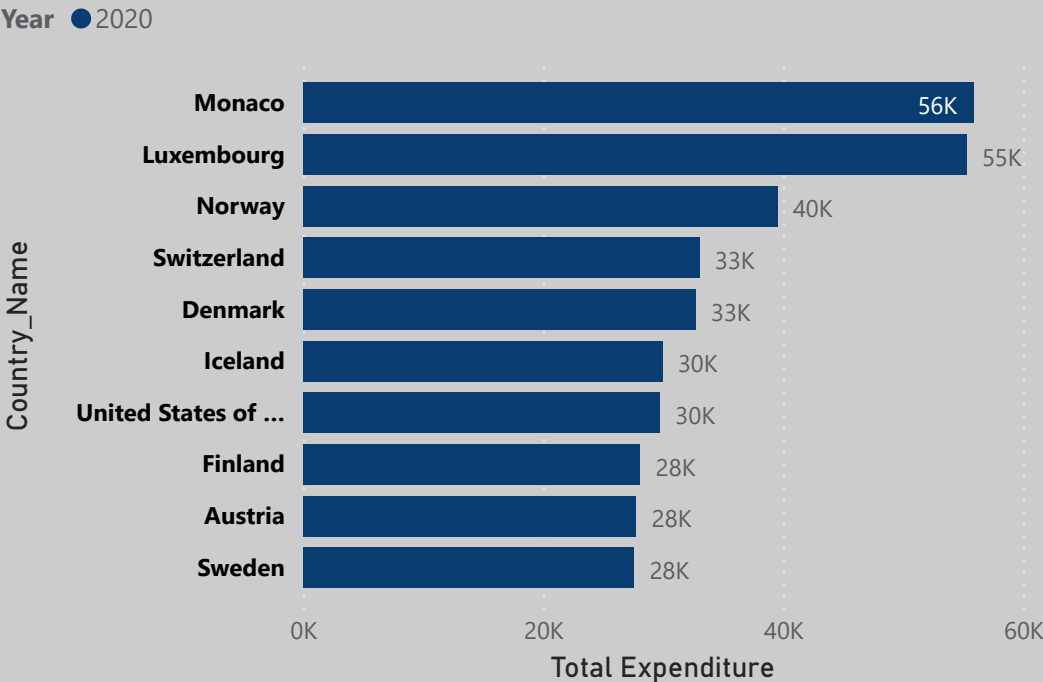
Year on year growth by Year



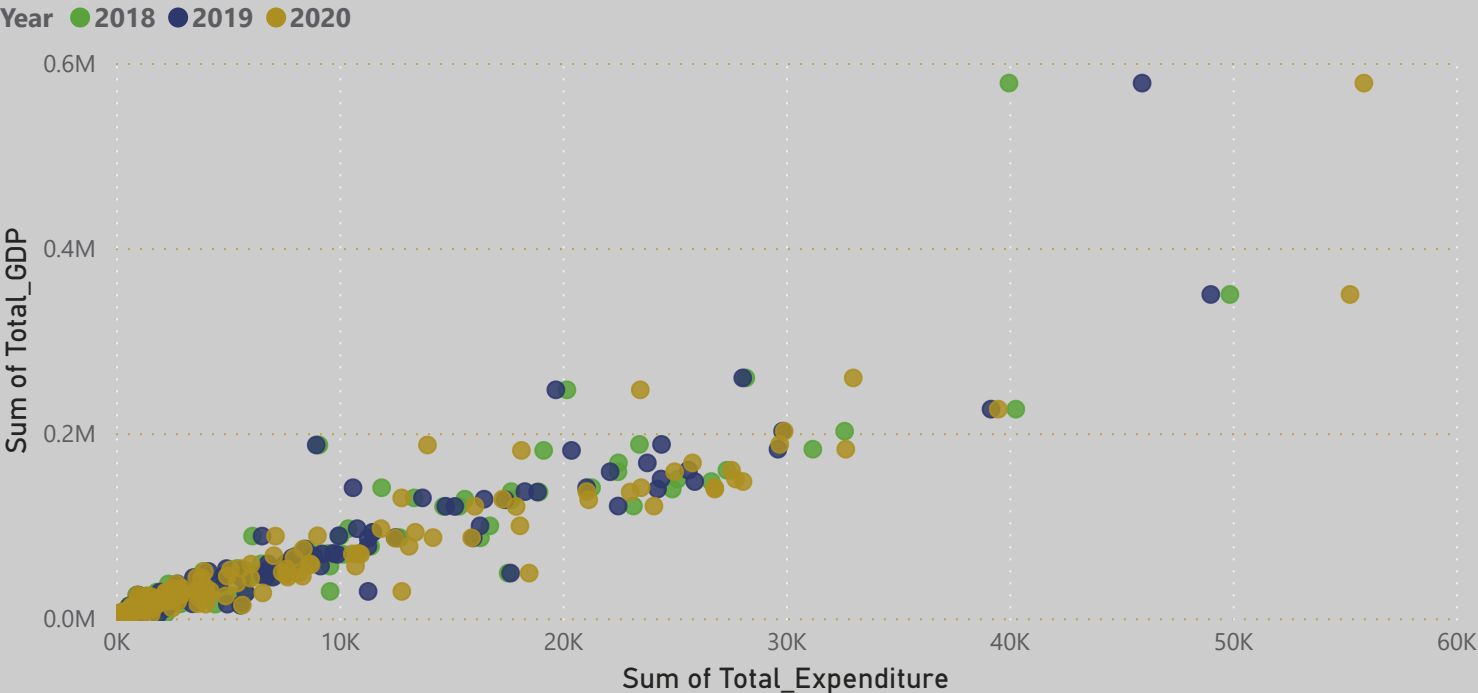
Total Expenditure by Country_Name and Year



Total Expenditure by Country_Name and Year



Sum of Total_Expenditure and Sum of Total_GDP by Country_Name and Year



DAX Results

Monaco

Highest Expenditure Country

Democratic Republic of the Congo

Lowest Expenditure Country

26M

TOTAL GDP

5.09

Average Annual growth

42.35K

Sum of expenditure per capita

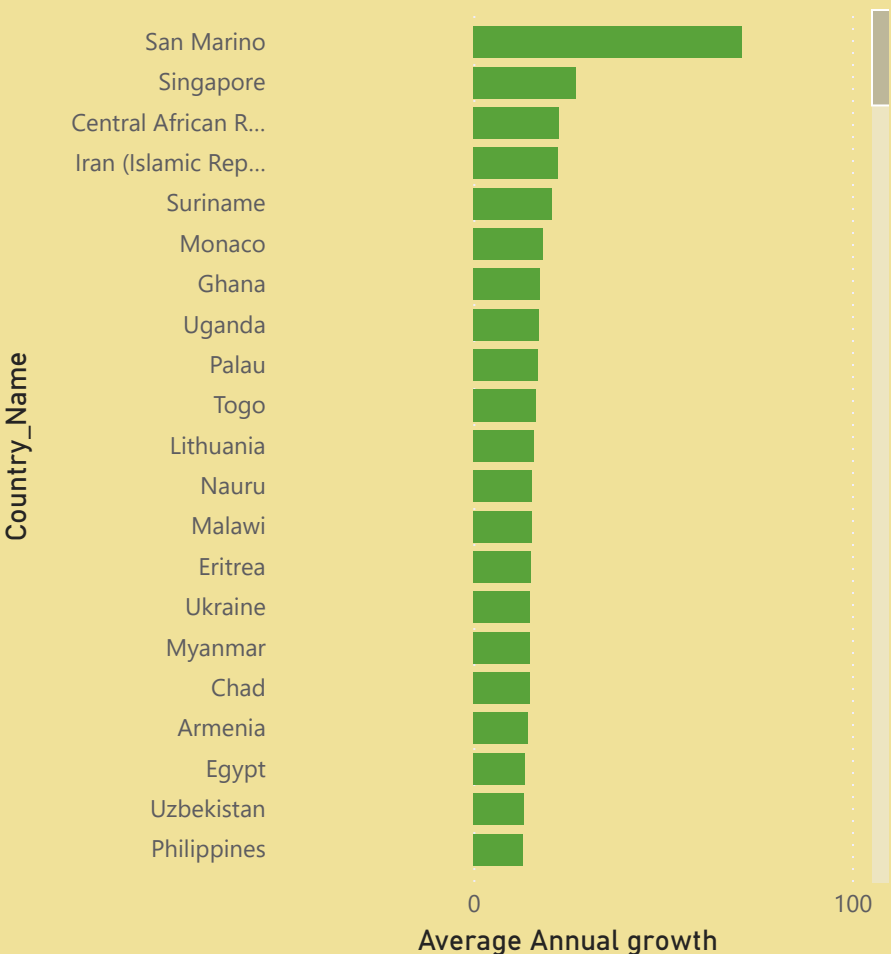
12.98

Gdp_Share

3.4M

Total Expenditure

Average Annual growth by Country_Name



Key influencers Top segments



What influences Total_GDP to ?



INSIGHTS & SUMMARY

- . TOTAL GDP IS "26 MILLION"**
- . HIGHEST EXPENDITURE COUNTRY IS "MONACCO"**
- . LOWEST EXPENDITURE COUNTRY IS " DEMOCRATIC REPUBLIC OF THE CONGO"**
- . TOTAL EXPENDITURE IS "3.4 MILLION"**
- . THE HIGHEST EXPENDITURE IS MADE BY "MONACCO" AND 2ND HIGHEST CITY IS "LEXEMBOURGH" IN YEAR OF "2020"**
- . IN YEAR OF 2020 YEAR ON YEAR GROWTH IS "10.30"**
- . Monaco in Year 2020 made up 5.55% of Total Expenditure**
- . 2020 had the highest average Total Expenditure at 35,933.90, followed by 2018 at 32,477.20 and 2019 at 32,207.80**
- . Most Country_Name were below 5855 in Sum of Total_Expenditure and below 45120 in Sum of Total_GDP.**
- . ACROSS ALL 191 COUNTRIES AVERAGE ANNUAL GROWTH RANGED FROM "-46.25" TO "70.92"**
- . At 70.92, San Marino had the highest Average Annual growth and was 253.33% higher than Yemen, which had the lowest Average Annual growth at -46.25.**