

FLITER  
DANEI

Outlet Locatio...  
Tier 3

Outlet Size  
All

Item Type  
All

\$0.47M

TOTAL SALE



141

AVERAGE SALE



3350

NO OF ITEM



3.9

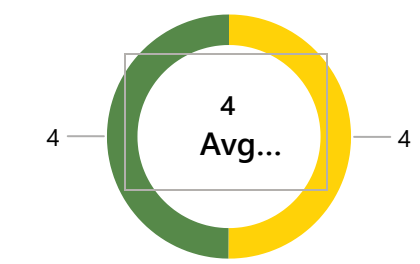
AVERAGE RATING



Total Sale	Avg Sale	No of item	Avg Rating
------------	----------	------------	------------

FAT CONTENT

Regular Low Fat



FAT BY OUTLET

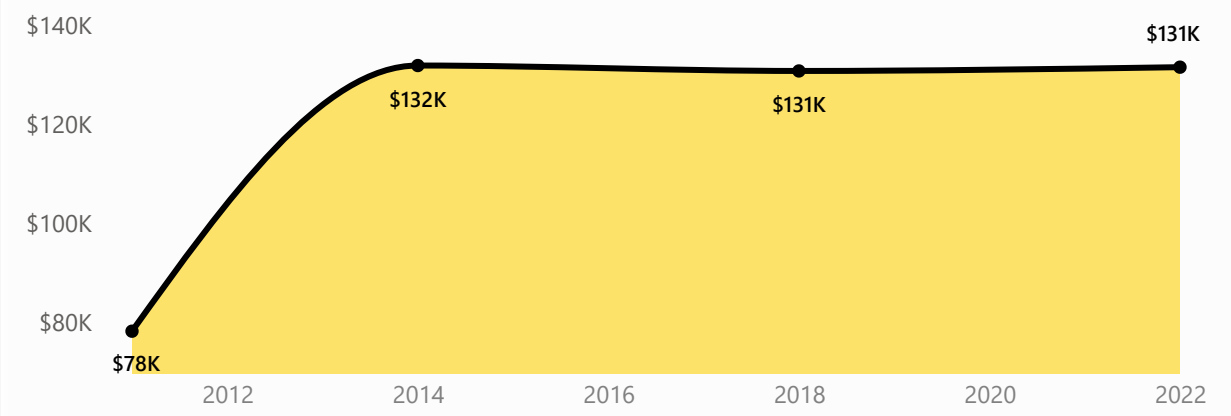
Low Fat Regular



ITEM TYPE

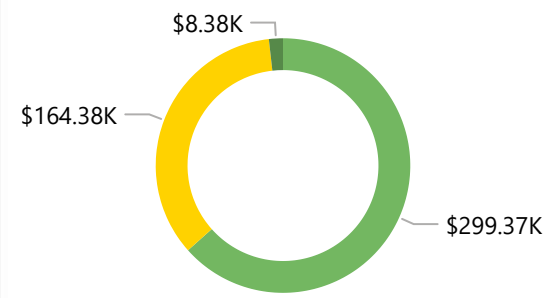
Breakfast	4
Seafood	4
Starchy F...	4
Baking G...	4
Canned	4
Dairy	4
Meat	4
Frozen F...	4
Househo...	4
Others	4
Soft Drin...	4
Fruits an...	4
Snack Fo...	4
Health a...	4
Hard Dri...	4
Breads	4

OUTLET ESTABLISHMENT



OUTLET SIZE

Medium High Small



OUTLET LOCATION

Tier 3



OUTLET TYPE

Outlet Type	Total Sale	No of item	Avg Sale	Avg Rating	Item Visibility
Supermarket Type2	\$131.48K	928	142	4	56.62
Grocery Store	\$78.13K	555	141	4	56.31
Supermarket Type3	\$130.71K	935	140	4	54.80
Supermarket Type1	\$131.81K	932	141	4	55.88
Total	\$472.13K	3350	141	4	223.61