

₹960.21M

Revenue

2M

Sales Qty

₹24.66M

Total profit margin

year

2017

2018

2019

2020

month_name

April

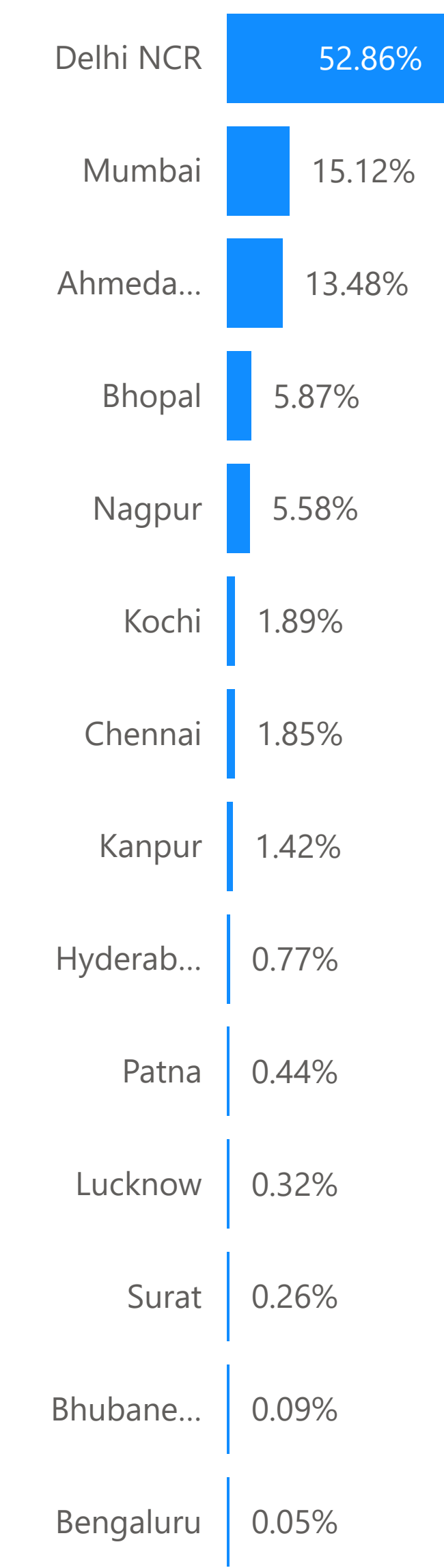
August

December

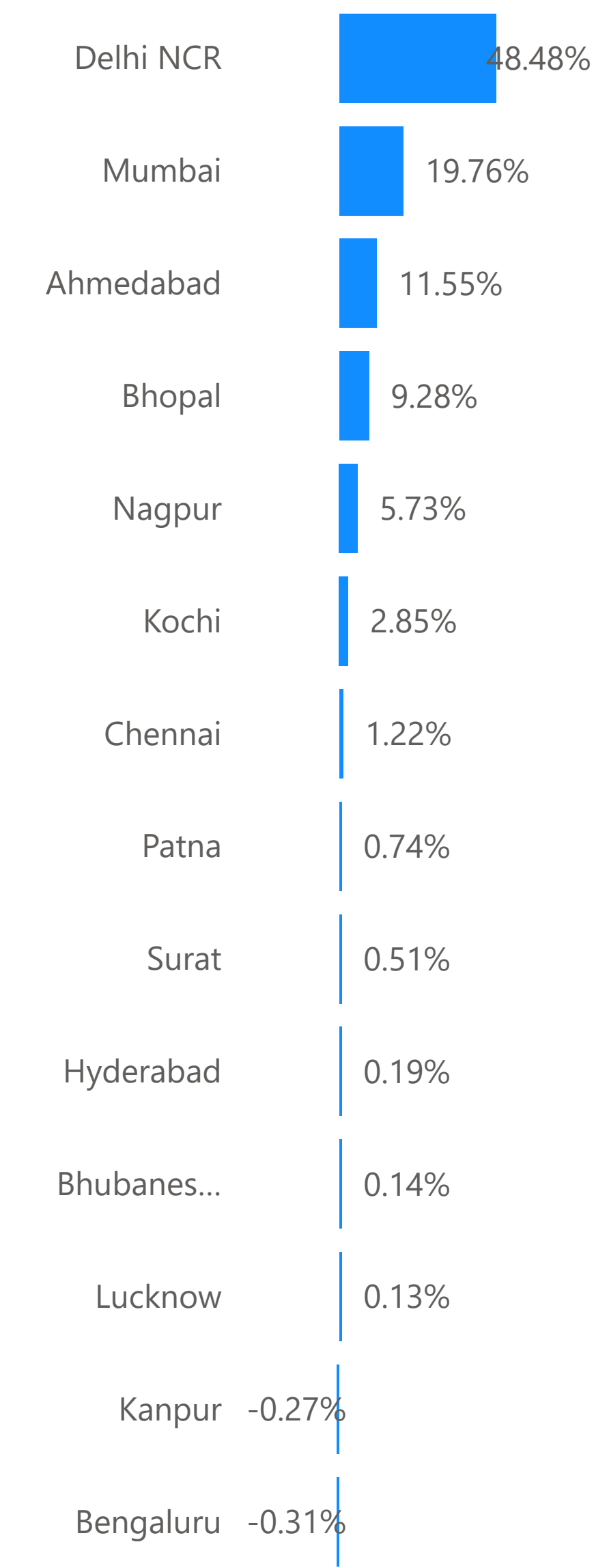
February

>

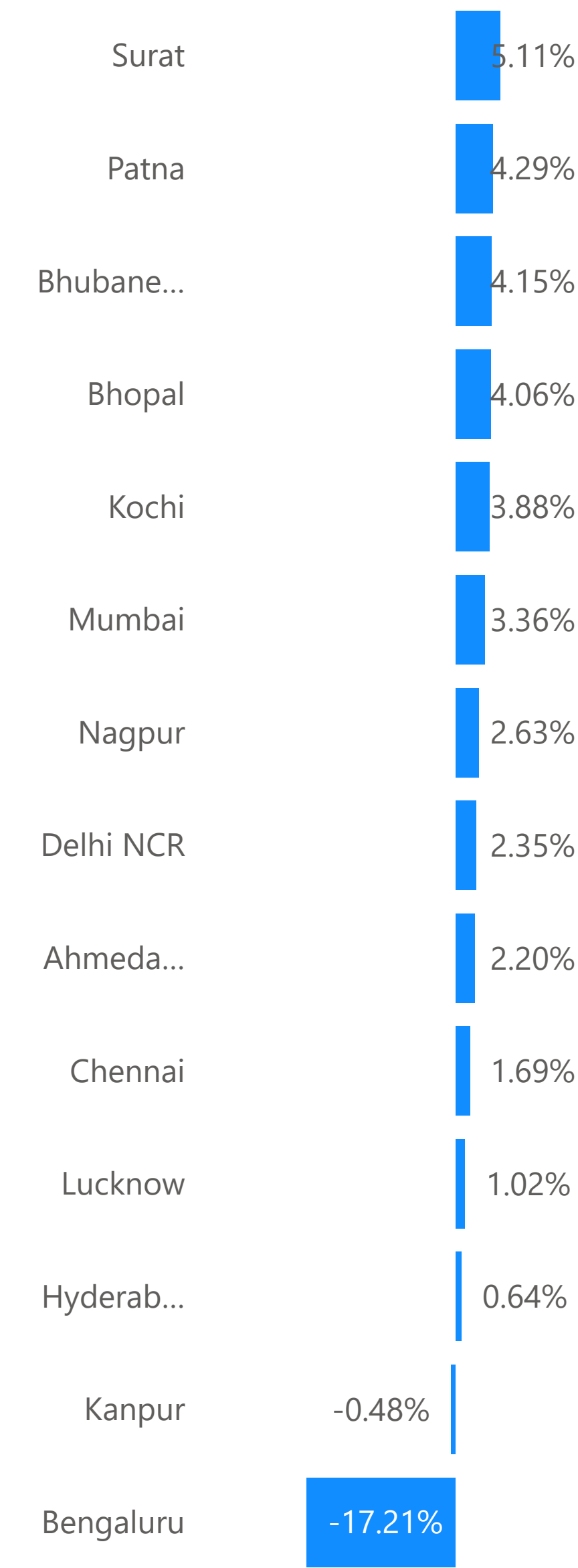
Revenue contribution by markets



profit contribution by markets

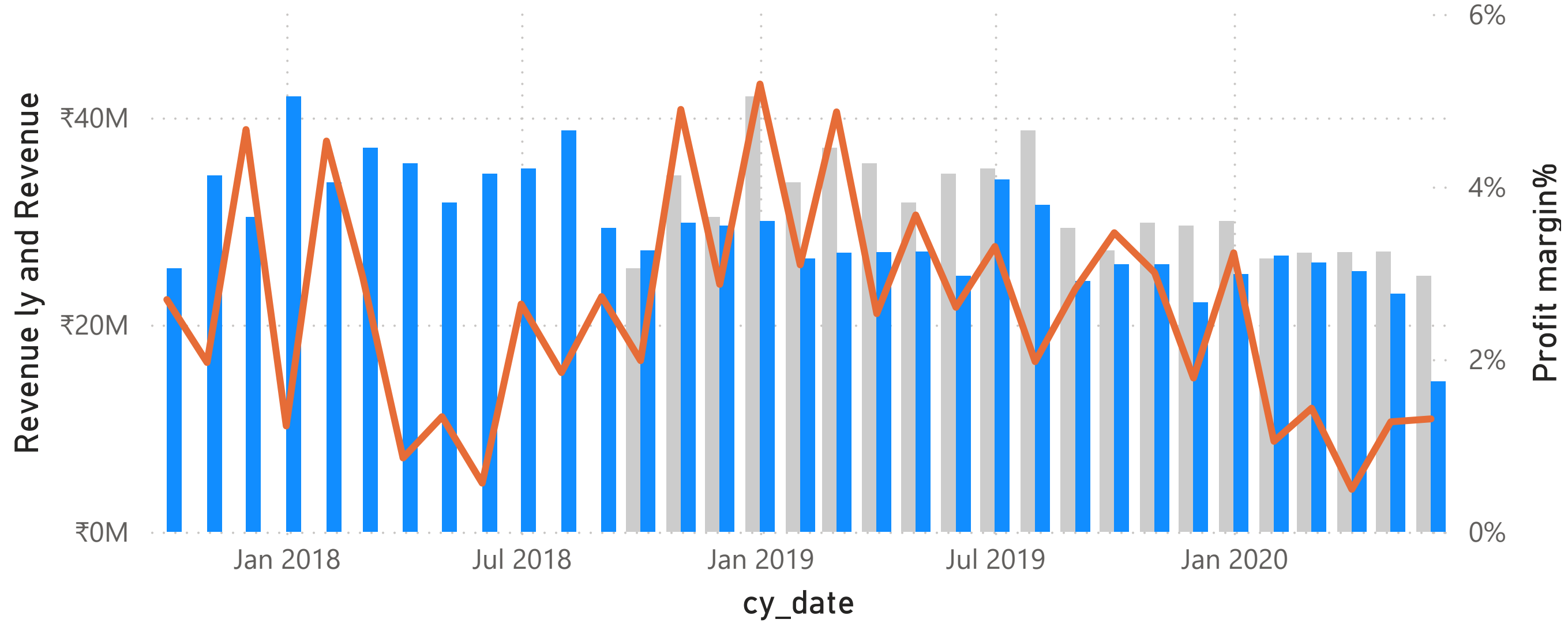


Profit % by markets



Revenue ly, Revenue and Profit margin% by cy_date

Revenue ly Revenue Profit margin%



custmer_name	Revenue	Revenue contribution%	profit margin contribution %	Profit margin%
Electricalslance Stores	₹1,905,947.76	0.20%	-0.15%	-1.97%
Electricalsbea Stores	₹333,619.31	0.03%	0.01%	0.82%
Info Stores	₹34,785,582.05	3.62%	1.28%	0.90%
Insight	₹3,307,440.61	0.34%	0.14%	1.05%
Zone	₹5,006,595.61	0.52%	0.25%	1.21%
Excel Stores	₹48,435,628.87	5.04%	2.76%	1.40%
Synthetic	₹6,085,316.01	0.63%	0.36%	1.44%
Acclaimed Stores	₹20,875,631.82	2.17%	1.30%	1.54%
Sage	₹2,218,026.24	0.23%	0.14%	1.55%
Path	₹12,781,784.74	1.33%	0.87%	1.68%
Enic Stores	₹18,421,321.69	1.92%	1.33%	1.79%
Total	₹960,211,894.59	100.00%	100.00%	2.57%