

\$8,17,860

Revenue

21350

Number of Ord...

49574

Number of Pizza...

4

Number of catego...

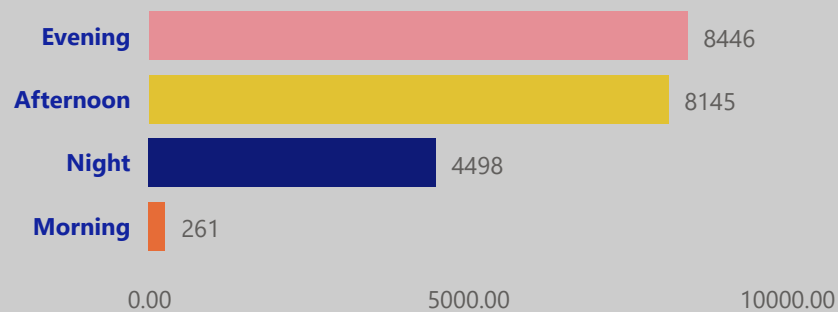
32

Types of Pizza

38.31

Avg Order Value

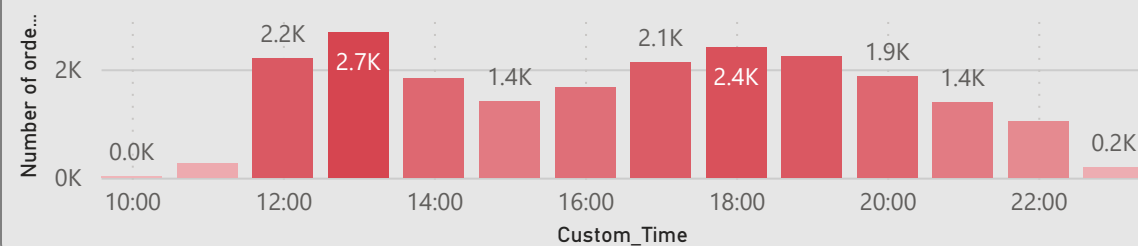
Orders Every Session



Name of week	10:00	11:00	12:00	13:00	14:00	15:00	16:00	17:00	18:00	19:00	20:00	21:00	22:00	23:00	Total
Friday		48	344	458	302	179	228	278	383	387	327	287	243	74	3538
Monday		57	379	393	225	167	229	273	326	267	224	139	105	10	2794
Saturday		1	186	250	231	250	255	313	348	367	376	306	212	63	3158
Sunday		2	195	234	242	233	227	301	338	302	233	181	126	10	2624
Thursday	1	55	382	472	307	210	262	331	388	312	249	159	98	13	3239
Tuesday	1	49	339	437	261	191	227	315	300	309	245	158	130	11	2973
Wednesday		47	387	442	268	181	241	319	326	294	221	163	127	8	3024
Total	2	259	2212	2686	1836	1411	1669	2130	2409	2238	1875	1393	1041	189	21350

Number of orders by Custom_Time

Count of Custom_Time 0.00K 2.69K



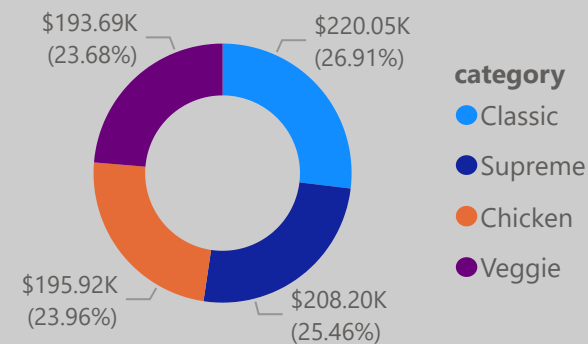
Top 3 Basis Revenue

name	Sum of Sales
The Thai Chicken Pizza	\$43,434.25
The Spicy Italian Pizza	\$34,831.25
The Classic Deluxe Pizza	\$38,180.50
Total	\$2,00,623.50

Bottom 3 Basis Revenue

name	Sum of Sales
The Spinach Supreme Pizza	\$15,277.75
The Green Garden Pizza	\$13,955.75
The Brie Carre Pizza	\$11,588.50
Total	\$40,822.00

Sum of quantity by category



Sum of quantity by size

