

CREDIT CARD TRANSACTION REPORT

Revenue
112M

Amount
90M

Interest
16M

Count
1M

card_category	Sum of Revenue	Sum of total_trans_amt	Sum of interest_earned
Blue	93328009	74798624	1,31,10,060.36
Silver	11245441	9234342	16,34,004.26
Gold	4987754	4115440	7,58,539.32
Platinum	2271216	1906628	3,23,258.10
Total	111832421	90055034	1,58,25,862.04

Q4

Q3

Q2

Q1

Week_Start_Date

All

Silver

Gold

Blue

Platinum

(Blank)

F

M

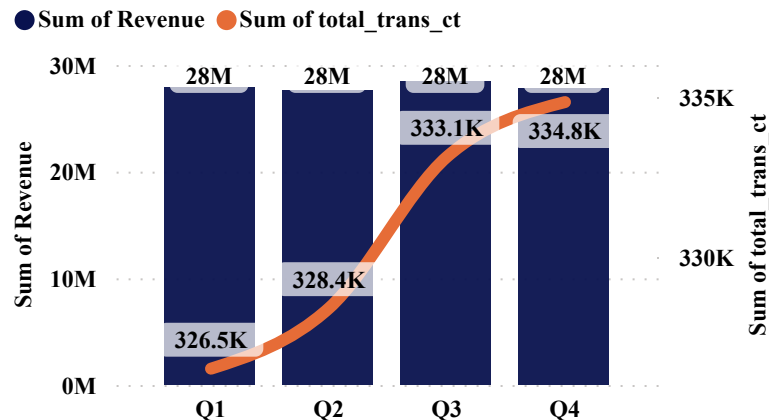
(Blank)

Med

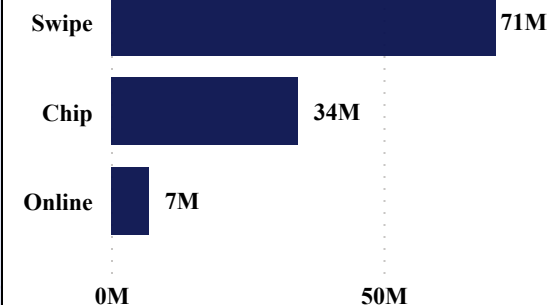
Low

High

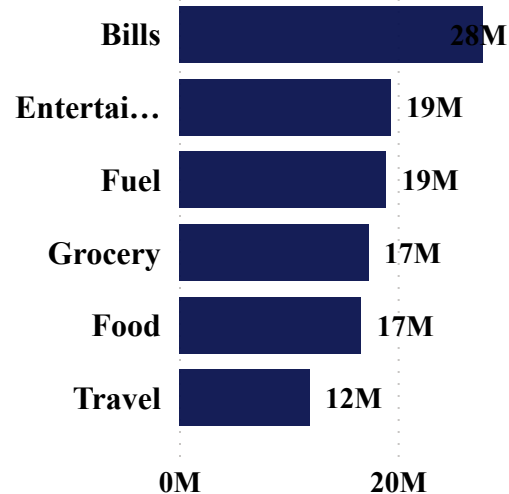
QTR Revenue And Total Transaction Count



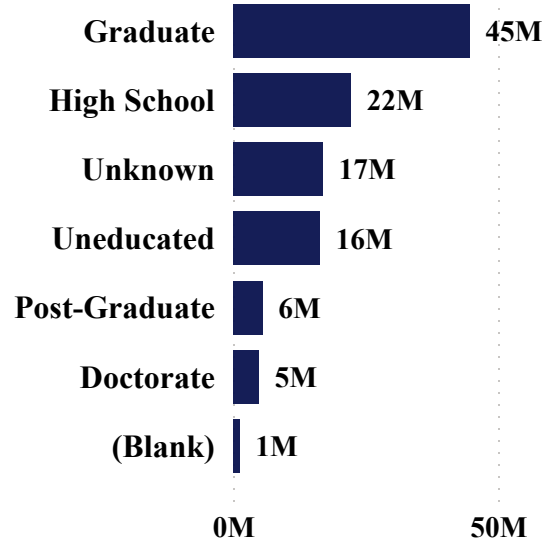
Revenue by Use Chip



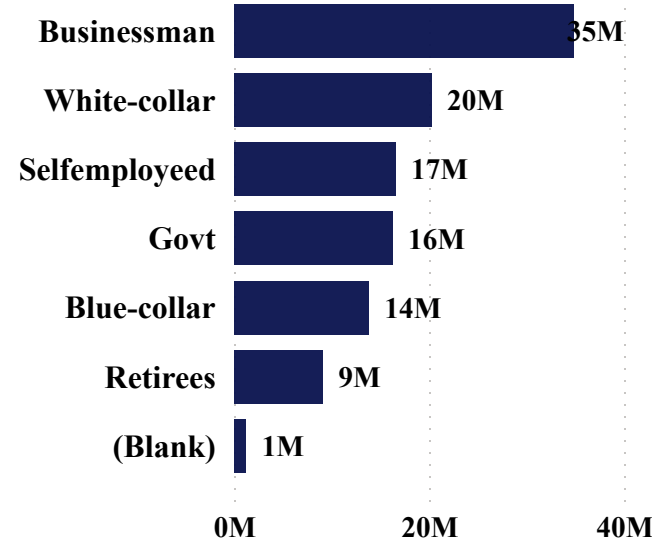
Revenue by Expenditure Type



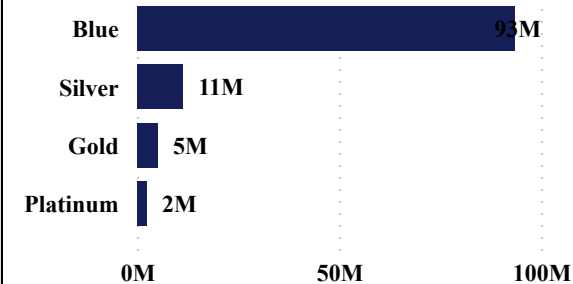
Revenue by Education



Revenue by Customer Job



Revenue by Card Category



CREDIT CARD CUSTOMER REPORT

Revenue

112M

Income

576M

Interest

16M

CSS

3.19

Q4

Q3

Q2

Q1

Week_Start_Date

All

Silver

Gold

Blue

Platinum

(Blank)

Med

Low

High

M

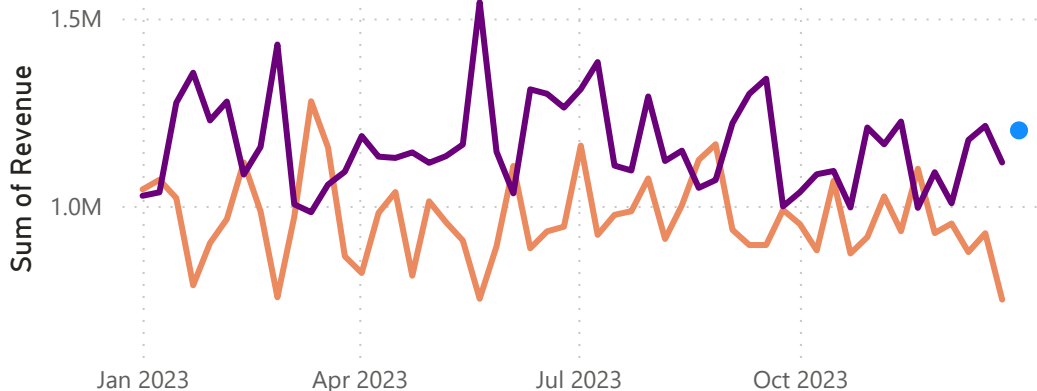
F

60M

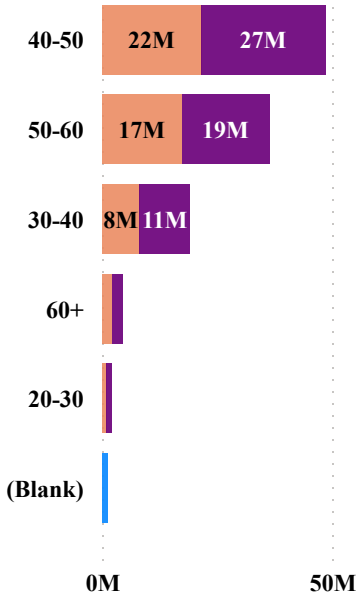
50M

Revenue by Week

gender (Blank) F M

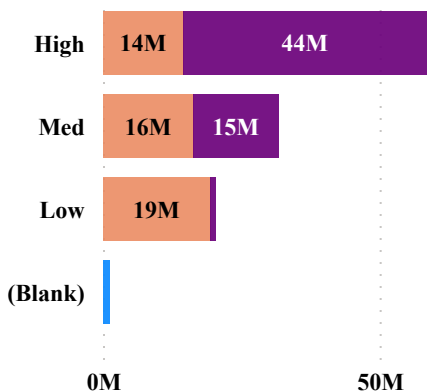


Age Group

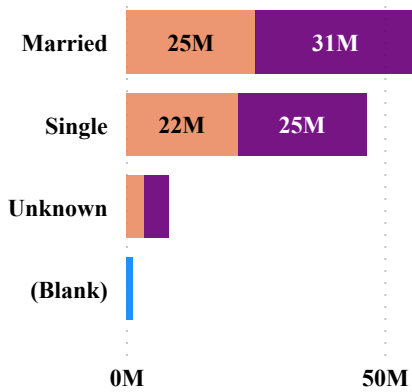


customer_job	Sum of Revenue	Sum of income	Sum of interest_earne
	1201601		1,39,097.5
Blue-collar	13808557	72262158	19,05,601.1
Businessman	34775665	186959919	50,78,780.6
Govt	16223403	88773989	23,20,032.7
Retirees	9070368	48675030	12,60,718.4
Selfemployed	16523516	75313288	22,39,483.6
White-collar	20229312	103930055	28,82,147.8
Total	111832421	575914439	1,58,25,862.0

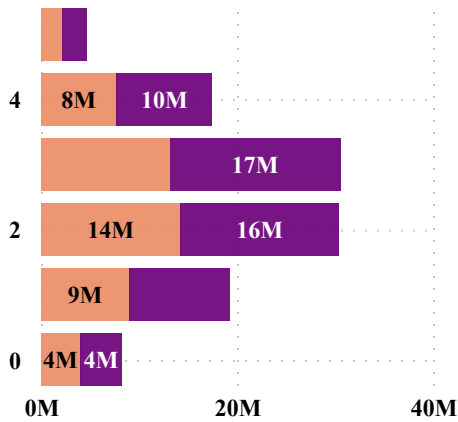
Salary Group



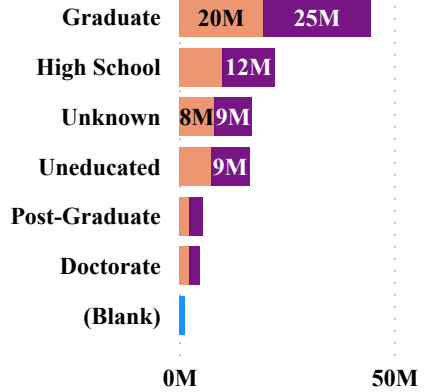
Marital Status



Dependent Count



Education Level



Top 5 States

