

Story 1

Milk Kpi	Grocery Kpi	Fresh Kpi	Grocery and Detergents Paper for ..	Grocery and Detergents Paper for ..	% of Total Milk and Region. Colour shows..	Frozen and Delicassen f..
----------	-------------	-----------	-------------------------------------	-------------------------------------	--	---------------------------

Milk
2,550,357

Story 1

Milk Kpi	Grocery Kpi	Fresh Kpi	Grocery and Detergents Paper for ..	Grocery and Detergents Paper for ..	% of Total Milk and Region. Colour shows..	Frozen and Delicassen f..
----------	-------------	-----------	-------------------------------------	-------------------------------------	--	---------------------------

Grocery
3,498,562

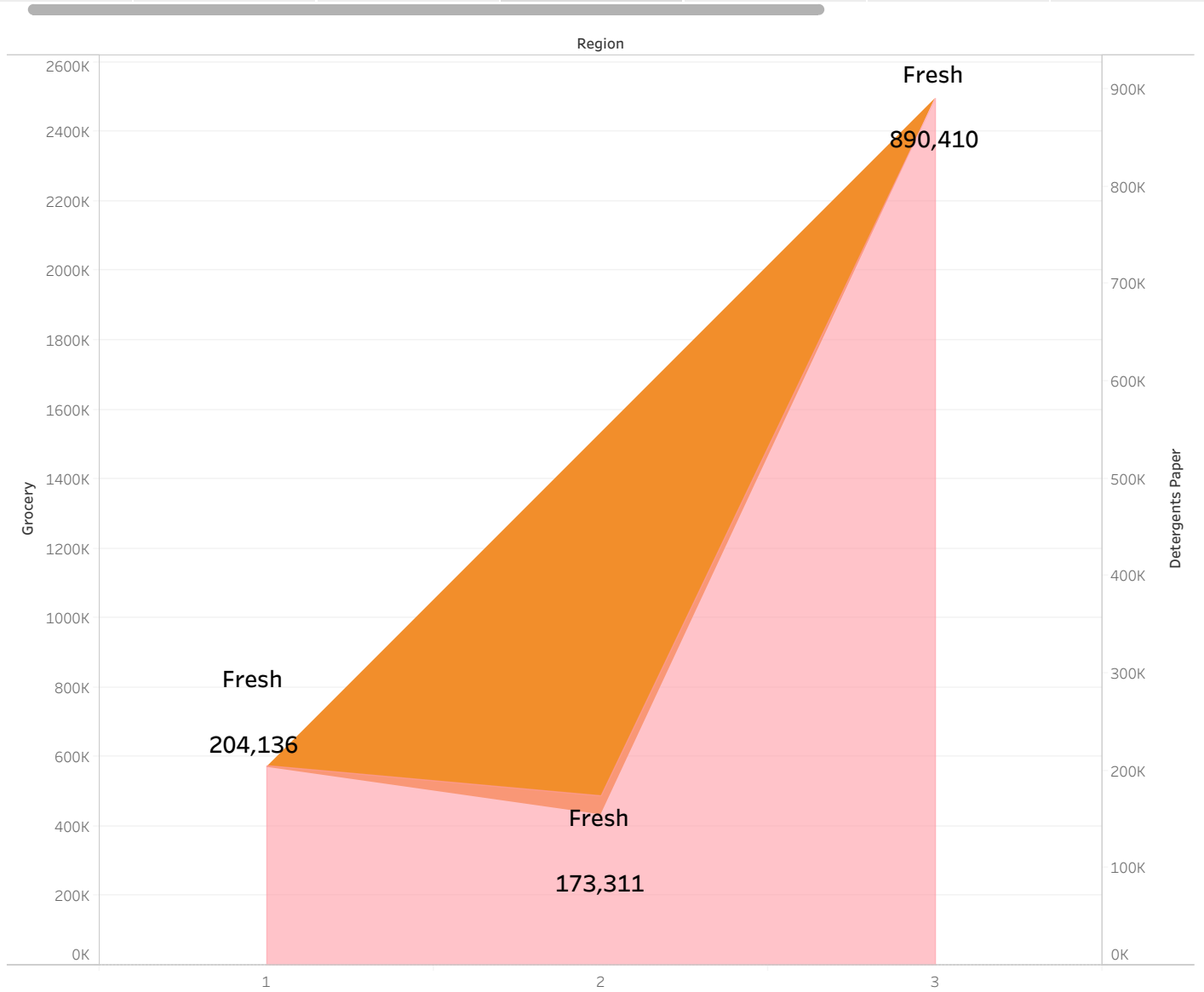
Story 1

Milk Kpi	Grocery Kpi	Fresh Kpi	Grocery and Detergents Paper for ..	Grocery and Detergents Paper for ..	% of Total Milk and Region. Colour shows..	Frozen and Delicassen f..
----------	-------------	-----------	-------------------------------------	-------------------------------------	--	---------------------------

Fresh
5,280,131

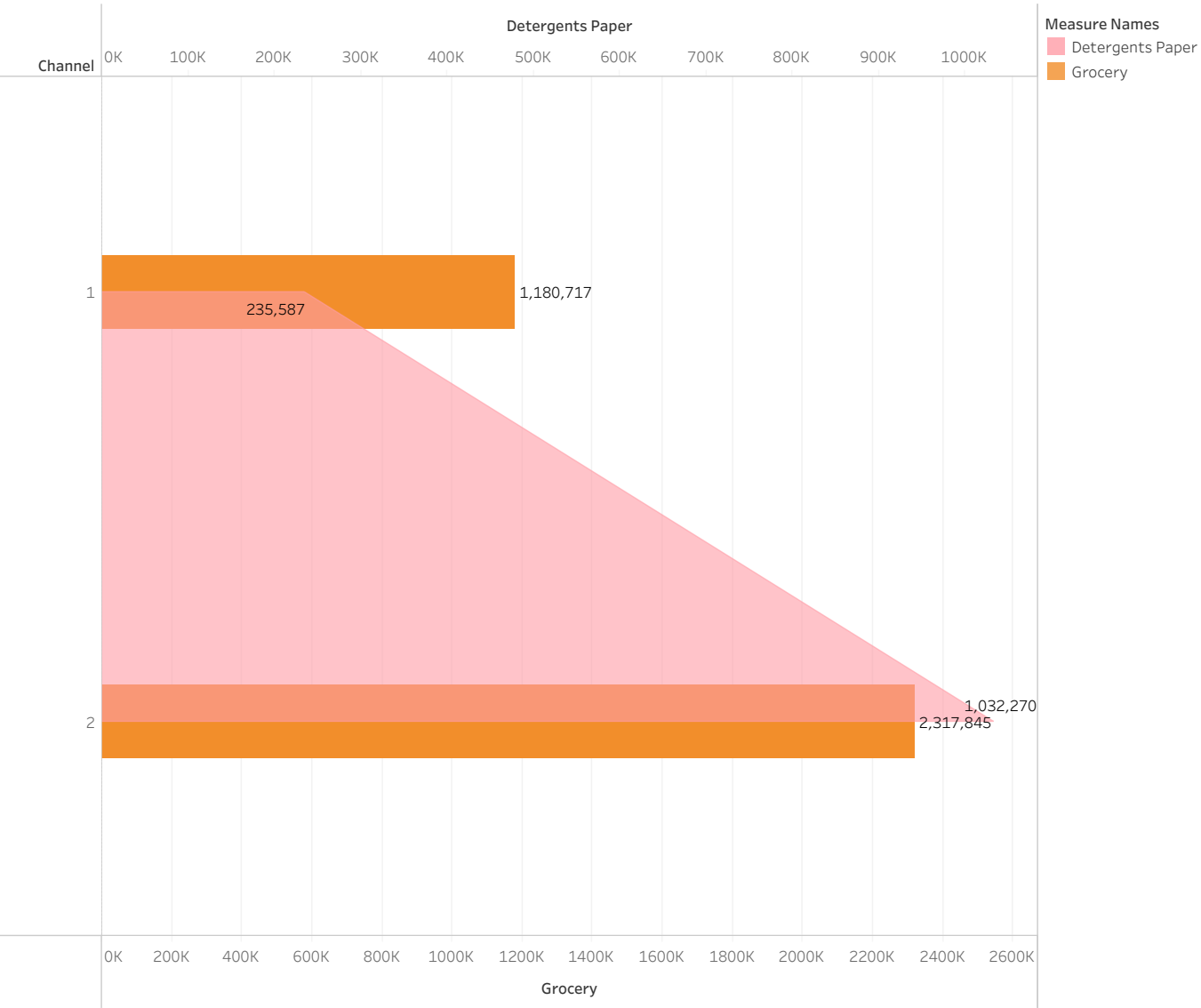
Story 1

Milk Kpi	Grocery Kpi	Fresh Kpi	Grocery and Detergents Paper for ..	Grocery and Detergents Paper for ..	% of Total Milk and Region. Colour shows..	Frozen and Delicassen for each..
----------	-------------	-----------	-------------------------------------	-------------------------------------	--	----------------------------------



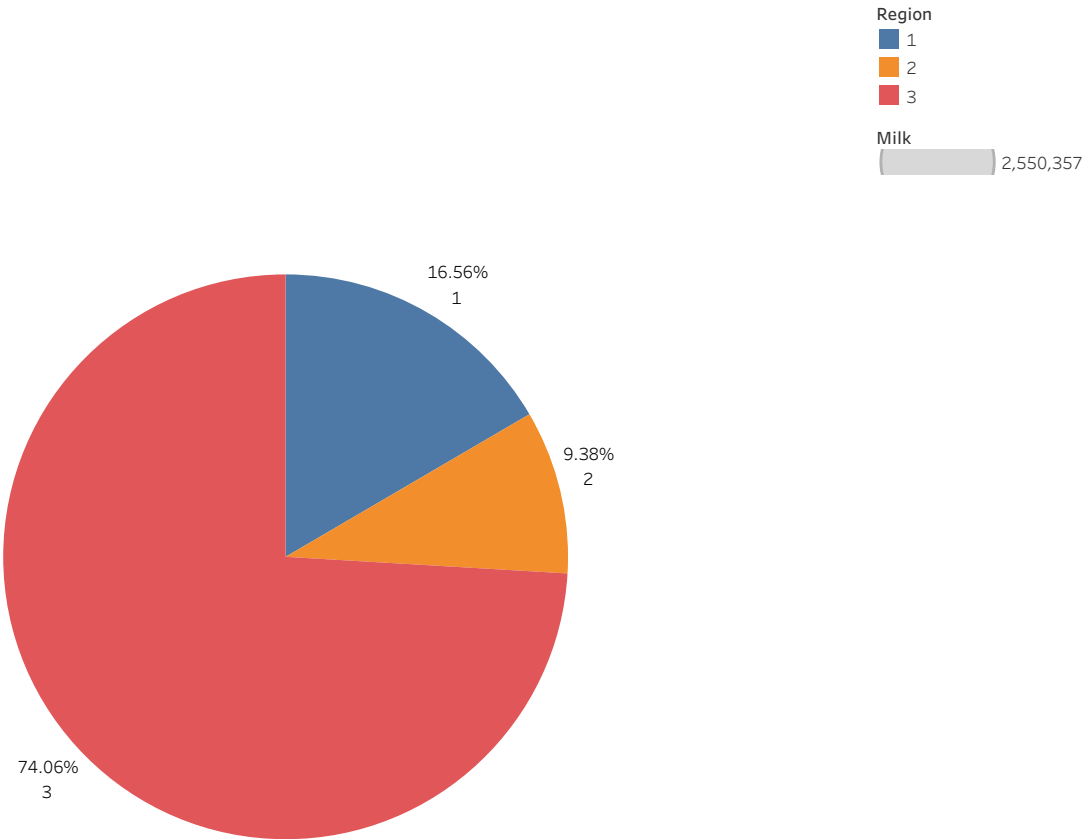
Story 1

Grocery Kpi	Fresh Kpi	Grocery and Detergents Paper for ..	Grocery and Detergents Paper for ..	% of Total Milk and Region. Colour shows..	Frozen and Delicassen for each Channel. Col..	Sum of Delicassen and sum of Delicas..
-------------	-----------	-------------------------------------	-------------------------------------	--	---	--



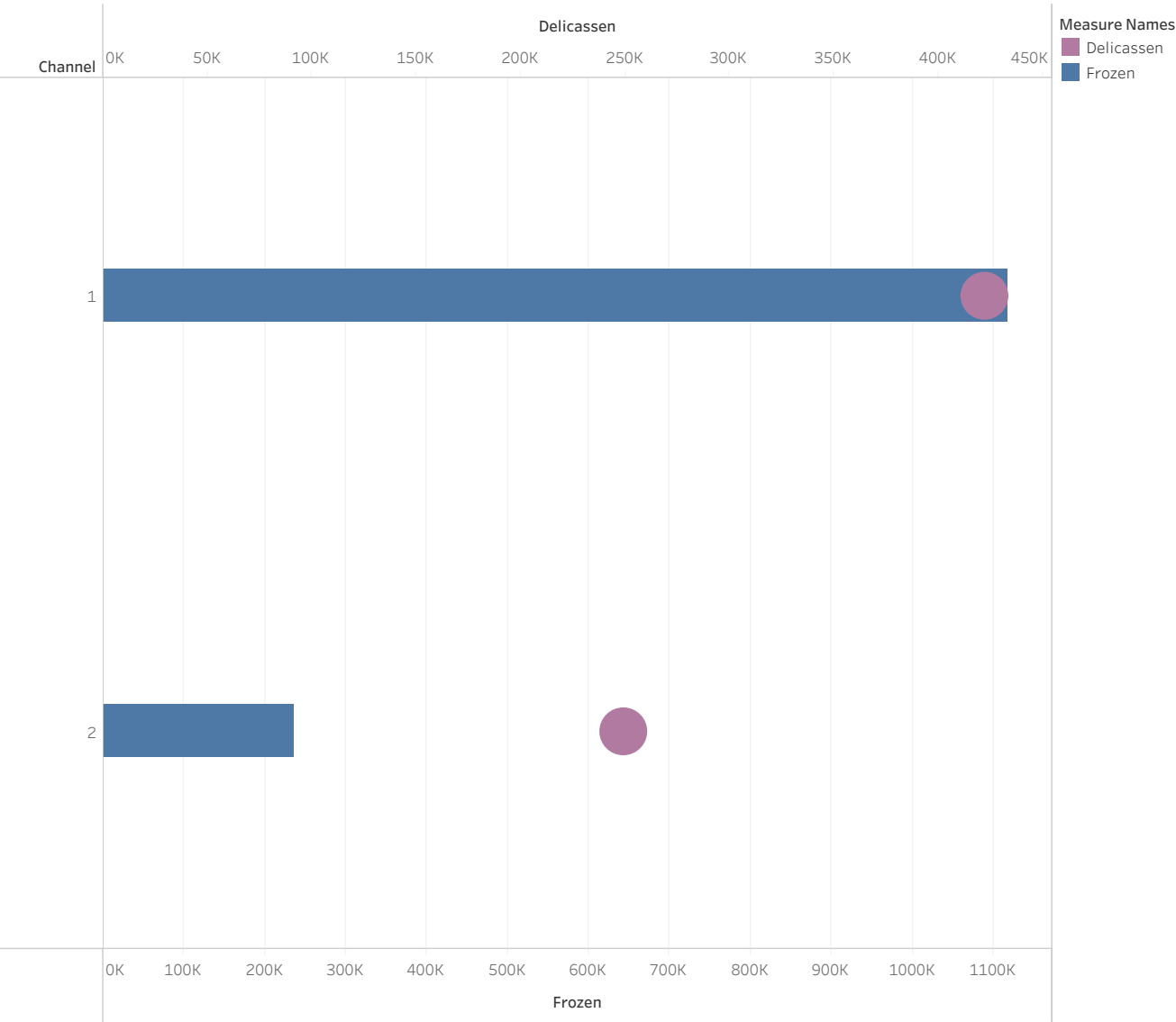
Story 1

Fresh Kpi	Grocery and Detergents Paper for ..	Grocery and Detergents Paper for ..	% of Total Milk and Region. Colour shows..	Frozen and Delicassen for each Channel. Col..	Sum of Delicassen and sum of Delicassen for ..	Detergents Paper, Zero and Delicasse..
-----------	-------------------------------------	-------------------------------------	--	---	--	--



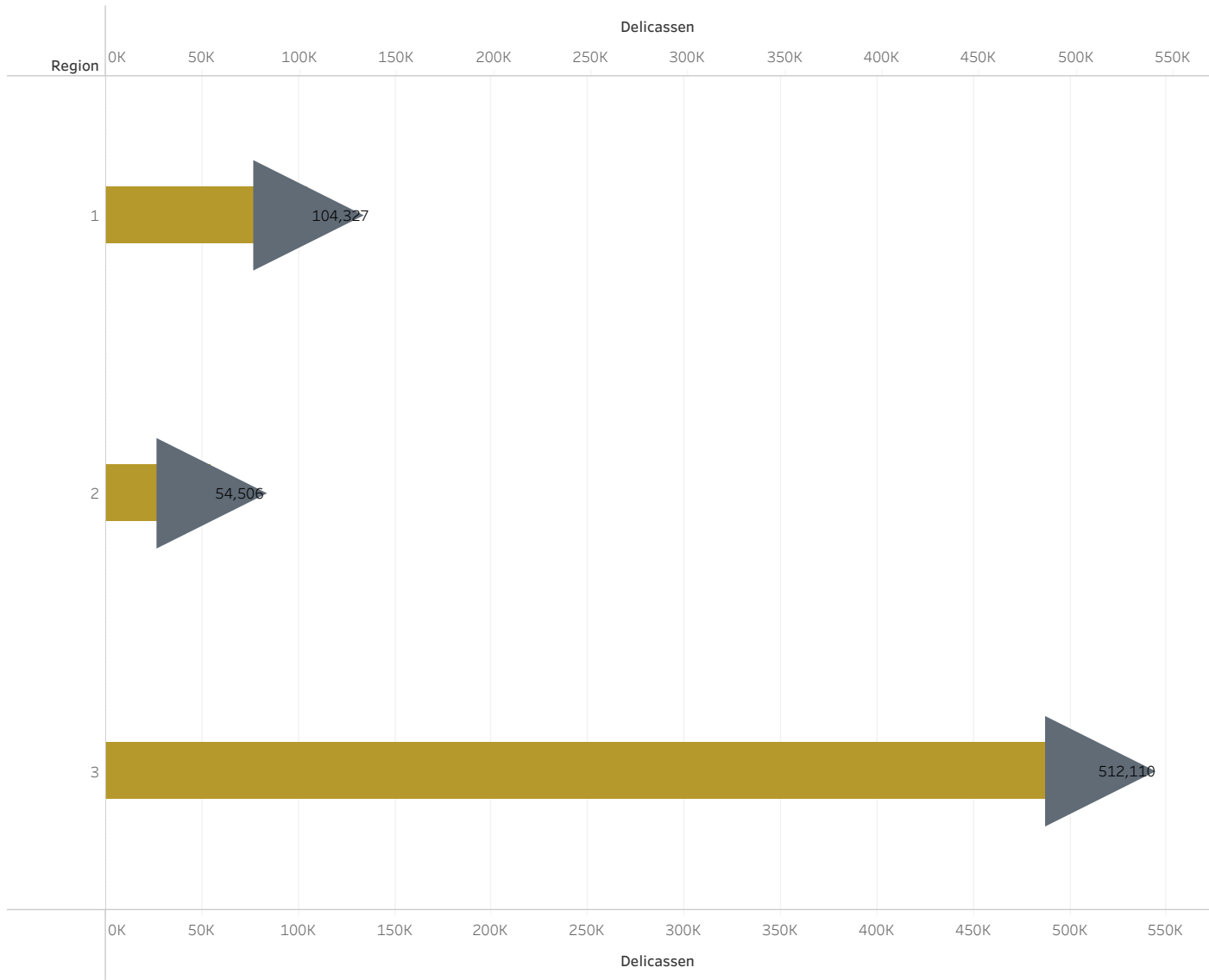
Story 1

Grocery and Detergents Pap..	Grocery and Detergents Paper for ..	% of Total Milk and Region. Colour shows..	Frozen and Delicassen for each Channel. Col..	Sum of Delicassen and sum of Delicassen for ..	Detergents Paper, Zero and Delicassen f..	Wholesaler Customer Analysis ..
------------------------------	-------------------------------------	--	---	--	---	---------------------------------



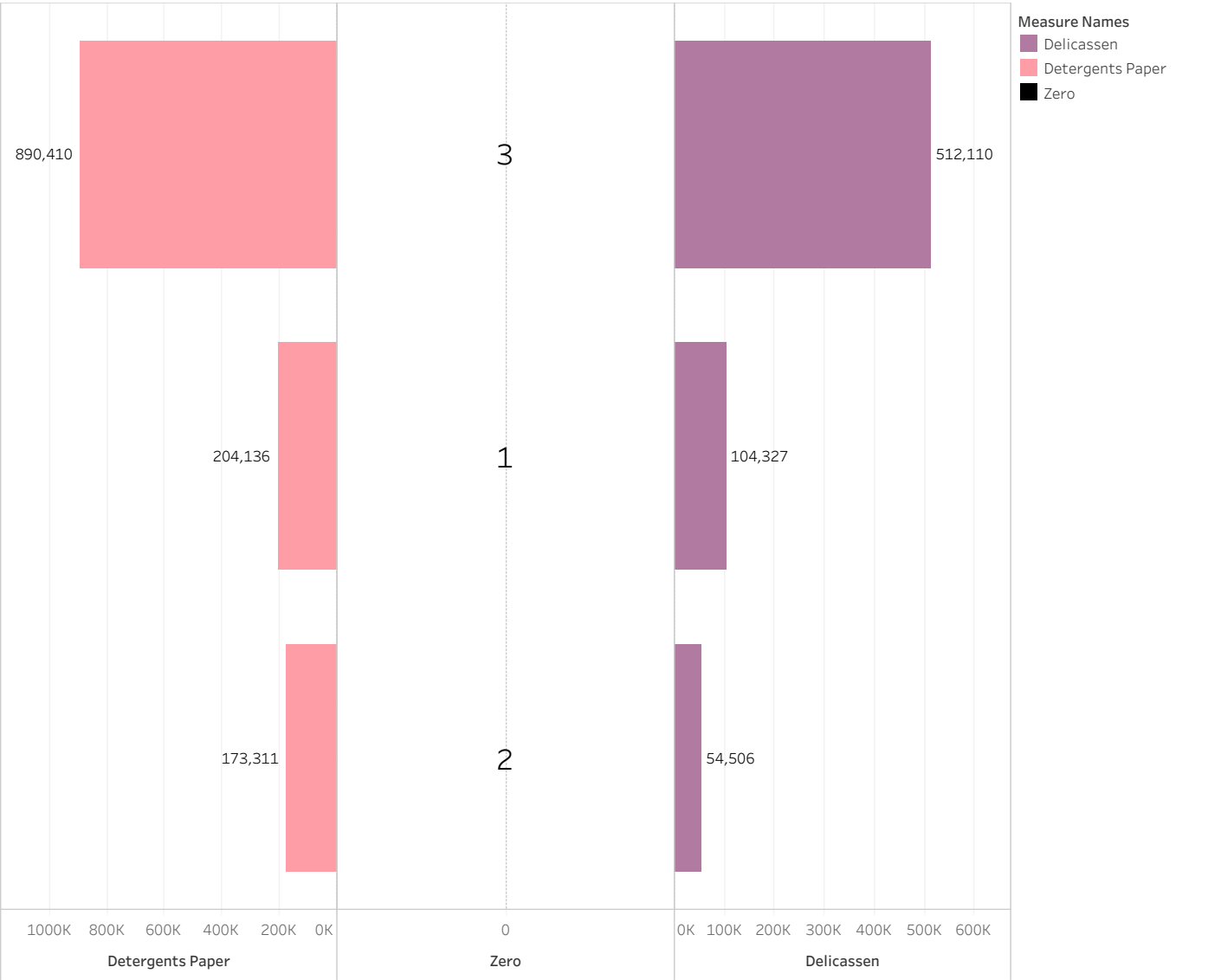
Story 1

Grocery and Detergents ..	Grocery and Detergents Paper for ..	% of Total Milk and Region. Colour shows..	Frozen and Delicassen for each Channel. Col..	Sum of Delicassen and sum of Delicassen for ..	Detergents Paper, Zero and Delicassen f..	Wholesaler Customer Analysis Dashbord
---------------------------	-------------------------------------	--	---	--	---	---------------------------------------



Story 1

Grocery and Detergents ..	Grocery and Detergents Paper for ..	% of Total Milk and Region. Colour shows..	Frozen and Delicassen for each Channel. Col..	Sum of Delicassen and sum of Delicassen for ..	Detergents Paper, Zero and Delicassen f..	Wholesaler Customer Analysis Dashbord
---------------------------	-------------------------------------	--	---	--	---	---------------------------------------



Story 1

Grocery and Detergents ..	Grocery and Detergents Paper for ..	% of Total Milk and Region. Colour shows..	Frozen and Delicassen for each Channel. Col..	Sum of Delicassen and sum of Delicassen for ..	Detergents Paper, Zero and Delicassen f..	Wholesaler Customer Analysis Dashbord
---------------------------	-------------------------------------	--	---	--	---	---------------------------------------

sheet 1



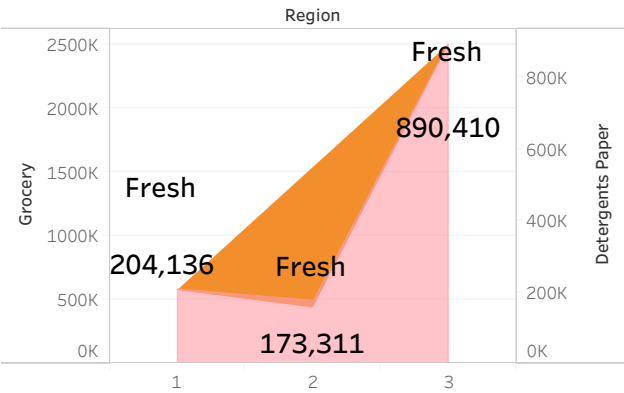
Sheet 2



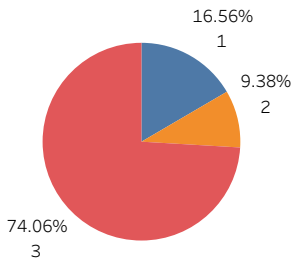
Sheet 3



Sheet 4



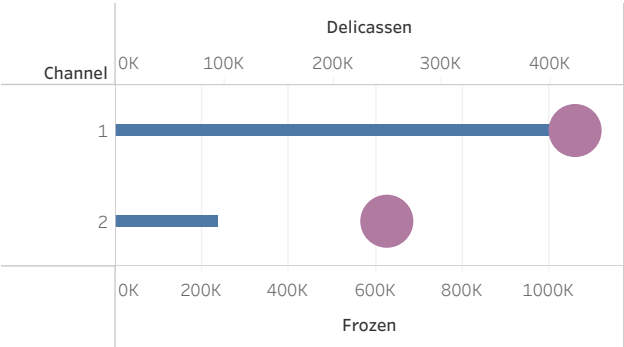
Sheet 6



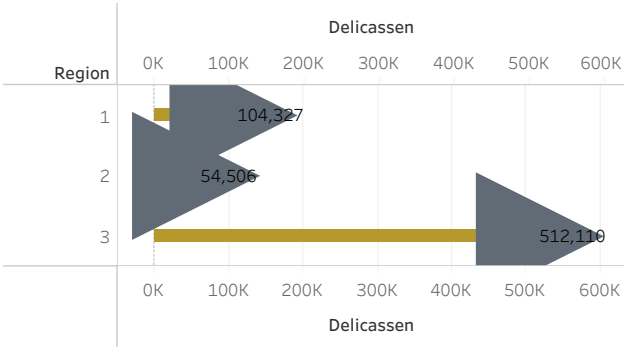
Sheet 5



Sheet 7



Sheet 8



Sheet 9

