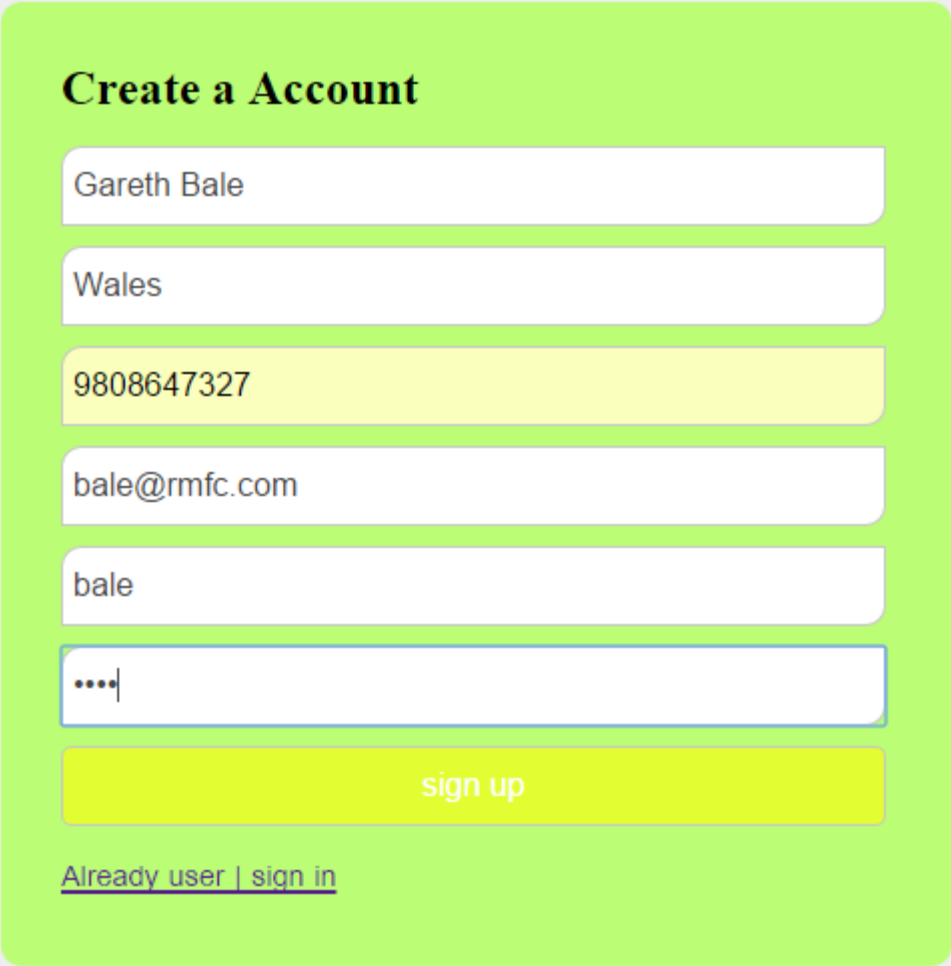


## USER GUIDE

-Create account to login in the system.



The image shows a 'Create a Account' form with a light green background. It contains several input fields for user registration: a name field with 'Gareth Bale', a country field with 'Wales', a phone number field with '9808647327', an email field with 'bale@rmfc.com', a username field with 'bale', and a password field with masked characters '....'. Below these fields is a yellow 'sign up' button. At the bottom, there is a link that says 'Already user | sign in'.

**Create a Account**

Gareth Bale

Wales

9808647327

bale@rmfc.com

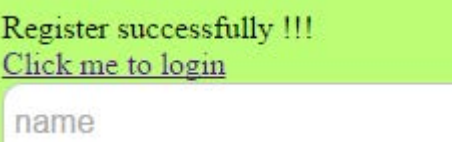
bale

....

sign up

[Already user | sign in](#)

-Successfully message after creating account.



The image shows a green rectangular box containing a success message. The text reads 'Register successfully !!!' followed by a link 'Click me to login'. Below this, there is a text input field with the placeholder text 'name'.

Register successfully !!!

[Click me to login](#)

name

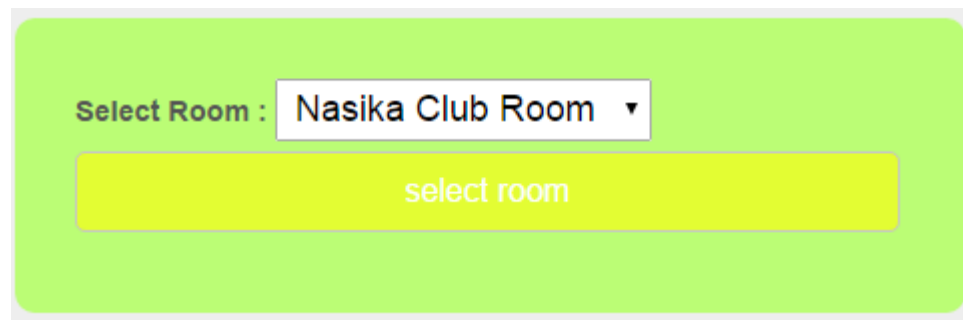
-After creating account login to system



**Sign in to nasika hotel**

[Create account](#)

-After login user need to select the room which they like.



**Select Room :**

-Now select the date and number of room.

## *Check Availability*

### **Book a Room**

**Start Date :**

2015/11/02 

**End Date :**

2015/11/03 

**No. of rooms :**

1 

**Book room**

[cancel reservation](#)

-Then a message is display to the user.

## **THANK YOU FOR YOUR RESERVATION**

### **Reservation Schedule**

Check in time	Check out time	Room Type	No. of rooms
2015/11/02	2015/11/03	Nasika Club Room	1

-User can also give feedback to hotel. For this user need to click on contact us on menu bar.

### LEAVE A REPLY

- For more information visit the site. Thank you