

test

Employee ID	Year of H..	Year of T..	Length of..	
00-10001272	2018	Null	7	Abc
00-10006914	2022	Null	3	Abc
00-10008169	2022	Null	3	Abc
00-10012470	2019	Null	6	Abc
00-10017850	2016	Null	9	Abc
00-10033114	2017	Null	8	Abc
00-10047461	2016	Null	9	Abc
00-10076576	2020	Null	5	Abc
00-10076959	2017	Null	8	Abc
00-10080009	2023	Null	2	Abc
00-10113173	2022	Null	3	Abc
00-10113880	2017	Null	8	Abc
00-10122731	2016	Null	9	Abc
00-10137666	2021	Null	4	Abc
00-10146265	2017	Null	8	Abc
00-10147197	2023	Null	2	Abc
00-10159801	2017	Null	8	Abc
00-10171954	2015	Null	10	Abc
00-10183025	2023	Null	2	Abc
00-10195370	2018	Null	7	Abc
00-10202363	2022	Null	3	Abc
00-10209961	2021	2021	0	Abc
00-10213612	2021	Null	4	Abc
00-10225283	2018	Null	7	Abc
00-10256489	2024	Null	1	Abc
00-10261534	2024	Null	1	Abc
00-10270663	2017	Null	8	Abc
00-10274812	2021	Null	4	Abc
00-10279945	2016	Null	9	Abc
00-10289289	2024	2024	0	Abc
00-10299883	2022	Null	3	Abc
00-10302186	2018	Null	7	Abc

The view is broken down by Employee ID, Hiredate Year, Termdate Year and sum of Length of Hire. The data is filtered on Age Groups, Status, Location and Gender. The Age Groups filter keeps 25-34, 35-44, 45-54, 55+ and >25. The Status filter keeps Hired and Terminated. The Location filter keeps Branch and HQ. The Gender filter keeps Female and Male. The view is filtered on Hiredate Year, which keeps 10 of 10 members.

test

Employee ID	Year of H..	Year of T..	Length of..	
00-10308646	2017	Null	8	Abc
00-10329821	2022	Null	3	Abc
00-10331931	2017	2018	1	Abc
00-10332878	2024	Null	1	Abc
00-10333912	2018	Null	7	Abc
00-10338423	2023	Null	2	Abc
00-10339260	2019	Null	6	Abc
00-10355692	2015	Null	10	Abc
00-10358749	2023	Null	2	Abc
00-10392185	2016	Null	9	Abc
00-10403216	2017	Null	8	Abc
00-10404729	2022	2022	0	Abc
00-10409797	2018	Null	7	Abc
00-10412827	2019	Null	6	Abc
00-10432769	2018	Null	7	Abc
00-10446705	2024	Null	1	Abc
00-10457051	2016	Null	9	Abc
00-10460418	2024	Null	1	Abc
00-10464811	2019	Null	6	Abc
00-10466177	2022	2022	0	Abc
00-10470877	2018	Null	7	Abc
00-10475894	2018	2019	1	Abc
00-10476674	2023	Null	2	Abc
00-10486734	2016	Null	9	Abc
00-10503430	2023	Null	2	Abc
00-10515548	2019	Null	6	Abc
00-10538139	2016	Null	9	Abc
00-10551617	2018	Null	7	Abc
00-10573904	2022	Null	3	Abc
00-10578224	2017	Null	8	Abc
00-10605250	2020	Null	5	Abc
00-10614102	2024	Null	1	Abc

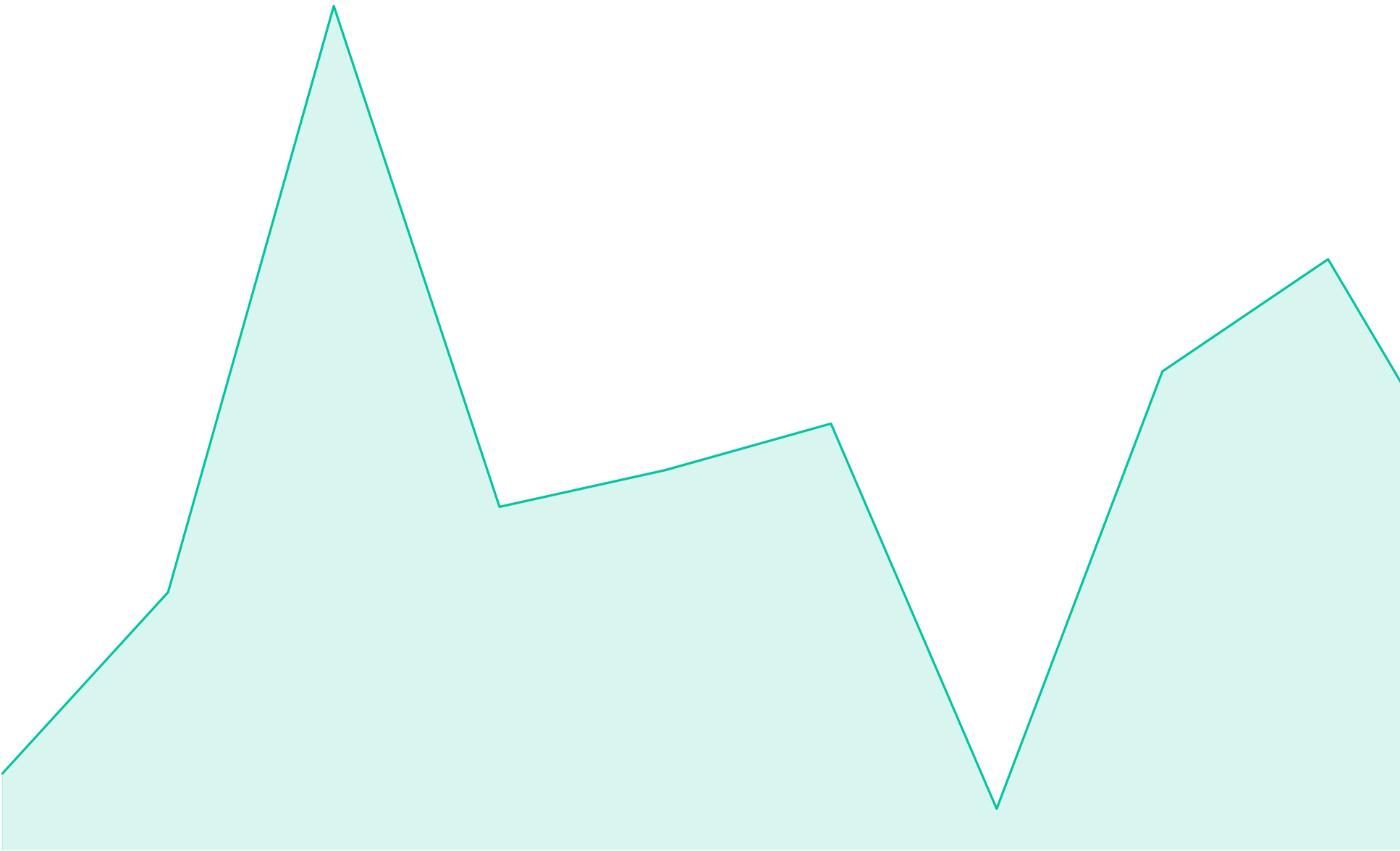
The view is broken down by Employee ID, Hiredate Year, Termdate Year and sum of Length of Hire. The data is filtered on Age Groups, Status, Location and Gender. The Age Groups filter keeps 25-34, 35-44, 45-54, 55+ and >25. The Status filter keeps Hired and Terminated. The Location filter keeps Branch and HQ. The Gender filter keeps Female and Male. The view is filtered on Hiredate Year, which keeps 10 of 10 members.

test

Employee ID	Year of H..	Year of T..	Length of..	
00-99788677	2019	2019	0	Abc
00-99826000	2016	2021	5	Abc
00-99833906	2017	Null	8	Abc
00-99839973	2017	Null	8	Abc
00-99843797	2019	Null	6	Abc
00-99845623	2024	Null	1	Abc
00-99856875	2016	Null	9	Abc
00-99861199	2018	Null	7	Abc
00-99889840	2020	Null	5	Abc
00-99896917	2022	Null	3	Abc
00-99900450	2016	Null	9	Abc
00-99903903	2023	Null	2	Abc
00-99928690	2019	Null	6	Abc
00-99929175	2021	2022	1	Abc
00-99936608	2023	Null	2	Abc
00-99936616	2019	Null	6	Abc
00-99943797	2016	2023	7	Abc
00-99960756	2019	Null	6	Abc
00-99962943	2024	Null	1	Abc
00-99965548	2022	Null	3	Abc
00-99981221	2019	Null	6	Abc
00-99996378	2016	Null	9	Abc

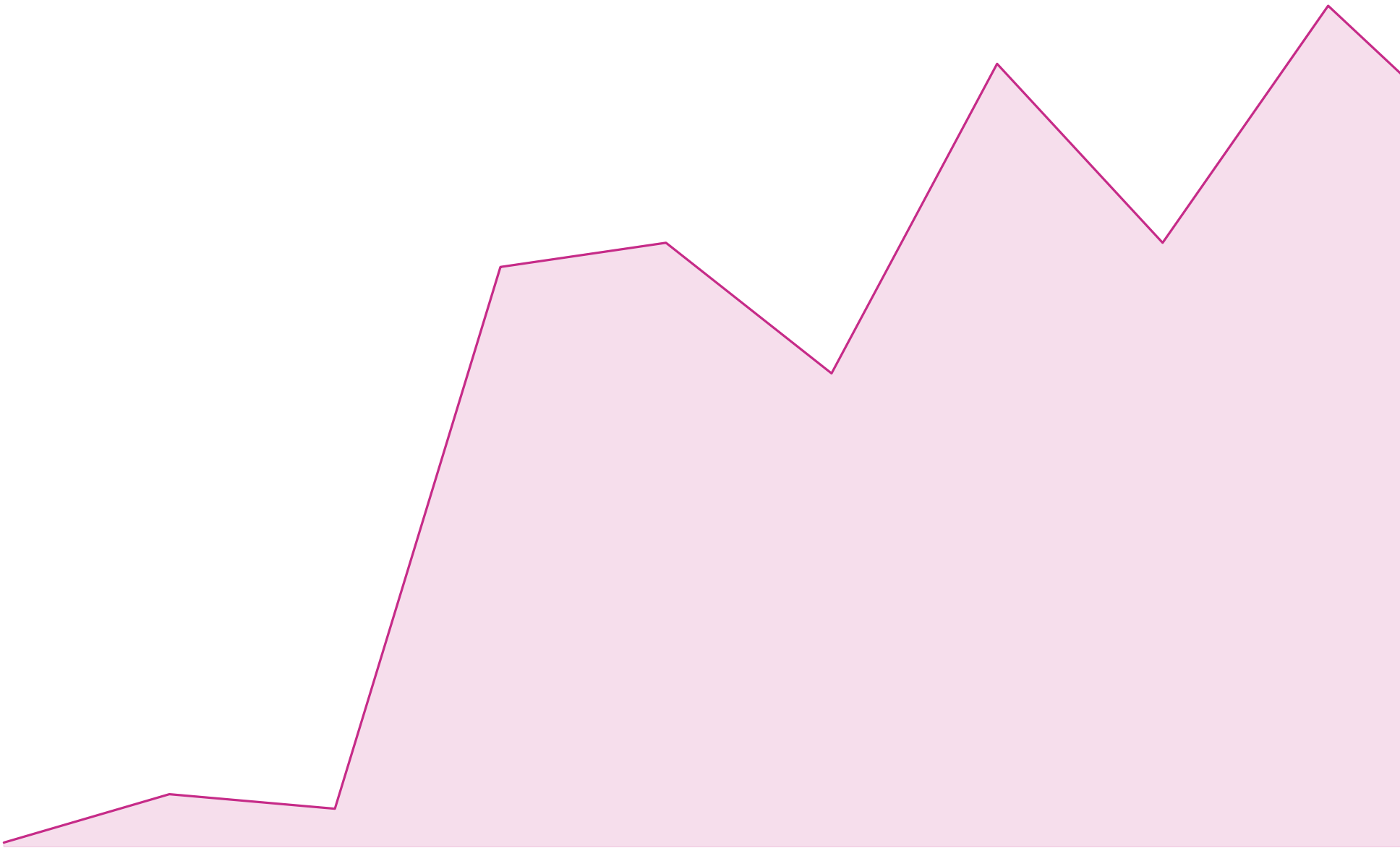
The view is broken down by Employee ID, Hiredate Year, Termdate Year and sum of Length of Hire. The data is filtered on Age Groups, Status, Location and Gender. The Age Groups filter keeps 25-34, 35-44, 45-54, 55+ and >25. The Status filter keeps Hired and Terminated. The Location filter keeps Branch and HQ. The Gender filter keeps Female and Male. The view is filtered on Hiredate Year, which keeps 10 of 10 members.

Hired By Year



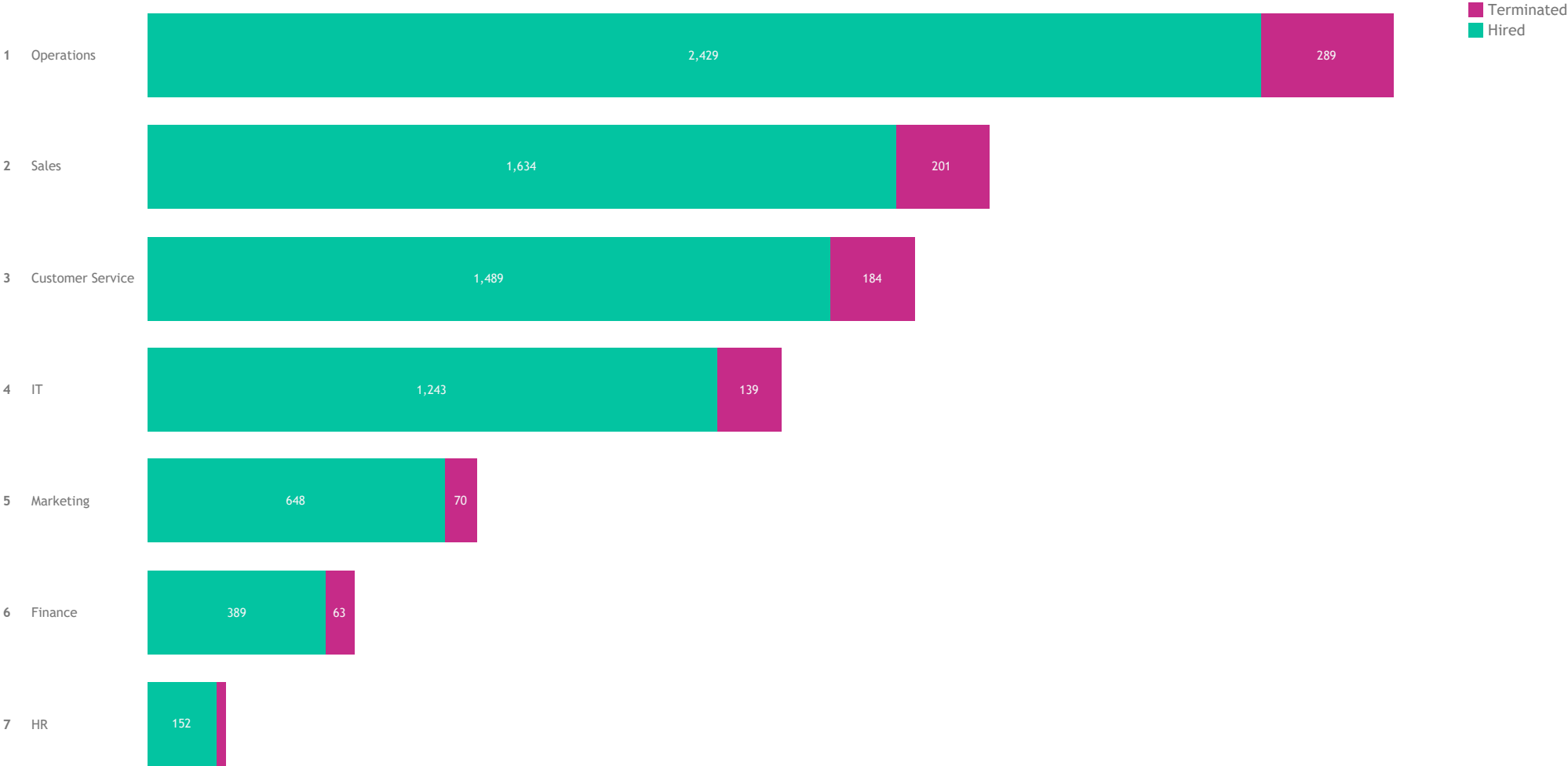
The trends of Total Hired and Total Hired for Hiredate Year. The data is filtered on Status, Location, Gender and Action (Status,Department). The Status filter keeps Hired and Terminated. The Location filter keeps Branch and HQ. The Gender filter keeps Female and Male. The Action (Status,Department) filter keeps 14 members. The view is filtered on Hiredate Year, which keeps 10 of 10 members.

Terminated By Year



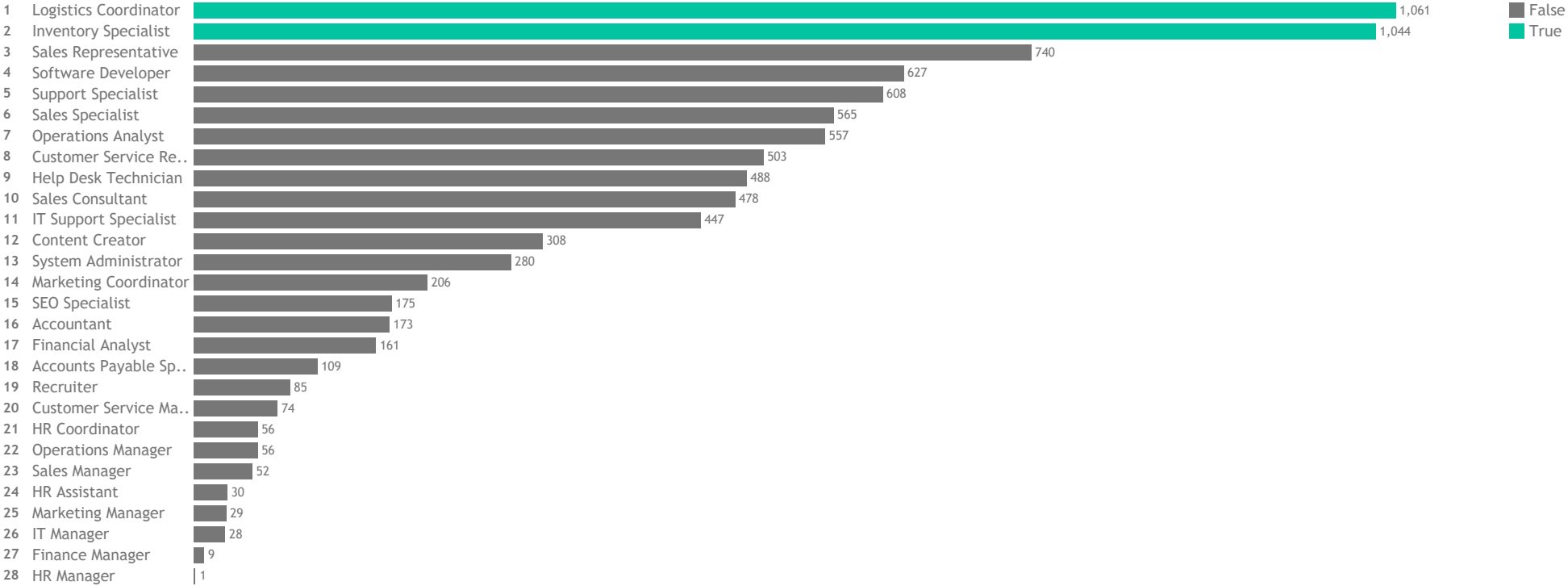
The trends of Total Terminated and Total Terminated for Termdate Year. The data is filtered on Status, Location, Gender, Hiredate Year and Action (Status,Department). The Status filter keeps Hired and Terminated. The Location filter keeps Branch and HQ. The Gender filter keeps Female and Male. The Hiredate Year filter keeps 10 of 10 members. The Action (Status,Department) filter keeps 14 members.

Departments




Total Hired for each INDEX() broken down by Department. Color shows details about Status. The marks are labeled by Total Hired. The data is filtered on Location, Gender and Hiredate Year. The Location filter keeps Branch and HQ. The Gender filter keeps Female and Male. The Hiredate Year filter keeps 10 of 10 members. The view is filtered on Status, which keeps Hired and Terminated.

Job Titles



Total Hired for each INDEX() broken down by Job Title. Color shows details about Rank Top 2. The marks are labeled by Total Hired. The data is filtered on Tooltip (Status,Department), Status, Location, Gender and Hiredate Year. The Tooltip (Status,Department) filter keeps 14 members. The Status filter keeps Hired and Terminated. The Location filter keeps Branch and HQ. The Gender filter keeps Female and Male. The Hiredate Year filter keeps 10 of 10 members.

States



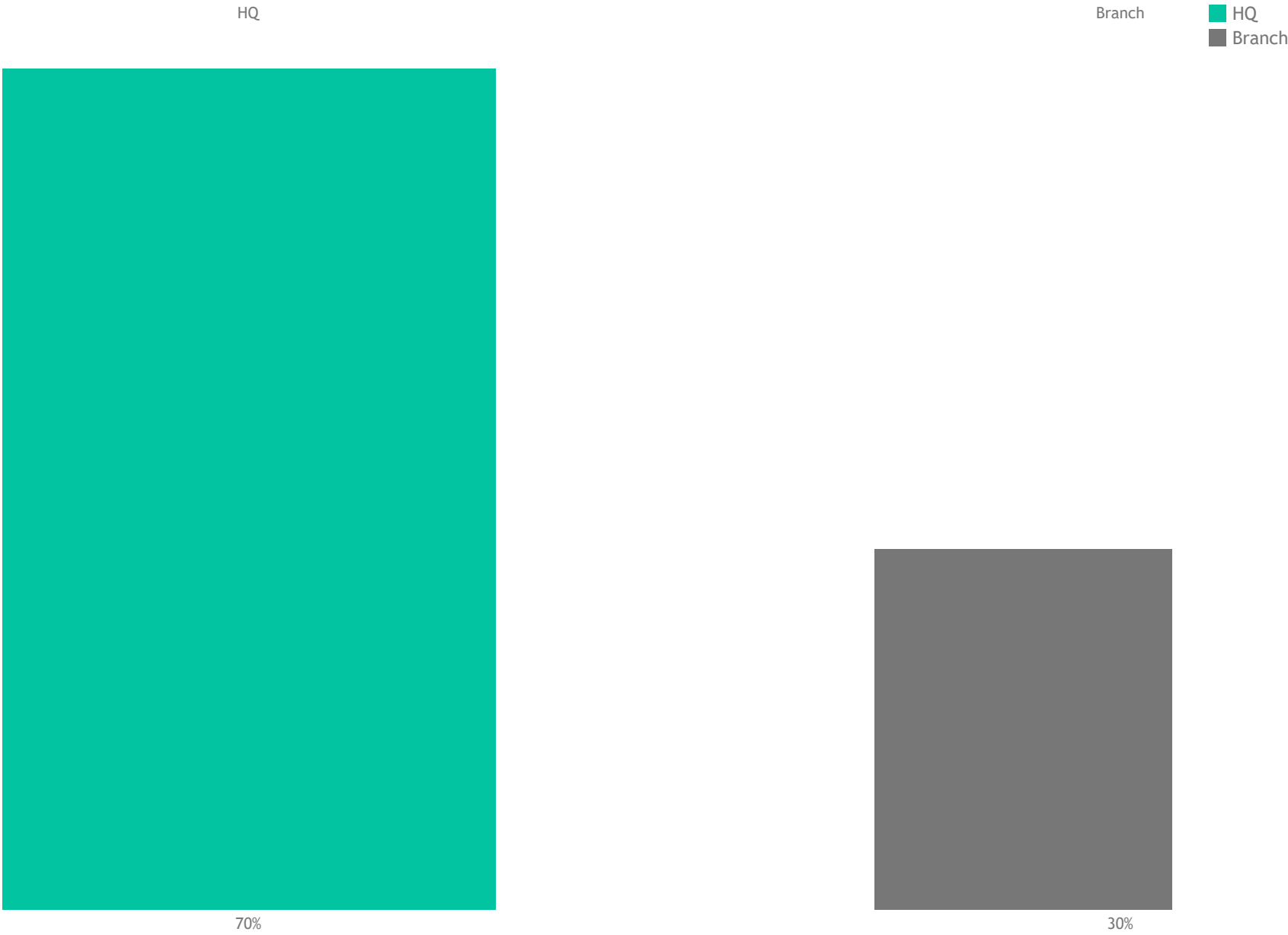
Total Hired for each INDEX() broken down by State. Color shows details about Rank Top 2. The marks are labeled by Total Hired. The data is filtered on Tooltip (Status,Department), Tooltip (Location), Status, Location, Gender and Hiredate Year. The Tooltip (Status,Department) filter keeps 14 members. The Tooltip (Location) filter keeps 2 members. The Status filter keeps Hired and Terminated. The Location filter keeps Branch and HQ. The Gender filter keeps Female and Male. The Hiredate Year filter keeps 10 of 10 members.

Cities



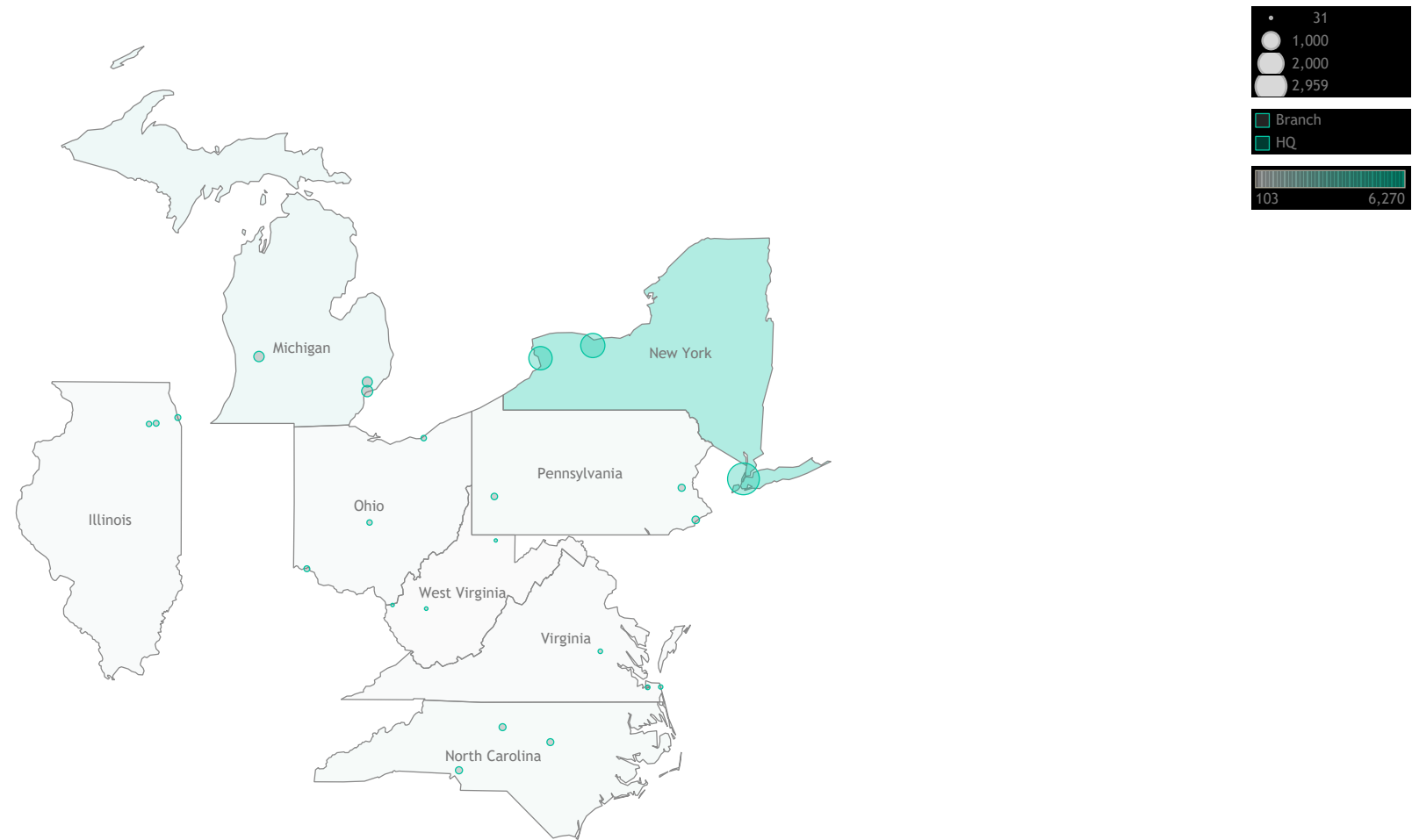
Total Hired for each INDEX() broken down by City. Color shows details about Rank Top 1. The marks are labeled by Total Hired. The data is filtered on Tooltip (Status,Department), Tooltip (Location), Tooltip (State), Status, Location, Gender and Hiredate Year. The Tooltip (Status,Department) filter keeps 14 members. The Tooltip (Location) filter keeps 2 members. The Tooltip (State) filter keeps 1 member. The Status filter keeps Hired and Terminated. The Location filter keeps Branch and HQ. The Gender filter keeps Female and Male. The Hiredate Year filter keeps 10 of 10 members.

Location



Total Hired for each % Total Hired broken down by Location. Color shows details about Location. The data is filtered on Status, Gender, Hiredate Year and Action (Status,Department). The Status filter keeps Hired and Terminated. The Gender filter keeps Female and Male. The Hiredate Year filter keeps 10 of 10 members. The Action (Status,Department) filter keeps 14 members. The view is filtered on Location, which keeps Branch and HQ.

Map States

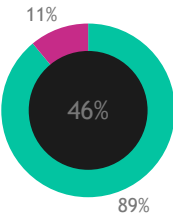


Map based on Longitude (generated) and Latitude (generated). For marks layer State: Color shows Total Hired. The marks are labeled by State. Details are shown for State. For marks layer City: Color shows details about Location. Size shows Total Hired. Details are shown for City and State. The data is filtered on Status, Gender, Hiredate Year and Action (Status,Department). The Status filter keeps Hired and Terminated. The Gender filter keeps Female and Male. The Hiredate Year filter keeps 10 of 10 members. The Action (Status,Department) filter keeps 14 members. The view is filtered on Location, which keeps Branch and HQ.

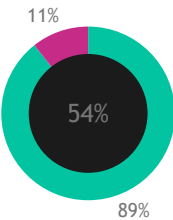
Gender

Status
Hired
Terminated

Female




Male



AVG(0) and AVG(0) for each Gender. For pane AVG(0): Color shows details about Status. The marks are labeled by % Total Hired. For pane AVG(0) (2): The marks are labeled by % Total Hired. The data is filtered on Location, Hiredate Year and Action (Status,Department). The Location filter keeps Branch and HQ. The Hiredate Year filter keeps 10 of 10 members. The Action (Status,Department) filter keeps 14 members. The view is filtered on Status and Gender. The Status filter keeps Hired and Terminated. The Gender filter keeps Female and Male.


Age vs Education



Highlight Max (color) and Total Hired (size) broken down by Education Level vs. Age Groups. The data is filtered on Status, Location, Gender, Hiredate Year and Action (Status,Department). The Status filter keeps Hired and Terminated. The Location filter keeps Branch and HQ. The Gender filter keeps Female and Male. The Hiredate Year filter keeps 10 of 10 members. The Action (Status,Department) filter keeps 14 members.


Age Groups

False
True



Total Hired for each Age Groups. Color shows details about Highlight Max. The data is filtered on Status, Location, Gender, Hiredate Year and Action (Status,Department). The Status filter keeps Hired and Terminated. The Location filter keeps Branch and HQ. The Gender filter keeps Female and Male. The Hiredate Year filter keeps 10 of 10 members. The Action (Status,Department) filter keeps 14 members.

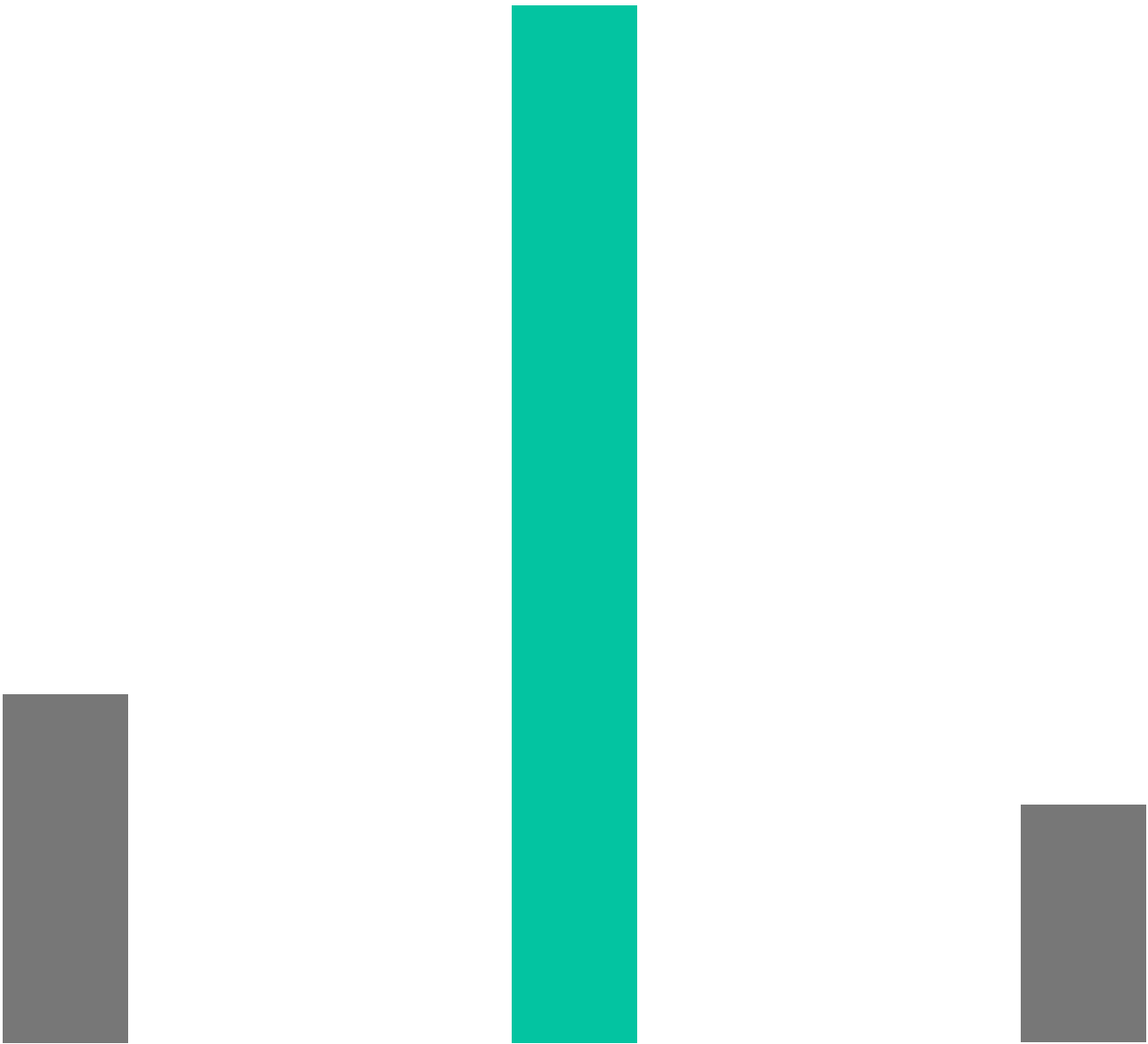
Age



Total Hired for each Age. Color shows details about Rank Top 2. The marks are labeled by Total Hired. The data is filtered on Tooltip (Status,Department), Tooltip (Location), Tooltip (Age Groups), Status, Location, Gender and Hiredate Year. The Tooltip (Status,Department) filter keeps 14 members. The Tooltip (Location) filter keeps 2 members. The Tooltip (Age Groups) filter keeps 5 members. The Status filter keeps Hired and Terminated. The Location filter keeps Branch and HQ. The Gender filter keeps Female and Male. The Hiredate Year filter keeps 10 of 10 members.


Education Levels

False
True



Total Hired for each Education Level. Color shows details about Highlight Max. The data is filtered on Status, Location, Gender, Hiredate Year and Action (Status,Department). The Status filter keeps Hired and Terminated. The Location filter keeps Branch and HQ. The Gender filter keeps Female and Male. The Hiredate Year filter keeps 10 of 10 members. The Action (Status,Department) filter keeps 14 members.

Education vs Performance



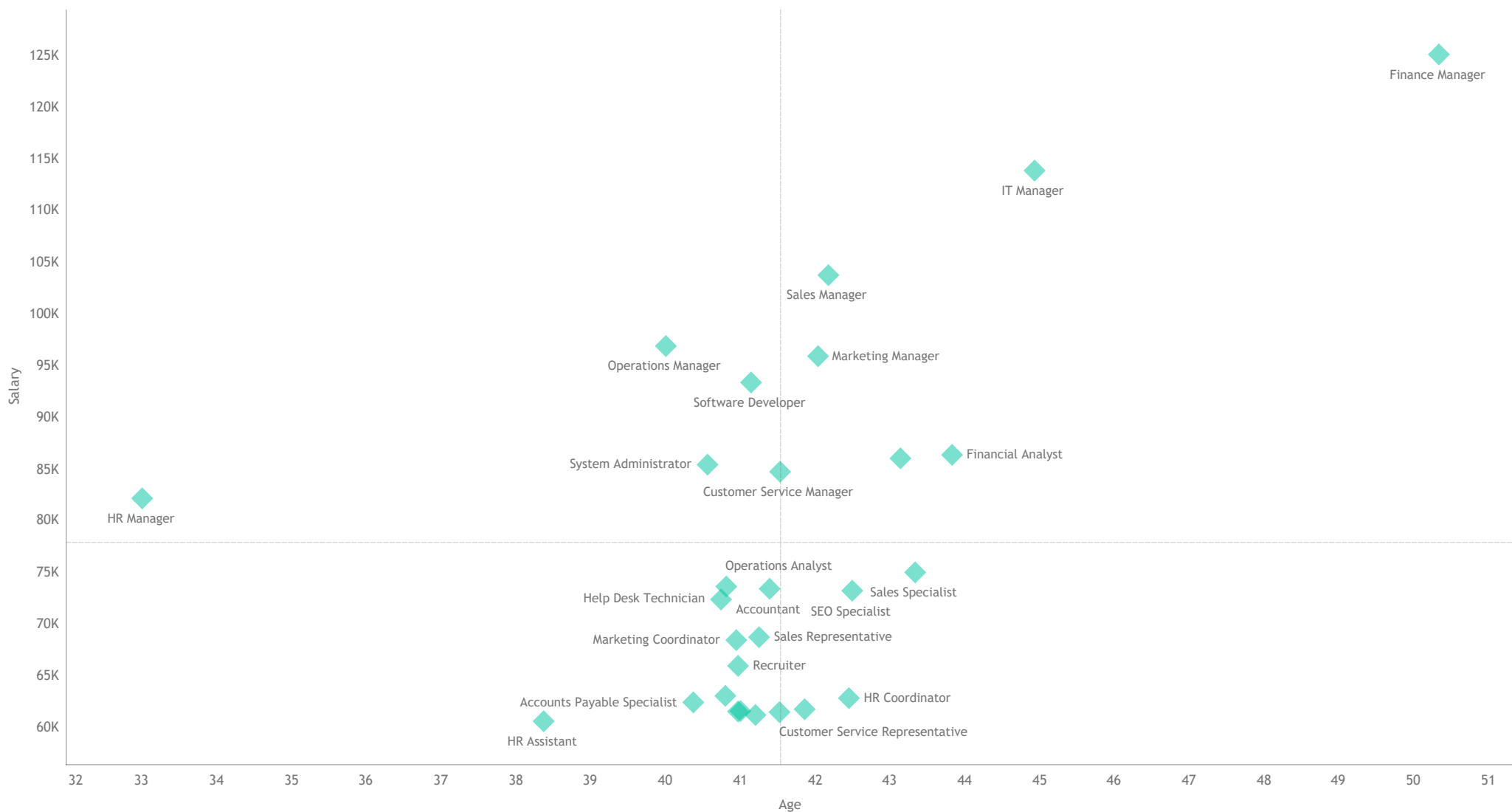
% Total Hired broken down by Education Level vs. Performance Rating. Color shows details about % Highlight Max. Size shows % Total Hired. The marks are labeled by % Total Hired. The data is filtered on Status, Location, Gender, Hiredate Year and Action (Status,Department). The Status filter keeps Hired and Terminated. The Location filter keeps Branch and HQ. The Gender filter keeps Female and Male. The Hiredate Year filter keeps 10 of 10 members. The Action (Status,Department) filter keeps 14 members.

Gender vs Education Level

































































The trends of average of Salary and average of Salary for Education Level. For pane Average of Salary (2): Color shows details about Gender. Shape shows details about Gender. The marks are labeled by average of Salary. The data is filtered on Status, Location, Hiredate Year and Action (Status,Department). The Status filter keeps Hired and Terminated. The Location filter keeps Branch and HQ. The Hiredate Year filter keeps 10 of 10 members. The Action (Status,Department) filter keeps 14 members. The view is filtered on Gender, which keeps Female and Male.

Age vs Salary















































































Average of Age vs. average of Salary. The marks are labeled by Job Title. Details are shown for Job Title. The data is filtered on Status, Location, Gender, Hiredate Year and Action (Status,Department). The Status filter keeps Hired and Terminated. The Location filter keeps Branch and HQ. The Gender filter keeps Female and Male. The Hiredate Year filter keeps 10 of 10 members. The Action (Status,Department) filter keeps 14 members.

Detailed

00-10001272	 Samuel Burgess 50 Bachelor	Help Desk Technician Customer Service	 Huntington West Virginia	\$66,787	 Hired 30-10-2018 -	<div>7 years</div>	 Female  Male
00-10008169	 Barbara Blair 66 Bachelor	Operations Analyst Operations	 Warren Michigan	\$88,579	 Hired 23-11-2022 -	<div>3 years</div>	 Female  Male
00-10012470	 Amy Davidson 36 Bachelor	Accountant Finance	 Grand Rapids Michigan	\$62,543	 Hired 15-10-2019 -	<div>6 years</div>	 Branch  HQ
00-10017850	 Ricky Serrano 25 Bachelor	Sales Specialist Sales	 New York City New York	\$92,123	 Hired 07-10-2016 -	<div>9 years</div>	 Hired  Terminated
00-10033114	 Kathryn Scott 24 Bachelor	Logistics Coordinator Operations	 New York City New York	\$64,807	 Hired 12-09-2017 -	<div>8 years</div>	
00-10047461	 Steven Armstrong 33 Bachelor	Accountant Finance	 Naperville Illinois	\$70,778	 Hired 08-08-2016 -	<div>9 years</div>	
00-10076576	 Erica Kelly 26 Bachelor	Inventory Specialist Operations	 Buffalo New York	\$63,824	 Hired 03-01-2020 -	<div>5 years</div>	
00-10076959	 Mark Stewart 62 Bachelor	Marketing Coordinator Marketing	 Buffalo New York	\$76,850	 Hired 31-03-2017 -	<div>8 years</div>	
00-10080009	 Gabrielle Crane 48 Bachelor	Sales Representative Sales	 Buffalo New York	\$59,328	 Hired 09-01-2023 -	<div>2 year</div>	
00-10137666	 Ralph Sanford 48 Bachelor	Marketing Coordinator Marketing	 Buffalo New York	\$75,028	 Hired 18-04-2021 -	<div>4 years</div>	
00-10146265	 Melanie Rodriguez 43 Bachelor	Accountant Finance	 New York City New York	\$68,161	 Hired 29-06-2017 -	<div>8 years</div>	
00-10147197	 Henry Mccarthy 41 Bachelor	Operations Analyst Operations	 Buffalo New York	\$56,478	 Hired 10-03-2023 -	<div>2 year</div>	
00-10171954	 Kathryn Williams 46 Bachelor	Accounts Payable Specialist Finance	 New York City New York	\$55,510	 Hired 01-09-2015 -	<div>10 years</div>	
00-10183025	 Danny Cole 44 Bachelor	Logistics Coordinator Operations	 Rochester New York	\$65,693	 Hired 21-05-2023 -	<div>2 year</div>	
00-10202363	 Michelle Lang 29 Bachelor	Sales Representative Sales	 New York City New York	\$52,278	 Hired 21-04-2022 -	<div>3 years</div>	
00-10209961	 Daniel Graham 36 Bachelor	Sales Representative Sales	 New York City New York	\$64,892	 Terminated 05-06-2021 - 02-12-2021	<div>0 years</div>	
00-10213612	 Gabriel Harris 49 Bachelor	Operations Analyst Operations	 New York City New York	\$60,624	 Hired 08-10-2021 -	<div>4 years</div>	
00-10256489	 Sue Howe 44 Bachelor	Sales Representative Sales	 Buffalo New York	\$68,287	 Hired 06-05-2024 -	<div>1 years</div>	

AVG(-1.0), AVG(-1.0), AVG(-1.0), AVG(-1.0), AVG(-1.0) and sum of Length of Hire for each Employee ID. Details are shown for Age Groups, Hiredate Year and Termdate Year. For pane AVG(-1.0) (1): Color shows details about Gender. Shape shows details about Gender. The marks are labeled by Full Name, sum of Age and Education Level. For pane AVG(-1.0) (2): The marks are labeled by Job Title and Department. For pane AVG(-1.0) (3): Color shows details about Location. The marks are labeled by State and City. For pane AVG(-1.0) (4): The marks are labeled by sum of Salary. For pane AVG(-1.0) (5): Color shows details about Status. The marks are labeled by Status, Hiredate and Termdate. For pane Sum of Length of Hire: Color shows details about Status. The marks are labeled by sum of Length of Hire. The view is filtered on Status, Location, Gender, Hiredate Year, Employee ID, Full Name, Age Groups, Education Level, Job Title, Department, State, City, sum of Salary, Hiredate, Termdate Year and sum of Length of Hire. The Status filter keeps Hired and Terminated. The Location filter keeps Branch and HQ. The Gender filter keeps Female and Male. The Hiredate Year filter keeps 10 of 10 members. The Employee ID filter keeps 8,950 of 8,950 members. The Full Name filter keeps 8,402 of 8,402 members. The Age Groups filter keeps 25-34, 35-44, 45-54, 55+ and >25. The Education Level filter keeps Bachelor. The Job Title filter keeps 28 of 28 members. The Department filter keeps 7 of 7 members. The State filter keeps 8 of 8 members. The City filter keeps 24 of 24 members. The sum of Salary filter includes everything. The Hiredate filter keeps 3,192 of 3,192 members. The Termdate Year filter keeps 11 of 11 members. The sum of Length of Hire filter includes everything.

Detailed

00-10261534	 Kevin Potter 48 Bachelor	Logistics Coordinator Operations	 Cincinnati Ohio	\$62,856	 Hired 24-06-2024 -	 1 years	 Female  Male
00-10270663	 William Wilson 41 Bachelor	Sales Representative Sales	 New York City New York	\$57,572	 Hired 11-08-2017 -	 8 years	
00-10274812	 Heather Madden 53 Bachelor	Inventory Specialist Operations	 Rochester New York	\$67,571	 Hired 15-10-2021 -	 4 years	 Branch  HQ
00-10289289	 Robert Shields 47 Bachelor	Help Desk Technician Customer Service	 New York City New York	\$61,403	 Terminated 22-01-2024 - 20-07-2024	 0 years	
00-10299883	 Shawn Sanchez 55 Bachelor	Marketing Coordinator Marketing	 Rochester New York	\$69,918	 Hired 05-05-2022 -	 3 years	 Hired  Terminated
00-10329821	 Mercedes Patterson 26 Bachelor	Inventory Specialist Operations	 New York City New York	\$57,722	 Hired 30-04-2022 -	 3 years	
00-10332878	 William Potter 25 Bachelor	Logistics Coordinator Operations	 Norfolk Virginia	\$55,750	 Hired 20-10-2024 -	 1 years	
00-10333912	 Angela Perry 54 Bachelor	Logistics Coordinator Operations	 Naperville Illinois	\$62,346	 Hired 03-12-2018 -	 7 years	
00-10339260	 Diana Jones 52 Bachelor	SEO Specialist Marketing	 Rochester New York	\$61,326	 Hired 16-12-2019 -	 6 years	
00-10404729	 John Grimes 44 Bachelor	Help Desk Technician Customer Service	 Virginia Beach Virginia	\$58,407	 Terminated 04-03-2022 - 31-08-2022	 0 years	
00-10432769	 Robin Gutierrez 33 Bachelor	Customer Service Representative Customer Service	 Buffalo New York	\$60,621	 Hired 15-11-2018 -	 7 years	
00-10446705	 Michelle Johnson 23 Bachelor	Support Specialist Customer Service	 Buffalo New York	\$54,933	 Hired 03-06-2024 -	 1 years	
00-10457051	 Christopher Pitts 61 Bachelor	Sales Representative Sales	 Buffalo New York	\$61,979	 Hired 11-01-2016 -	 9 years	
00-10460418	 Barbara Stevens 38 Bachelor	Marketing Coordinator Marketing	 Grand Rapids Michigan	\$64,471	 Hired 05-10-2024 -	 1 years	
00-10464811	 Martha Williams 40 Bachelor	Sales Representative Sales	 Buffalo New York	\$63,604	 Hired 18-06-2019 -	 6 years	
00-10466177	 Joseph Diaz 34 Bachelor	Accountant Finance	 Warren Michigan	\$53,179	 Terminated 06-06-2022 - 03-12-2022	 0 years	
00-10475894	 Joseph Anderson 43 Bachelor	Software Developer IT	 New York City New York	\$89,897	 Terminated 08-09-2018 - 16-07-2019	 1 years	
00-10476674	 Jeffrey Roach 27 Bachelor	Marketing Coordinator Marketing	 Rochester New York	\$70,313	 Hired 16-05-2023 -	 2 year	

AVG(-1.0), AVG(-1.0), AVG(-1.0), AVG(-1.0), AVG(-1.0) and sum of Length of Hire for each Employee ID. Details are shown for Age Groups, Hiredate Year and Termdate Year. For pane AVG(-1.0) (1): Color shows details about Gender. Shape shows details about Gender. The marks are labeled by Full Name, sum of Age and Education Level. For pane AVG(-1.0) (2): The marks are labeled by Job Title and Department. For pane AVG(-1.0) (3): Color shows details about Location. The marks are labeled by State and City. For pane AVG(-1.0) (4): The marks are labeled by sum of Salary. For pane AVG(-1.0) (5): Color shows details about Status. The marks are labeled by Status, Hiredate and Termdate. For pane Sum of Length of Hire: Color shows details about Status. The marks are labeled by sum of Length of Hire. The view is filtered on Status, Location, Gender, Hiredate Year, Employee ID, Full Name, Age Groups, Education Level, Job Title, Department, State, City, sum of Salary, Hiredate, Termdate Year and sum of Length of Hire. The Status filter keeps Hired and Terminated. The Location filter keeps Branch and HQ. The Gender filter keeps Female and Male. The Hiredate Year filter keeps 10 of 10 members. The Employee ID filter keeps 8,950 of 8,950 members. The Full Name filter keeps 8,402 of 8,402 members. The Age Groups filter keeps 25-34, 35-44, 45-54, 55+ and >25. The Education Level filter keeps Bachelor. The Job Title filter keeps 28 of 28 members. The Department filter keeps 7 of 7 members. The State filter keeps 8 of 8 members. The City filter keeps 24 of 24 members. The sum of Salary filter includes everything. The Hiredate filter keeps 3,192 of 3,192 members. The Termdate Year filter keeps 11 of 11 members. The sum of Length of Hire filter includes everything.

Detailed

00-99776851	 Sandra Norton 27 Bachelor	Logistics Coordinator Operations	 Buffalo New York	\$69,028	 Hired 25-05-2022 -	 3 years	 Female  Male
00-99788677	 Monique Henderson 58 Bachelor	Help Desk Technician Customer Service	 New York City New York	\$90,880	 Terminated 24-03-2019 - 20-09-2019	 0 years	
00-99826000	 Patty Singleton 45 Bachelor	Logistics Coordinator Operations	 New York City New York	\$63,096	 Terminated 07-04-2016 - 19-07-2021	 5 years	 Branch  HQ
00-99833906	 Sheri Singh 40 Bachelor	Inventory Specialist Operations	 Buffalo New York	\$73,466	 Hired 23-09-2017 -	 8 years	
00-99839973	 Donna House 64 Bachelor	Software Developer IT	 Rochester New York	\$99,079	 Hired 11-10-2017 -	 8 years	 Hired  Terminated
00-99896917	 Howard Hill 36 Bachelor	Customer Service Representative Customer Service	 New York City New York	\$58,341	 Hired 08-08-2022 -	 3 years	
00-99903903	 Carrie Osborn 23 Bachelor	System Administrator IT	 Buffalo New York	\$89,633	 Hired 24-12-2023 -	 2 year	
00-99928690	 Patricia Taylor 26 Bachelor	Operations Analyst Operations	 Buffalo New York	\$93,535	 Hired 10-07-2019 -	 6 years	
00-99936608	 Arthur Lopez 38 Bachelor	Logistics Coordinator Operations	 Detroit Michigan	\$61,176	 Hired 22-01-2023 -	 2 year	
00-99936616	 Joshua Pham 49 Bachelor	Operations Analyst Operations	 Detroit Michigan	\$95,582	 Hired 14-03-2019 -	 6 years	
00-99943797	 John Martinez 35 Bachelor	Help Desk Technician Customer Service	 New York City New York	\$78,805	 Terminated 15-03-2016 - 26-06-2023	 7 years	
00-99960756	 Heather Garcia 45 Bachelor	Logistics Coordinator Operations	 Rochester New York	\$64,145	 Hired 12-07-2019 -	 6 years	
00-99962943	 Laura Sanders 25 Bachelor	Logistics Coordinator Operations	 Rochester New York	\$56,049	 Hired 25-02-2024 -	 1 years	
00-99965548	 Julie Howe 36 Bachelor	Content Creator Marketing	 Pittsburgh Pennsylvania	\$62,574	 Hired 20-04-2022 -	 3 years	
00-99981221	 Karen Cole 32 Bachelor	Recruiter HR	 Rochester New York	\$73,733	 Hired 18-08-2019 -	 6 years	
00-99996378	 Melissa Nelson 36 Bachelor	IT Support Specialist IT	 Morgantown West Virginia	\$64,819	 Hired 15-12-2016 -	 9 years	

AVG(-1.0), AVG(-1.0), AVG(-1.0), AVG(-1.0), AVG(-1.0) and sum of Length of Hire for each Employee ID. Details are shown for Age Groups, Hiredate Year and Termdate Year. For pane AVG(-1.0): Color shows details about Gender. Shape shows details about Gender. The marks are labeled by Full Name, sum of Age and Education Level. For pane AVG(-1.0) (2): The marks are labeled by Job Title and Department. For pane AVG(-1.0) (3): Color shows details about Location. The marks are labeled by State and City. For pane AVG(-1.0) (4): The marks are labeled by sum of Salary. For pane AVG(-1.0) (5): Color shows details about Status. The marks are labeled by Status, Hiredate and Termdate. For pane Sum of Length of Hire: Color shows details about Status. The marks are labeled by sum of Length of Hire. The view is filtered on Status, Location, Gender, Hiredate Year, Employee ID, Full Name, Age Groups, Education Level, Job Title, Department, State, City, sum of Salary, Hiredate, Termdate Year and sum of Length of Hire. The Status filter keeps Hired and Terminated. The Location filter keeps Branch and HQ. The Gender filter keeps Female and Male. The Hiredate Year filter keeps 10 of 10 members. The Employee ID filter keeps 8,950 of 8,950 members. The Full Name filter keeps 8,402 of 8,402 members. The Age Groups filter keeps 25-34, 35-44, 45-54, 55+ and >25. The Education Level filter keeps Bachelor. The Job Title filter keeps 28 of 28 members. The Department filter keeps 7 of 7 members. The State filter keeps 8 of 8 members. The City filter keeps 24 of 24 members. The sum of Salary filter includes everything. The Hiredate filter keeps 3,192 of 3,192 members. The Termdate Year filter keeps 11 of 11 members. The sum of Length of Hire filter includes everything.



Human Resources Dashboard | Overview

Filter



Overview

| Click to filter

● Hired
● Terminated

Active Employees

7,984

Hired

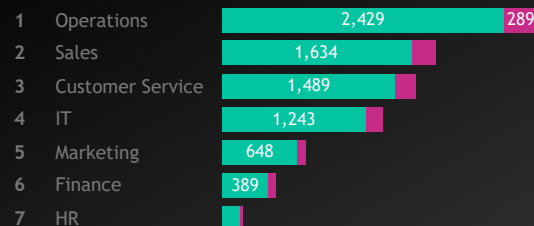
8,950

Terminated

966



Departments



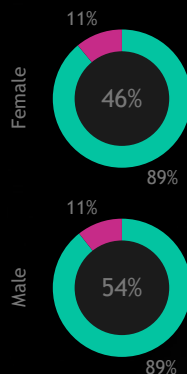
Location



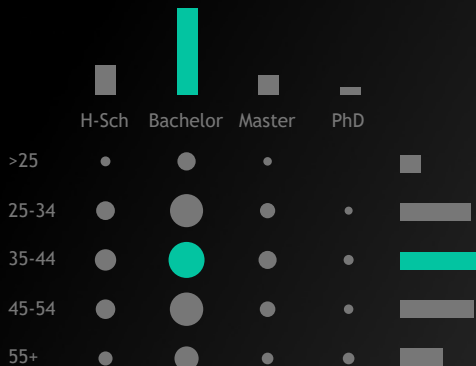
Demographics

| Click to filter


Gender



Education & Age



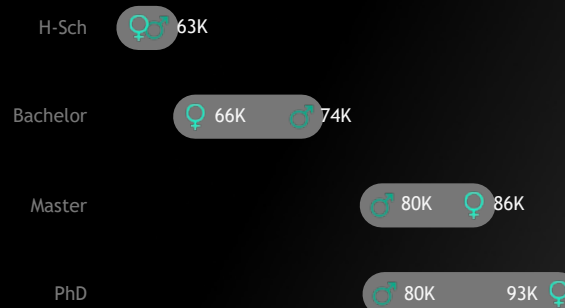
Education & Performance



Income

| Click to filter

Education & Gender



Age & Salary





Human Resources Dashboard | Details

Employee List | Click arrows for filter options

ID	Demographics	Role	Geographics	Salary	Status	Length of Employment
00-10001272	♀ Samuel Burgess 50 Bachelor	Help Desk Technician Customer Service	● Huntington West Virginia	\$66,787	● Hired 30-10-2018 -	7 years
00-10008169	♂ Barbara Blair 66 Bachelor	Operations Analyst Operations	● Warren Michigan	\$88,579	● Hired 23-11-2022 -	3 years
00-10012470	♀ Amy Davidson 36 Bachelor	Accountant Finance	● Grand Rapids Michigan	\$62,543	● Hired 15-10-2019 -	6 years
00-10017850	♂ Ricky Serrano 25 Bachelor	Sales Specialist Sales	● New York City New York	\$92,123	● Hired 07-10-2016 -	9 years
00-10033114	♂ Kathryn Scott 24 Bachelor	Logistics Coordinator Operations	● New York City New York	\$64,807	● Hired 12-09-2017 -	8 years
00-10047461	♀ Steven Armstrong 33 Bachelor	Accountant Finance	● Naperville Illinois	\$70,778	● Hired 08-08-2016 -	9 years
00-10076576	♂ Erica Kelly 26 Bachelor	Inventory Specialist Operations	● Buffalo New York	\$63,824	● Hired 03-01-2020 -	5 years
00-10076959	♂ Mark Stewart 62 Bachelor	Marketing Coordinator Marketing	● Buffalo New York	\$76,850	● Hired 31-03-2017 -	8 years
00-10080009	♀ Gabrielle Crane 48 Bachelor	Sales Representative Sales	● Buffalo New York	\$59,328	● Hired 09-01-2023 -	2 years
00-10137666	♀ Ralph Sanford 48 Bachelor	Marketing Coordinator Marketing	● Buffalo New York	\$75,028	● Hired 18-04-2021 -	4 years
00-10146265	♀ Melanie Rodriguez 43 Bachelor	Accountant Finance	● New York City New York	\$68,161	● Hired 29-06-2017 -	8 years
00-10147197	♀ Henry Mccarthy 41 Bachelor	Operations Analyst Operations	● Buffalo New York	\$56,478	● Hired 10-03-2023 -	2 years
00-10171954	♀ Kathryn Williams 46 Bachelor	Accounts Payable Specialist Finance	● New York City New York	\$55,510	● Hired 01-09-2015 -	10 years



Info



Export



Follow

