



BANK LOAN REPORT | SUMMARY

Summary

Overview

Details

State

All

Grade

All

Purpose

All

Total Loan Application

38.6K

MTD

4.3K

MoM

6.9%

Total Funded Amount

\$435.8M

MTD

\$54.0M

MoM

13.0%

Total Received Amount

\$473.1M

MTD

\$58.1M

MoM

15.8%

Average Interest Rate

12.0%

MTD

12.4%

MoM

3.5%

Average DTI

13.3%

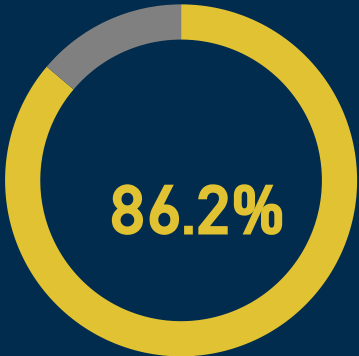
MTD

13.7%

MoM

2.7%

Good Loan Issued



Good Loan Application

33.243K

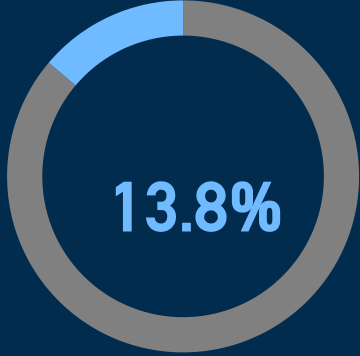
Good Loan Funded Amount

\$370M

Good Loan Amount Received

\$435.8M

Bad Loan Issued



Bad Loan Application

5.3K

Bad Loan Funded Amount

\$66M

Bad Loan Amount Received

\$37M

Loan Status

Loan_status	Total_Loan_Application	Total_Funded_Amount	Total_Received_Amount	MTD_Funded_Amount	MTD_Received_Amount	Average_interest_rate	Avg_DTI
Fully Paid	32145	\$35,13,58,350	\$41,15,86,256	\$4,13,02,025	\$4,78,15,851	11.64%	13.17%
Charged Off	5333	\$6,55,32,225	\$3,72,84,763	\$87,32,775	\$53,24,211	13.88%	14.00%
Current	1098	\$1,88,66,500	\$2,41,99,914	\$39,46,625	\$49,34,318	15.10%	14.72%
Grand Total	38576	\$43,57,57,075	\$47,30,70,933	\$5,39,81,425	\$5,80,74,380	12.05%	13.33%



BANK LOAN REPORT | OVERVIEW

Summary

Overview

Details

Select Measure

Total_Loan_Applicat... ▾

State

All ▾

Grade

All ▾

Good vs Bad Loan

All ▾

Total Loan Application

38.6K

MTD

4.3K

MoM

6.9%

Total Funded Amount

\$435.8M

MTD

\$54.0M

MoM

13.0%

Total Received Amount

\$473.1M

MTD

\$58.1M

MoM

15.8%

Average Interest Rate

12.0%

MTD

12.4%

MoM

3.5%

Average DTI

13.3%

MTD

13.7%

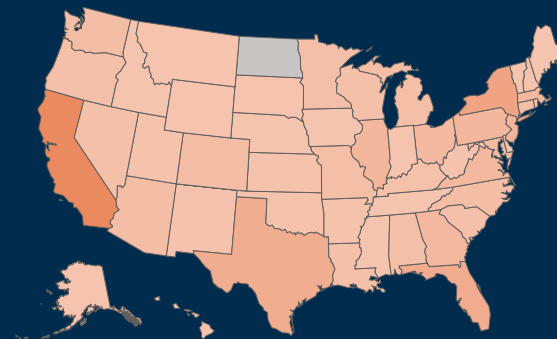
MoM

2.7%

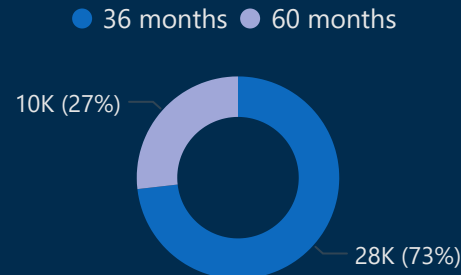
Total_Loan_Application by Month



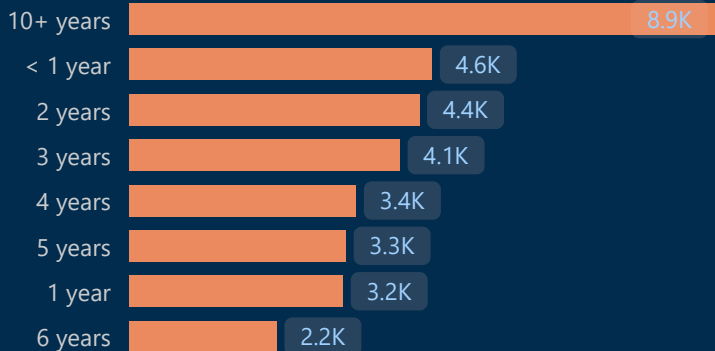
Total_Loan_Application by state



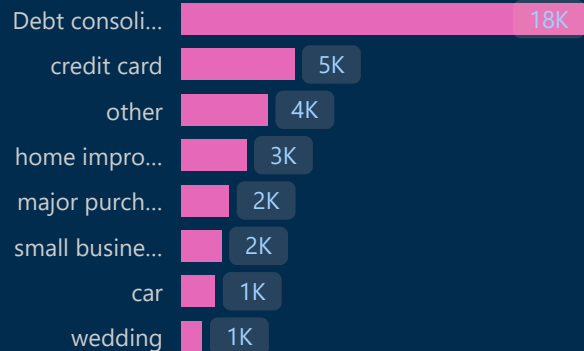
Total_Loan_Application by Term



Total_Loan_Application by Emp_Length



Total_Loan_Application by Purpose



Total_Loan_Application by Home Ownership





BANK LOAN REPORT | DETAILS

Summary

Overview

Details

State

All

Grade

All

Good vs Bad Loan

All

Total Loan Application

38.6K

MTD

4.3K

MoM

6.9%

Total Funded Amount

\$435.8M

MTD

\$54.0M

MoM

13.0%

Total Received Amount

\$473.1M

MTD

\$58.1M

MoM

15.8%

Average Interest Rate

12.0%

MTD

12.4%

MoM

3.5%

Average DTI

13.3%

MTD

13.7%

MoM

2.7%

Id	Purpose	Home Ownership	Grade	Sub Grade	Issue Date	Funded_Amount	Int_rate	Installment	Received_Amount
127213	Debt consolidation	MORTGAGE	A	A1	07-09-2021	\$2,000	0.07	61.87	\$2,219
130986	Debt consolidation	RENT	A	A1	07-10-2021	\$2,100	0.07	64.96	\$2,338
153022	home improvement	MORTGAGE	A	A1	07-11-2021	\$3,000	0.07	92.80	\$3,339
186499	other	MORTGAGE	A	A1	07-12-2021	\$1,000	0.07	30.94	\$1,111
196559	other	MORTGAGE	A	A1	08-01-2021	\$3,000	0.07	92.80	\$3,335
206181	car	RENT	A	A1	08-01-2021	\$3,500	0.07	108.27	\$3,863
220023	other	RENT	A	A1	08-01-2021	\$1,850	0.07	57.23	\$2,053
244029	Debt consolidation	MORTGAGE	A	A1	08-01-2021	\$800	0.07	24.84	\$813
251682	Debt consolidation	RENT	A	A1	08-02-2021	\$3,000	0.07	93.14	\$3,353
273445	vacation	OWN	A	A1	08-03-2021	\$2,000	0.07	62.10	\$2,012
281836	other	MORTGAGE	A	A1	08-03-2021	\$3,000	0.07	93.14	\$3,275
311591	credit card	RENT	A	A1	08-03-2021	\$725	0.07	22.51	\$777
332132	other	OWN	A	A1	08-04-2021	\$2,000	0.07	62.10	\$2,235
341833	wedding	OWN	A	A1	08-04-2021	\$1,000	0.07	31.05	\$1,118
347485	Debt consolidation	RENT	A	A1	08-05-2021	\$1,500	0.07	36.48	\$1,189
348006	medical	RENT	A	A1	08-05-2021	\$3,200	0.07	99.35	\$3,550
348208	medical	OWN	A	A1	08-05-2021	\$3,000	0.07	93.14	\$3,353
350262	moving	RENT	A	A1	08-06-2021	\$1,000	0.07	31.05	\$1,118