



# Online Course Analysis

## Category

All

## Sub-Category

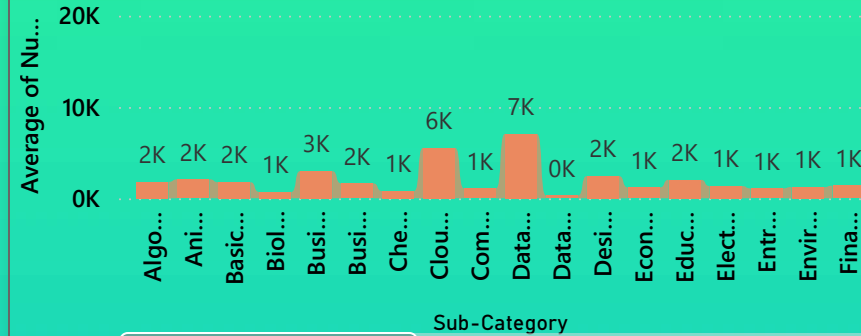
All

## Language

Rank\_category\_by\_view

Chinese (Simplified)	101.50
English	3,295.65
French	1,320.50
Japanese	96.17
Portuguese (Brazilian)	2,092.00
Russian	298.00
<b>Total</b>	<b>3,242.46</b>

## Courses as per Sub Category and Language



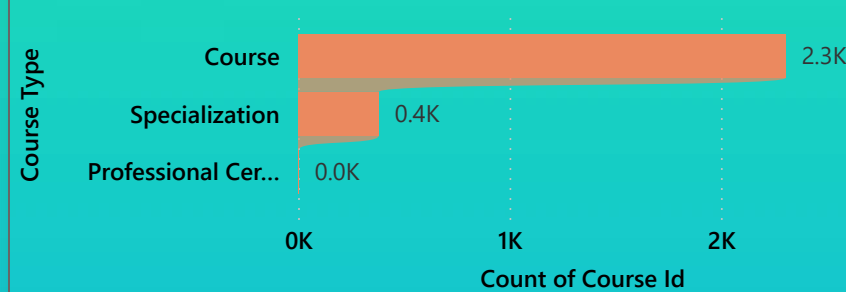
## Category

Average of Count of skills

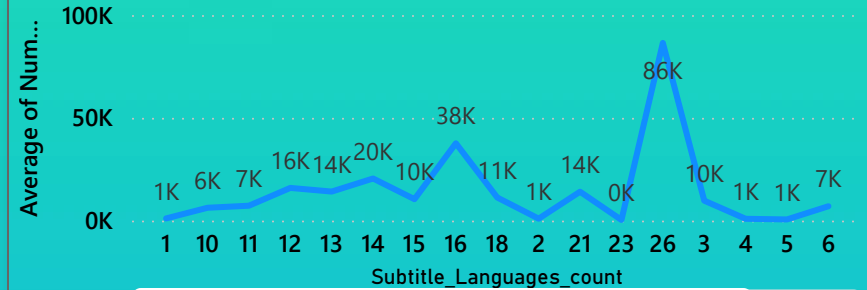
Average of Duration Hours

Arts and Humanities	4.02	60.03
Business	3.79	56.26
Computer Science	4.06	61.91
Data Science	4.74	60.99
Health	3.02	51.13
Information	3.73	53.07
<b>Total</b>	<b>3.80</b>	<b>57.11</b>

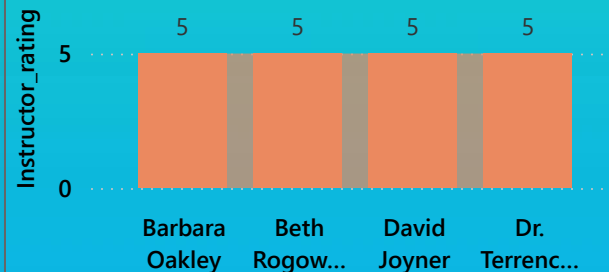
## Course Type Popularity



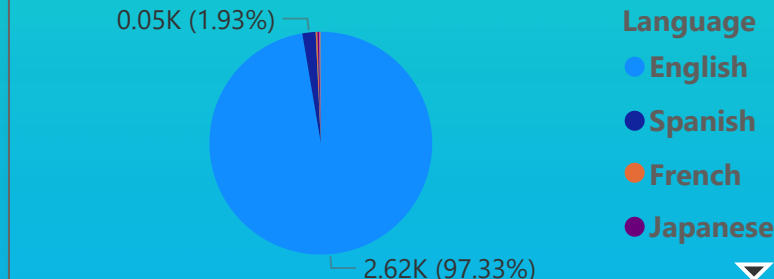
## Number of viewers by Subtitle\_count



## Instructor\_rating by Instructor



## Most Prominent Language



## Viewership on the basis of lecture duration

