

# NYC Taxi Trip Analysis

Pickup Zip Code

10001 x

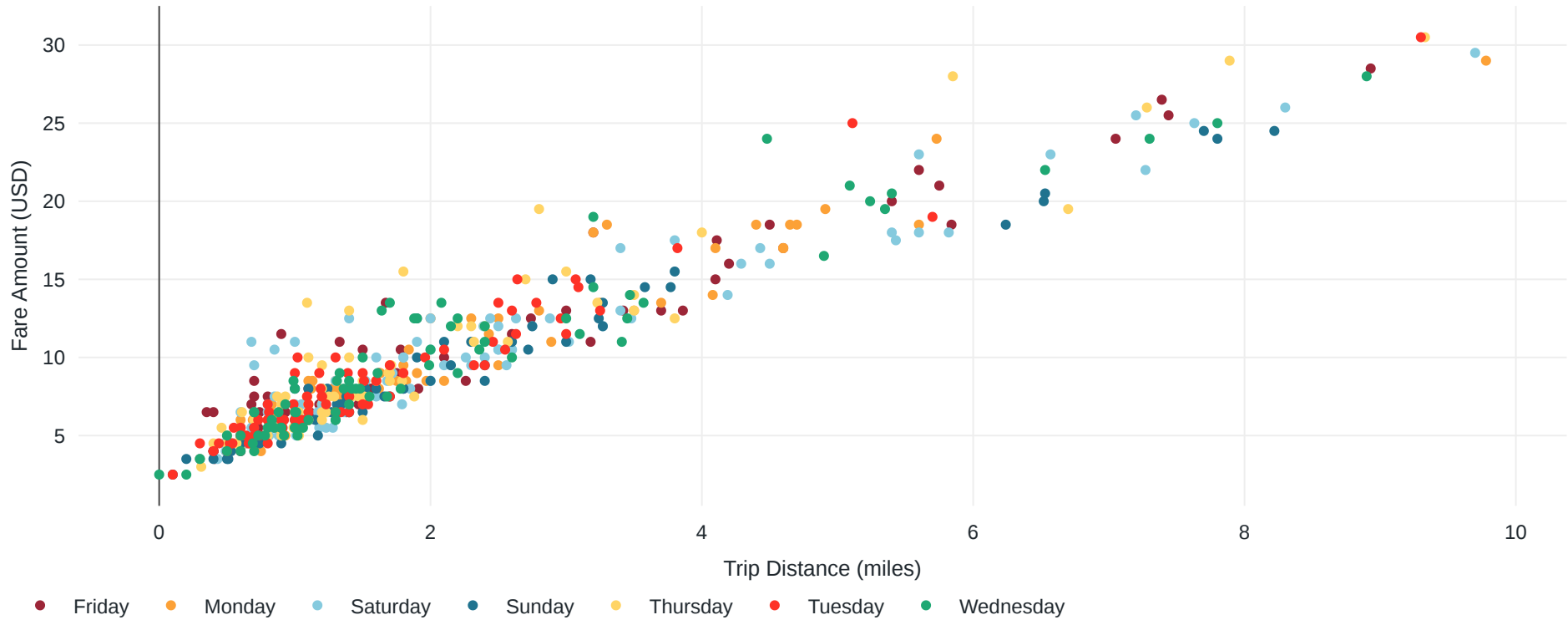
Date Range

2016-01-01 12:07

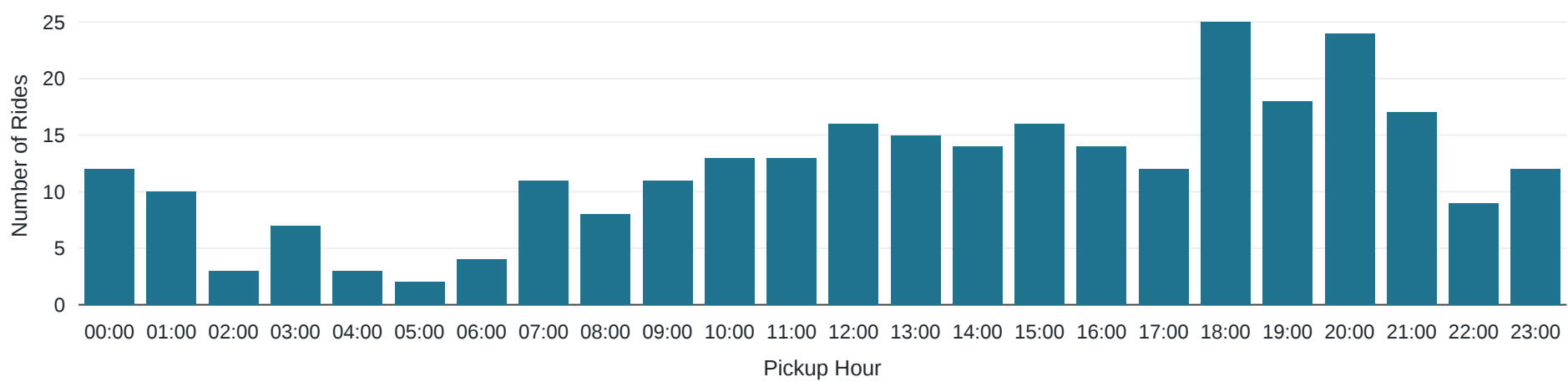
→

2016-01-16 12:07

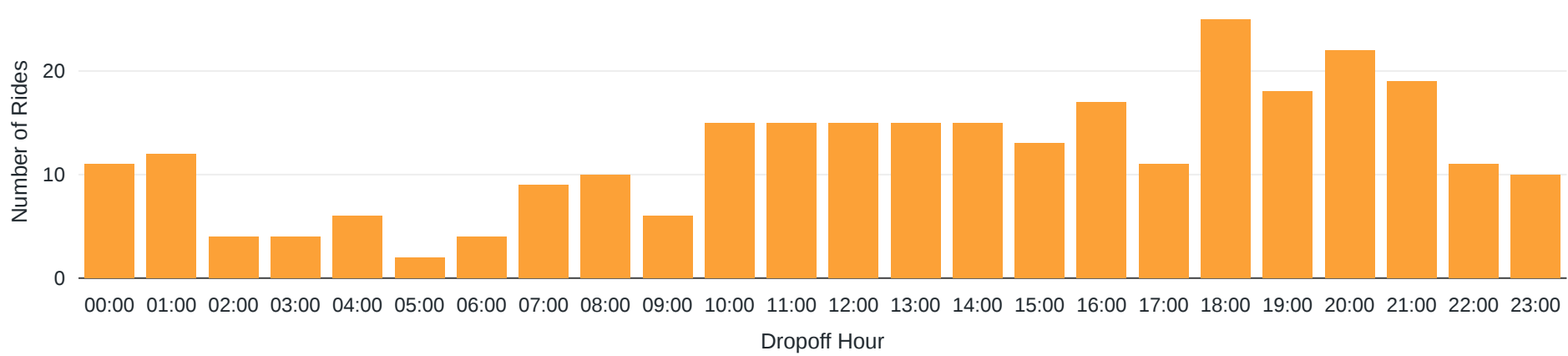
Daily Fare Trends



Pickup Hour Distribution



Dropoff Hour Distribution



289  
Total Trips

Route Revenue Attribution

Route	Route Frequency	Total Fares
10001-10001	23	\$127
10001-10002	8	\$100
10001-10003	11	\$73
10001-10005	1	\$19
10001-10006	2	\$25
10001-10009	13	\$103
10001-10011	16	\$102
10001-10012	11	\$87
10001-10013	5	\$57
10001-10014	6	\$51
10001-10016	5	\$34
10001-10017	13	\$96
10001-10018	17	\$135
10001-10019	3	\$32
10001-10020	12	\$82
10001-10021	7	\$100
10001-10022	4	\$39
10001-10023	2	\$34
10001-10025	1	\$20
10001-10027	1	\$19