

**Curriculum  
for  
Third Year of Computer Engineering  
(2019 Course)**

**(With effect from 2021-22)**



<http://unipune.ac.in>

**Faculty of Science and Technology**

**Savitribai Phule Pune University  
Maharashtra, India**

## Third Year of Computer Engineering (2019 Course) (With effect from 2021-22)

# Prologue

It is with great pleasure and honor that I share the syllabi for Third Year of Computer Engineering (2019 Course) on behalf of Board of Studies, Computer Engineering. We, members of BoS are giving our best to streamline the processes and curricula design.

While revising syllabus, honest and sincere efforts are put to tune Computer Engineering program syllabus in tandem with the objectives of Higher Education of India, AICTE, UGC and affiliated University (SPPU) by keeping an eye on the technological advancements and industrial requirements globally.

Syllabus revision is materialized with sincere efforts, active participation, expert opinions and suggestions from domain professionals. Sincere efforts have been put by members of BoS, teachers, alumni, industry experts in framing the draft with guidelines and recommendations.

Case Studies are included in almost all courses. Course Instructor is recommended to discuss appropriate related recent technology/upgrade/Case Studies to encourage students to study from course to the scenario and think through the largest issues/recent trends/ utility/ developing real world/ professional skills.

I am sincerely indebted to all the minds and hands who work adroitly to materialize these tasks. I really appreciate your contribution and suggestions in finalizing the contents.

**Thanks,**

**Dr. Varsha H. Patil**

**Chairman, Board of Studies (Computer Engineering), SPPU, Pune**

**links for First and Second Year Computer Engineering Curriculum 2019:**

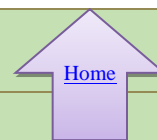
1. [http://collegecirculars.unipune.ac.in/sites/documents/Syllabus%202019/Rules%20and%20Regulations%20F.E.%202019%20Patt\\_10.012020.pdf](http://collegecirculars.unipune.ac.in/sites/documents/Syllabus%202019/Rules%20and%20Regulations%20F.E.%202019%20Patt_10.012020.pdf)
2. [http://collegecirculars.unipune.ac.in/sites/documents/Syllabus%202019/First%20Year%20Engineering%202019%20Patt.Syllabus\\_05.072019.pdf](http://collegecirculars.unipune.ac.in/sites/documents/Syllabus%202019/First%20Year%20Engineering%202019%20Patt.Syllabus_05.072019.pdf)
3. [http://collegecirculars.unipune.ac.in/sites/documents/Syllabus2020/SE%20Computer%20Engg.%202019%20%20Patt\\_03.072020.pdf](http://collegecirculars.unipune.ac.in/sites/documents/Syllabus2020/SE%20Computer%20Engg.%202019%20%20Patt_03.072020.pdf)

**Savitribai Phule Pune University**  
**Third Year of Computer Engineering (2019 Course)**  
 (With effect from Academic Year 2021-22)

**Table of Contents**

<b>Sr. No.</b>	<b>Title</b>	<b>Page Number</b>
1.	<a href="#">Program Outcomes</a>	04
2.	<a href="#">Program Specific Outcomes</a>	04
3.	<a href="#">Course Structure</a> (Course titles, scheme for teaching, credit, examination and marking)	05
4.	<a href="#">General Guidelines</a>	07
5.	<b>Course Contents (Semester V)</b>	
	<a href="#">310241: Database Management Systems</a>	10
	<a href="#">310242: Theory of Computation</a>	13
	<a href="#">310243: Systems Programming and Operating System</a>	16
	<a href="#">310244: Computer Networks and Security</a>	19
	<a href="#">310245A: Elective I- Internet of Things and Embedded Systems</a>	22
	<a href="#">310245B: Elective I- Human Computer Interface</a>	25
	<a href="#">310245C: Elective I- Distributed Systems</a>	28
	<a href="#">310245D: Elective I- Software Project Management</a>	31
	<a href="#">310246: Database Management Systems Laboratory</a>	33
	<a href="#">310247: Computer Networks and Security Laboratory</a>	37
	<a href="#">310248: Laboratory Practice I</a>	40
	<a href="#">310249: Seminar and Technical Communication</a>	44
	<a href="#">310250: Audit Course 5</a>	46
6.	<b>Course Contents (Semester VI)</b>	
	<a href="#">310251: Data Science and Big Data Analytics</a>	53
	<a href="#">310252: Web Technology</a>	56
	<a href="#">310253: Artificial Intelligence</a>	59
	<a href="#">310254A: Elective II- Information Security</a>	62
	<a href="#">310254B: Elective II- Augmented and Virtual Reality</a>	65
	<a href="#">310254C: Elective II- Cloud Computing</a>	68
	<a href="#">310254D: Elective II- Software Modeling and Architectures</a>	71
	<a href="#">310255: Internship</a>	74
	<a href="#">310256: Data Science and Big Data Analytics Laboratory</a>	77
	<a href="#">310257: Web Technology Laboratory</a>	82
	<a href="#">310258: Laboratory Practice II</a>	85
	<a href="#">310259: Audit Course 6</a>	91
7.	<a href="#">Acknowledgement</a>	97
8.	<a href="#">Task Force at Curriculum Design</a>	98

**Savitribai Phule Pune University**  
**Bachelor of Computer Engineering**



**Program Outcomes (POs)**

**Learners are expected to know and be able to**

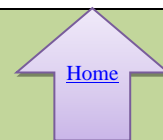
<b>PO1</b>	<b>Engineering knowledge</b>	Apply the knowledge of mathematics, science, Engineering fundamentals, and an Engineering specialization to the solution of complex Engineering problems.
<b>PO2</b>	<b>Problem analysis</b>	Identify, formulate, review research literature and analyze complex Engineering problems reaching substantiated conclusions using first principles of mathematics, natural sciences and Engineering sciences.
<b>PO3</b>	<b>Design / Development of Solutions</b>	Design solutions for complex Engineering problems and design system components or processes that meet the specified needs with appropriate consideration for the public health and safety, and the cultural, societal, and Environmental considerations.
<b>PO4</b>	<b>Conduct Investigations of Complex Problems</b>	Use research-based knowledge and research methods including design of experiments, analysis and interpretation of data, and synthesis of the information to provide valid conclusions.
<b>PO5</b>	<b>Modern Tool Usage</b>	Create, select, and apply appropriate techniques, resources, and modern Engineering and IT tools including prediction and modeling to complex Engineering activities with an understanding of the limitations.
<b>PO6</b>	<b>The Engineer and Society</b>	Apply reasoning informed by the contextual knowledge to assess societal, health, safety, legal and cultural issues and the consequent responsibilities relevant to the professional engineering practice.
<b>PO7</b>	<b>Environment and Sustainability</b>	Understand the impact of the professional Engineering solutions in societal and Environmental contexts, and demonstrate the knowledge of, and need for sustainable development.
<b>PO8</b>	<b>Ethics</b>	Apply ethical principles and commit to professional ethics and responsibilities and norms of Engineering practice.
<b>PO9</b>	<b>Individual and Team Work</b>	Function effectively as an individual, and as a member or leader in diverse teams, and in multidisciplinary settings.
<b>PO10</b>	<b>Communication Skills</b>	Communicate effectively on complex Engineering activities with the Engineering community and with society at large, such as, being able to comprehend and write effective reports and design documentation, make effective presentations, and give and receive clear instructions.
<b>PO11</b>	<b>Project Management and Finance</b>	Demonstrate knowledge and understanding of Engineering and management principles and apply these to one's own work, as a member and leader in a team, to manage projects and in multidisciplinary Environments.
<b>PO12</b>	<b>Life-long Learning</b>	Recognize the need for, and have the preparation and ability to engage in independent and life-long learning in the broadest context of technological change.

**Program Specific Outcomes (PSO)**

**A graduate of the Computer Engineering Program will demonstrate-**

<b>PSO1</b>	<b>Professional Skills-</b> The ability to understand, analyze and develop computer programs in the areas related to algorithms, system software, multimedia, web design, big data analytics, and networking for efficient design of computer-based systems of varying complexities.
<b>PSO2</b>	<b>Problem-Solving Skills-</b> The ability to apply standard practices and strategies in software project development using open-ended programming environments to deliver a quality product for business success.
<b>PSO3</b>	<b>Successful Career and Entrepreneurship-</b> The ability to employ modern computer languages, environments and platforms in creating innovative career paths to be an entrepreneur and to have a zest for higher studies.

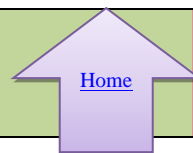
**Savitribai Phule Pune University**  
**Third Year of Computer Engineering (2019 Course)**  
 (With effect from Academic Year 2021-22)



**Semester V**

Course Code	Course Name	Teaching Scheme (Hours/week )			Examination Scheme and Marks						Credit Scheme			
		Lecture	Practical	Tutorial	Mid-Sem	End-Sem	Term work	Practical	Oral	Total	Lecture	Practical	Tutorial	Total
310241	<a href="#">Database Management Systems</a>	03	-	-	30	70	-	-	-	100	03	-	-	03
310242	<a href="#">Theory of Computation</a>	03	-	-	30	70	-	-	-	100	03	-	-	03
310243	<a href="#">Systems Programming and Operating System</a>	03	-	-	30	70	-	-	-	100	03	-	-	03
310244	<a href="#">Computer Networks and Security</a>	03	-	-	30	70	-	-	-	100	03	-	-	03
310245	<a href="#">Elective I</a>	03	-	-	30	70	-	-	-	100	03	-	-	03
310246	<a href="#">Database Management Systems Laboratory</a>	-	04	-	-	-	25	25	-	50	-	02	-	02
310247	<a href="#">Computer Networks and Security Laboratory</a>	-	02	-	-	-	25	-	25	50	-	01	-	01
310248	<a href="#">Laboratory Practice I</a>	-	04	-	-	-	25	25	-	50	-	02	-	02
310249	<a href="#">Seminar and Technical Communication</a>	-	-	01	-	-	50	-	-	50	-	-	01	01
Total		15	10	01	150	350	125	50	25	700	15	05	01	21
310250	<a href="#">Audit Course 5</a>											Grade		
Total Credit											15	05	01	21
310245 Elective I Options:						310250 Audit Course 5 Options:								
310245(A) <a href="#">Internet of Things and Embedded Systems</a>						310250 (A) <a href="#">Cyber Security</a>								
310245(B) <a href="#">Human Computer Interface</a>						310250 (B) <a href="#">Professional Ethics and Etiquettes</a>								
310245(C) <a href="#">Distributed Systems</a>						310250 (C) <a href="#">Learn New Skills</a>								
310245(D) <a href="#">Software Project Management</a>						310250 (D) <a href="#">Engineering Economics</a>								
						310250 (E) <a href="#">Foreign Language</a>								
Laboratory Practice I														
Assignments from <b>Systems Programming and Operating System</b> and <b>Elective I</b>														

**Savitribai Phule Pune University**  
**Third Year of Computer Engineering (2019 Course)**  
 (With effect from Academic Year 2021-22)



**Semester VI**

Course Code	Course Name	Teaching Scheme (Hours/week)			Examination Scheme and Marks						Credit Scheme			
		\$\$\$ Lecture	\$\$\$ Practical	Tutorial	Mid-Sem	End-Sem	Term work	Practical	Oral	Total	Lecture	Practical	Tutorial	Total
310251	<a href="#">Data Science and Big Data Analytics</a>	04	-	-	30	70	-	-	-	100	03	-	-	03
310252	<a href="#">Web Technology</a>	04	-	-	30	70	-	-	-	100	03	-	-	03
310253	<a href="#">Artificial Intelligence</a>	04	-	-	30	70	-	-	-	100	03	-	-	03
310254	<a href="#">Elective II</a>	04	-	-	30	70	-	-	-	100	03	-	-	03
310255	<a href="#">Internship**</a>	-	-	-	-	-	100 **	-	-	100	-	-	-	04 **
310256	<a href="#">Data Science and Big Data Analytics Laboratory</a>	-	04	-	-	-	50	25	-	75	-	02	-	02
310257	<a href="#">Web Technology Laboratory</a>	-	02	-	-	-	25	-	25	50	-	01	-	01
310258	<a href="#">Laboratory Practice II</a>	-	04	-	-	-	50	25	-	75	-	02	-	02
<b>Total</b>		<b>12</b>	<b>10</b>	<b>-</b>	<b>120</b>	<b>280</b>	<b>225</b>	<b>50</b>	<b>25</b>	<b>700</b>	<b>12</b>	<b>09</b>	<b>-</b>	<b>21</b>
310259	<a href="#">Audit Course 6</a>											<b>Grade</b>		
<b>Total</b>											<b>12</b>	<b>09</b>	<b>-</b>	<b>21</b>

**310254 Elective II Options:**

- 310254(A) [Information Security](#)  
 310254(B) [Augmented and Virtual Reality](#)  
 310254(C) [Cloud Computing](#)  
 310254(D) [Software Modeling and Architectures](#)

**310259 Audit Course 6 Options:**

- 310259(A) [Digital and Social Media Marketing](#)  
 310259(B) [Sustainable Energy Systems](#)  
 310259(C) [Leadership and Personality Development](#)  
 310259(D) [Foreign Language](#)  
 310259(E) [Learn New Skills](#)

**Laboratory Practice II:**

Assignments from **Artificial Intelligence** and **Elective II**.

**\*\* Internship:**

**Internship** guidelines are provided in course curriculum sheet.

**\$\$\$ Hours/Week for Theory Course in Third Year of Engineering, Semester VI:**

As per the apex bodies' recommendations and guidelines, it is need of the day to train the pre-final year students for the industrial readiness through internship. As per the guidelines of AICTE, the duration of internship is 4-6 weeks after completion of semester V and before commencement of semester VI, so it is apparent that the contact hours of the TE students need to be managed meticulously. It becomes mandatory as per the structure that 4 credits for internship must be earned by the students. **Per semester, 15 weeks duration that is suggested ideally by the affiliated university will eventually reduce to fruitful 12 weeks after the implementation of the revised curriculum (2019 Course). With the evaluatory introduction of internship in the structure, we are left with the choice of 4 theory courses in the sixth semester with 12 weeks instead of traditional 15 weeks.** To balance the credits and to achieve the minimum required contact hours, it is the reasonable choice to allot 4 hours / week for each theory course of the sixth semester of Third year of Engineering. The additional one lecture/ week will definitely be instrumental in achieving the largest of minimum contact hours. As such there is no correspondence of weekly load and credits earned, the credit allotted per course remain intact despite of the change. **So it is almost imperative that the commencement of VI Semester need to be approx. 3 weeks beyond the schedule.**

1. Every undergraduate program has its own objectives and educational outcomes. These objectives and outcomes are furnished by considering various aspects and impacts of the curriculum. The **Program Outcomes (POs)** for Engineering are categorically mentioned at the beginning of the curriculum (ref: NBA Manual). There should always be a rationale and a goal behind the inclusion of a course in the curriculum. Course Outcomes though highly rely on the contents of the course; many-a-times are generic and bundled. The **Course Objectives, Course Outcomes and CO-PO mappings matrix** justifies the motives, accomplishment and prospect behind learning the course. The Course Objectives, Course Outcomes and CO-PO Mapping Matrix are provided for reference and these are indicative only. The course instructor may modify them as per his or her perspective.
2. @: **CO and PO Mapping Matrix**(Course Outcomes and Program Outcomes)- The **expected** attainment mapping matrix at end of course contents, indicates the correlation levels of 3, 2, 1 and '-'. The notation of 3, 2 and 1 denotes substantially (high), moderately (medium) and slightly (low). The mark '-' indicates that there is no correlation between the respective CO and PO.
3. #: **Elaborated examples/Case Studies**- For each course, contents are divided into six units-I, II, III, IV, V and VI. Elaborated examples/Case Studies are included at the end of each unit to explore how the learned topics apply to real world situations and need to be explored to assist students to increase their competencies, inculcating the specific skills, building the knowledge to be applicable in any given situation along with an articulation. One or two sample exemplars or case studies are included for each unit; instructor may extend the same with more. **Exemplar/Case Studies may be assigned as self-study by students and to be excluded from theory examinations.**
4. \*: For each unit contents, the desired content attainment mapping is indicated with Course Outcome(s). Instructor may revise the same as per their viewpoint.
5. For laboratory courses, set of suggested assignments is provided for reference. Laboratory Instructors may design suitable set of assignments for respective course at their level. **Beyond curriculum assignments and mini-project may be included as a part of laboratory work.** The Inclusion of few optional assignments that are intricate and/or beyond the scope of curriculum will surely be the value addition for the students and it will satisfy the intellectuals within the group of the learners and will add to the perspective of the learners.
6. For each laboratory assignment, it is essential for students to draw/write/generate flowchart, algorithm, test cases, mathematical model, Test data set and comparative/complexity analysis (as applicable). Batch size for practical and tutorial may be as per guidelines of authority.
7. For each course, irrespective of the examination head, the instructor should motivate students to read and publish articles, research papers related to recent development and invention in the field.
8. For laboratory, instructions have been included about the conduction and assessment of laboratory work. **These guidelines are to be strictly followed. Use of open source software is appreciated.**
9. **Term Work** <sup>[1]</sup>-Term work is continuous assessment that evaluates a student's progress throughout the semester <sup>[1]</sup>. Term work assessment criteria specify the standards that must be met and the evidence that will be gathered to demonstrate the achievement of course outcomes. Categorical assessment criteria for the term work should establish unambiguous standards of achievement for each course outcome. They should describe what the learner is expected to perform in the laboratories or on the fields to show that the course outcomes have been



achieved. It is recommended to conduct internal monthly mock practical test as part of continuous assessment.

Students' work will be evaluated typically based on the criteria like attentiveness, proficiency in execution of the task, regularity, punctuality, use of referencing, accuracy of language, use of supporting evidence in drawing conclusions, quality of critical thinking and similar performance measuring criteria.


[Home](#)

**10. Laboratory Journal-** Program codes with sample output of all performed assignments are to be submitted as softcopy. Use of DVD or similar media containing students programs maintained by Laboratory In-charge is highly encouraged. For reference one or two journals may be maintained with program prints in the Laboratory. As a conscious effort and little contribution towards Green IT and environment awareness, attaching printed papers as part of write-ups and program listing to journal may be avoided. Submission of journal/ term work in the form of softcopy is desirable and appreciated.

**11. Tutorial <sup>[1]</sup>** - Tutorials can never be an individual course but an additional aid to the learners. Tutorials help the learners to inculcate the contents of the course with focused efforts on small group of the learners. Tutorial conduction should concentrate more on simplifying the intricacies converging to clear understanding and application. **Assessment of tutorial work is to be done in a manner similar to assessment of term-work; do follow same guidelines.**

**12. Audit Course <sup>[1]</sup>** - The student registered for audit course shall be awarded the grade AP/PP (Audit Course Pass) and the grade 'AP'/'PP' shall be included in the Semester grade report for that course, provided student has the minimum attendance as prescribed by the Savitribai Phule Pune University and satisfactory performance and secured a passing grade in that audit course. No grade points are associated with this 'AP'/'PP' grade and performance in these courses is not accounted in the calculation of the performance indices SGPA and CGPA. Evaluation of audit course will be done at institute level itself.

**13.** UGC has issued the UGC (Credit Framework for online learning courses through SWAYAM) Regulation 2016 advising the Universities to identify courses where credits can be transferred on to the academic record of the students for courses done on SWAYAM. AICTE has also put out gazette notification in 2016 and subsequently for adoption of these courses for credit transfer<sup>[2]</sup>.

SWAYAM is a programme initiated by Government of India and designed to achieve the three cardinal principles of Education Policy viz., access, equity, and quality. This is done through a platform that facilitates hosting of the courses to be accessed by anyone, anywhere at any time. Courses delivered through SWAYAM are interactive, prepared by the best teachers in the country and are available, free of cost to any learner. However, learners wanting a SWAYAM certificate should register for the final proctored exams that come at a fee and attend in-person at designated center on specified dates. Eligibility for the certificate is generally announced on the course page. Universities/colleges approving credit transfer for these courses can use the marks/certificate obtained in these courses for the same.<sup>[2]</sup>

For more rules, pattern and assessment of semester examination refer<sup>[1]</sup>

**14. \*\*Internship:**

Engineering internships are intended to provide students with an opportunity to apply conceptual knowledge from academics to the realities of the field work/training. The following guidelines are proposed to give academic credit for the internship undergone as a part of the Third Year Engineering curriculum.

[1][http://collegecirculars.unipune.ac.in/sites/documents/Syllabus%202019/Rules%20and%20Regulations%20F.E.%202019%20Part 10.012020.pdf](http://collegecirculars.unipune.ac.in/sites/documents/Syllabus%202019/Rules%20and%20Regulations%20F.E.%202019%20Part%2010.012020.pdf)

[2] <https://swayam.gov.in/about>

Abbreviations		
<b>TW: Term Work</b>	<b>TH: Theory</b>	<b>PR: Practical</b>
<b>OR: Oral</b>	<b>TUT: Tutorial</b>	<b>Sem: Semester</b>



# Semester V

## Savitribai Phule Pune University

## Third Year of Computer Engineering (2019 Course)

## 310241: Database Management Systems


[Home](#)
**Teaching Scheme:****Theory: 03 Hours/Week****Credit: 03****Examination Scheme:****Mid-Sem (TH) : 30 Marks****End-Sem (TH): 70 Marks****Prerequisites Courses:** Discrete Mathematics (210241), Data Structures and Algorithms (210252)**Companion Course:** Database Management Systems Laboratory (310246)**Course Objectives:**

- To understand the fundamental concepts of Database Management Systems
- To acquire the knowledge of database query languages and transaction processing
- To understand systematic database design approaches
- To acquire the skills to use a powerful, flexible, and scalable general-purpose databases to handle Big Data
- To be familiar with advances in databases and applications

**Course Outcomes:**

On completion of the course, learners should be able to

**CO1:** Analyze and design Database Management System using ER model**CO2:** Implement database queries using database languages**CO3:** Normalize the database design using normal forms**CO4:** Apply Transaction Management concepts in real-time situations**CO5:** Use NoSQL databases for processing unstructured data**CO6:** Differentiate between Complex Data Types and analyze the use of appropriate data types**Course Contents****Unit I****Introduction to Database Management Systems and ER Model****06 Hours**

Introduction, Purpose of Database Systems, Database-System Applications, View of Data, Database Languages, Database System Structure, Data Models. **Database Design and ER Model:** Entity, Attributes, Relationships, Constraints, Keys, Design Process, Entity-Relationship Model, ER Diagram, Design Issues, Extended E-R Features, converting ER and EER diagram into tables.

**#Exemplar/Case Studies**

Analyze and design database using ER Model for any real-time application and convert the same into tables.

**\*Mapping of Course Outcomes for Unit I**

CO1

**Unit II****SQL and PL/SQL****07 Hours**

**SQL:** Characteristics and Advantages, SQL Data Types and Literals, DDL, DML, DCL, TCL, SQL Operators. **Tables:** Creating, Modifying, Deleting, Updating. **SQL DML Queries:** SELECT Query and clauses, Index and Sequence in SQL. **Views:** Creating, Dropping, Updating using Indexes, Set Operations, Predicates and Joins, Set membership, Tuple Variables, Set comparison, Ordering of Tuples, Aggregate Functions, SQL Functions, Nested Queries. **PL/SQL:** Concept of Stored Procedures and Functions, Cursors, Triggers, Assertions, Roles and Privileges.

**#Exemplar/Case Studies**

Implementation of Unit 1 case study using SQL and PL/SQL.

<b>*Mapping of Course Outcomes for Unit II</b>	CO1, CO2	
<b>Unit III</b>	<b>Relational Database Design</b>	<b>06 Hours</b>
<b>Relational Model:</b> Basic concepts, Attributes and Domains, CODD's Rules. <b>Relational Integrity:</b> Domain, Referential Integrities, Enterprise Constraints. <b>Database Design:</b> Features of Good Relational Designs, Normalization, Atomic Domains and First Normal Form, Decomposition using Functional Dependencies, Algorithms for Decomposition, 2NF, 3NF, BCNF.		
<b>#Exemplar/Case Studies</b>	Normalize relational database designed in Unit I.	
<b>*Mapping of Course Outcomes for Unit III</b>	CO1, CO3	
<b>Unit IV</b>	<b>Database Transaction Management</b>	<b>07 Hours</b>
Introduction to Database Transaction, Transaction states, ACID properties, Concept of Schedule, Serial Schedule. <b>Serializability:</b> Conflict and View, Cascaded Aborts, Recoverable and Non-recoverable Schedules. <b>Concurrency Control:</b> Lock-based, Time-stamp based Deadlock handling. <b>Recovery methods:</b> Shadow-Paging and Log-Based Recovery, Checkpoints. <b>Log-Based Recovery:</b> Deferred Database Modifications and Immediate Database Modifications.		
<b>#Exemplar/Case Studies</b>	Study of Transaction Management in Postgre SQL	
<b>*Mapping of Course Outcomes for Unit IV</b>	CO3, CO4	
<b>Unit V</b>	<b>NoSQL Databases</b>	<b>07 Hours</b>
Introduction to Distributed Database System, Advantages, Disadvantages, CAP Theorem. <b>Types of Data:</b> Structured, Unstructured Data and Semi-Structured Data. <b>NoSQL Database:</b> Introduction, Need, Features. <b>Types of NoSQL Databases:</b> Key-value store, document store, graph, wide column stores, BASE Properties, Data Consistency model, ACID Vs BASE, Comparative study of RDBMS and NoSQL. <b>MongoDB</b> (with syntax and usage): CRUD Operations, Indexing, Aggregation, MapReduce, Replication, Sharding.		
<b>#Exemplar/Case Studies</b>	Use of NoSQL databases for processing unstructured data from social media.	
<b>*Mapping of Course Outcomes for Unit V</b>	CO5, CO6	
<b>Unit VI</b>	<b>Advances in Databases</b>	<b>07 Hours</b>
<b>Emerging Databases:</b> Active and Deductive Databases, Main Memory Databases, Semantic Databases. <b>Complex Data Types:</b> Semi-Structured Data, Features of Semi-Structured Data Models. <b>Nested Data Types:</b> JSON, XML. <b>Object Orientation:</b> Object-Relational Database System, Table Inheritance, Object-Relational Mapping. <b>Spatial Data:</b> Geographic Data, Geometric Data.		
<b>#Exemplar/Case Studies</b>	Applications of advanced databases in real time environment.	

**\*Mapping of Course Outcomes for Unit VI**

CO5, CO6

**Learning Resources****Text Books :**

1. Silberschatz A., Korth H., Sudarshan S., "Database System Concepts", McGraw Hill Publishers, ISBN 0-07-120413-X, 6th edition
2. Connally T, Begg C., "Database Systems", Pearson Education, ISBN 81-7808-861-4
3. Pramod J. Sadalage and Martin Fowler, "NoSQL Distilled", Addison Wesley, ISBN-10: 0321826620, ISBN-13: 978-0321826626

**Reference Books :**

1. C J Date, "An Introduction to Database Systems", Addison-Wesley, ISBN: 0201144719
2. S.K.Singh, "Database Systems: Concepts, Design and Application", Pearson Education, ISBN 978-81-317-6092-5
3. Kristina Chodorow, Michael Dierolf, "MongoDB: The Definitive Guide", O'Reilly Publications, ISBN: 978-1-449-34468-9
4. Adam Fowler, "NoSQL For Dummies", John Wiley & Sons, ISBN-1118905628
5. Kevin Roebuck, "Storing and Managing Big Data - NoSQL, HADOOP and More", Emerepty Limited, ISBN: 1743045743, 9781743045749
6. Joy A. Kreibich, "Using SQLite", O'REILLY, ISBN: 13:978-93-5110-934-1
7. Ivan Bayross, "SQL, PL/SQL the Programming Language of Oracle", BPB Publications ISBN: 9788176569644, 9788176569644
8. Seema Acharya, "Demystifying NoSQL", Wiley Publications, ISBN: 9788126579969

**e-Books :**

1. SQL and Relational Theory
  - a. (How to Write Accurate SQL code), C.J. Date, O'REILLY Publication
2. SQL A Beginner's Guide, Andy Oppel, Robert Sheldon, McGraw Hill Publication

**MOOCs Courses Links:**

- <http://www.nptelvideos.com/lecture.php?id=6518>

**@ The CO-PO Mapping Matrix**

CO/ PO	PO1	PO2	PO3	PO4	PO5	PO6	PO7	PO8	PO9	PO 10	PO 11	PO 12
CO1	2	2	3	1	-	-	-	1	-	-	-	3
CO2	-	2	3	-	-	2	-	-	-	-	-	3
CO3	-	2	3	-	1	-	-	-	-	-	-	3
CO4	2	2	2	2	-	-	-	-	-	1	-	3
CO5	-	2	3	-	-	-	-	-	-	-	1	3
CO6	2	2	-	-	-	-	1	-	2	-	1	1

<b>Savitribai Phule Pune University</b> <b>Third Year of Computer Engineering (2019 Course)</b> <b>310242: Theory of Computation</b>		
<b>Teaching Scheme:</b> <b>Theory: 03 Hours/Week</b>	<b>Credit: 03</b>	<b>Examination Scheme:</b> <b>Mid-Sem (TH) : 30 Marks</b> <b>End-Sem (TH): 70 Marks</b>
<b>Prerequisites Courses:</b> Discrete Mathematics (210241)		
<b>Companion Course:</b> --		
<b>Course Objectives:</b> <ul style="list-style-type: none"> <li>To introduce the students to basics of Theory of Computation</li> <li>To study abstract computing models to provide a formal connection between algorithmic problem solving and the theory of languages</li> <li>To understand Grammar, Pushdown Automata and Turing Machine for language processing and algorithm design</li> <li>To learn about the theory of computability and complexity for algorithm design</li> </ul>		
<b>Course Outcomes:</b> After completion of the course, learners should be able to <b>CO1:</b> Understand formal language, translation logic, essentials of translation, alphabets, language representation and apply it to design Finite Automata and its variants <b>CO2:</b> Construct regular expression to present regular language and understand pumping lemma for RE <b>CO3:</b> Design Context Free Grammars and learn to simplify the grammar <b>CO4:</b> Construct Pushdown Automaton model for the Context Free Language <b>CO5:</b> Devise Turing Machine for the different requirements outlined by theoretical computer science <b>CO6:</b> Analyze different classes of problems, and study concepts of NP completeness		
Course Contents		
Unit I	Formal Language Theory and Finite Automata	07 Hours
<b>Finite Automata (FA):</b> An informal picture of FA, Finite State Machine (FSM), Language accepted by FA, Definition of Regular Language. <b>FA without output:</b> Deterministic and Nondeterministic FA (DFA and NFA), epsilon- NFA and inter-conversion. Minimization of DFAs. <b>FA with output:</b> Moore and Mealy machines -Definition, models, inter-conversion.		
#Exemplar/Case Studies	FSM for vending machine, spell checker	
*Mapping of Course Outcomes for Unit I	CO1	
Unit II	Regular Expressions (RE)	07 Hours
Introduction, Operators of RE, Precedence of operators, Algebraic laws for RE, Language to Regular Expressions, Equivalence of two REs. <b>Conversions:</b> RE to NFA, DFA, DFA to RE using Arden's theorem, Pumping Lemma for Regular languages, Closure and Decision properties of Regular languages. Myhill-Nerode theorem.		
#Exemplar/Case Studies	RE in text search and replace	

*Mapping of Course Outcomes for Unit II	CO2	
Unit III	Context Free Grammar (CFG) and Context Free Language(CFL)	07 Hours
Basic Elements of Grammar, Formal Definition of Context Free Grammar, Sentential form, Derivation and Derivation Tree/ Parse Tree, Context Free Language (CFL), Ambiguous Grammar, writing grammar for language. <b>Simplification of CFG:</b> Eliminating $\epsilon$ -productions, unit productions, useless production, and useless symbols. <b>Normal Forms:</b> Chomsky Normal Form, Greibach Normal Form, Pumping Lemma for CFG, Closure properties of CFL, Decision properties of CFL, Chomsky Hierarchy, Cock-Younger-Kasami Algorithm.		
#Exemplar/Case Studies	Parser, CFG for Palindromes, Parenthesis Match	
*Mapping of Course Outcomes for Unit III	CO3	
Unit IV	Pushdown Automata (PDA)	07 Hours
Introduction, Formal definition of PDA, Equivalence of Acceptance by Final State and Empty stack, Non-deterministic PDA (NPDA), PDA and Context Free Language, Equivalence of PDA and CFG, PDA vs CFLs. Deterministic CFLs.		
#Exemplar/Case Studies	Parsing and PDA: Top-Down Parsing, Bottom-up Parsing simulation showing use of PDA	
*Mapping of Course Outcomes for Unit IV	CO4	
Unit V	Turing Machines (TM)	07 Hours
Turing Machine Model, Formal definition of Turing Machines, Language Acceptability by Turing Machines, Design of TM, Description of TM, Techniques for TM Construction, Computing function with Turing Machine, Variants of Turing Machines, Halting Problem of TM, Halting vs Looping, A Turing-unrecognizable language, Reducibility, Recursion Theorem. The Model of Linear Bounded Automata.		
#Exemplar/Case Studies	Algorithms using Turing Machine	
*Mapping of Course Outcomes for Unit V	CO5	
Unit VI	Computability and Complexity Theory	07 Hours
<b>Computability Theory:</b> Decidable Problems and Un-decidable Problems, Church-Turing Thesis. <b>Reducibility:</b> Undecidable Problems that is recursively enumerable, A Simple Un-decidable problem. <b>Complexity Classes:</b> Time and Space Measures, The Class P, Examples of problems in P, The Class NP, Examples of problems in NP, P Problem Versus NP Problem, NP-completeness and NP-hard Problems.		
#Exemplar/Case Studies	Traveling salesman problem, Post Correspondence Problem (PCP)	
*Mapping of Course Outcomes for Unit VI	CO6	
Learning Resources		



**Text Books:**

1. John E. Hopcroft, Rajeev Motwani, Jeffrey D. Ullman, "Introduction to Automata Theory Languages and Computation", Addison-Wesley, ISBN 0-201-44124-1
2. Daniel Cohen, "Introduction to Computer Theory", Wiley & Sons, ISBN 97881265133454

**Reference Books:**

1. Sanjeev Arora and Boaz Barak, "Computational Complexity: A Modern Approach", Cambridge University Press, ISBN: 0521424267 97805214242643
2. John Martin, "Introduction to Languages and The Theory of Computation", 2nd Edition, McGrawHill Education, ISBN-13: 978-1-25-900558-9, ISBN-10: 1-25-900558-5
3. J. Carroll & D Long, "Theory of Finite Automata", Prentice Hall, ISBN 0-13-913708-45
4. Kavi Mahesh, "Theory of Computation: A Problem-Solving Approach", Wiley India, ISBN 1081265331106
5. Michael Sipser, "Introduction to the Theory of Computation", Cengage Learning, ISBN-13: 97811331878137
6. Vivek Kulkarni, "Theory of Computation", Oxford University Press, ISBN 0-19-808458

**e-Books :**

- <https://cglab.ca/~michiell/TheoryOfComputation/TheoryOfComputation.pdf>
- [https://www.cs.virginia.edu/~robins/Sipser\\_2006\\_Second\\_Edition\\_Problems.pdf](https://www.cs.virginia.edu/~robins/Sipser_2006_Second_Edition_Problems.pdf)
- [http://ce.sharif.edu/courses/94-95/1/ce414-2/resources/root/Text%20Books/Automata/John%20E.%20Hopcroft,%20Rajeev%20Motwani,%20Jeffrey%20D.%20Ullman-Introduction%20to%20Automata%20Theory,%20Languages,%20and%20Computations-Prentice%20Hall%20\(2006\).pdf](http://ce.sharif.edu/courses/94-95/1/ce414-2/resources/root/Text%20Books/Automata/John%20E.%20Hopcroft,%20Rajeev%20Motwani,%20Jeffrey%20D.%20Ullman-Introduction%20to%20Automata%20Theory,%20Languages,%20and%20Computations-Prentice%20Hall%20(2006).pdf)

**MOOCs Courses Links:**

- <https://nptel.ac.in/courses/106/104/106104148/>
- <https://nptel.ac.in/courses/106/104/106104028/>

**@ The CO-PO Mapping Matrix**

CO/ PO	PO1	PO2	PO3	PO4	PO5	PO 6	PO 7	PO 8	PO 9	PO 10	PO 11	PO 12
CO1	3	3	2	2	1	-	-	-	-	-	-	2
CO2	3	3	2	2	1	-	-	-	-	-	-	1
CO3	3	3	2	2	1	-	-	-	-	-	-	1
CO4	3	3	2	2	1	-	-	-	-	-	-	1
CO5	3	3	3	2	1	-	-	-	-	-	-	2
CO6	3	3	3	3	1	-	-	-	-	-	-	1

**Savitribai Phule Pune University****Third Year of Computer Engineering (2019 Course)**  
**310243: Systems Programming and Operating System**[Home](#)**Teaching Scheme:****Credit: 03****Examination Scheme:****Theory: 03****Mid-Sem (TH) : 30 Marks****Hours/Week****End-Sem (TH): 70 Marks****Prerequisites Courses:** Programming and Problem Solving (110005), Data Structures and Algorithms (210252), Principles of Programming Languages (210255), Microprocessor (210254)**Companion Course:** Laboratory Practice I (310248)**Course Objectives:**

- To get acquainted with the basics of System Programming
- To acquire knowledge of data structures used in the design of System Software
- To be familiar with the format of object modules, the functions of linking, relocation, and loading
- To comprehend the structures and functions of Operating Systems and process management.
- To deal with concurrency and deadlock in the Operating System
- To learn and understand memory management of Operating System

**Course Outcomes:**

On completion of the course, learners should be able to

**CO1:** Analyze and synthesize basic System Software and its functionality.**CO2:** Identify suitable data structures and Design & Implement various System Software**CO3:** Compare different loading schemes and analyze the performance of linker and loader**CO4:** Implement and Analyze the performance of process scheduling algorithms**CO5:** Identify the mechanism to deal with deadlock and concurrency issues**CO6:** Demonstrate memory organization and memory management policies**Course Contents**

<b>Unit I</b>	<b>Introduction</b>	<b>08 Hours</b>
Introduction to Systems Programming, Need of Systems Programming, Software Hierarchy, Types of software: system software and application software, Machine structure. <b>Evolution of components of Systems Programming:</b> Text Editors, Assembler, Macros, Compiler, Interpreter, Loader, Linker, Debugger, Device Drivers, Operating System. <b>Elements of Assembly Language Programming:</b> Assembly Language statements, Benefits of Assembly Language, A simple Assembly scheme, Pass Structure of Assembler. <b>Design of two pass Assembler:</b> Processing of declaration statements, Assembler Directives and imperative statements, Advanced Assembler Directives, Intermediate code forms, Pass I and Pass II of two pass Assembler.		
<b>#Exemplar/Case Studies</b>	Study of Debugging tools like GDB	
<b>*Mapping of Course Outcomes for Unit I</b>	CO1, CO2, CO3	
<b>Unit II</b>	<b>Macro Processor and Compilers</b>	<b>06 Hours</b>
Introduction, <b>Features of a Macro facility:</b> Macro instruction arguments, Conditional Macro expansion, Macro calls within Macros, Macro instructions, Defining Macro, Design of two pass Macro processor, Concept of single pass Macro processor. <b>Introduction to Compilers:</b> Phases of Compiler with one example, Comparison of Compiler and Interpreter.		

#Exemplar/Case Studies	GNU M4 Macro Processor	
*Mapping of Course Outcomes for Unit II	CO1, CO2, CO3	
Unit III	Linkers and Loaders	07 Hours
Introduction, <b>Loader schemes:</b> Compile and Go, General Loader Scheme, Absolute Loaders, Subroutine Linkages, Relocating Loaders, Direct linking Loaders, Overlay structure, Design of an Absolute Loader, Design of Direct linking Loader, Self-relocating programs, Static and Dynamic linking.		
#Exemplar/Case Studies	Study the concepts of Class loading in Java.	
*Mapping of Course Outcomes for Unit III	CO1, CO2, CO3	
Unit IV	Operating System (OS)	07 Hours
<b>Introduction:</b> Evolution of OS, Operating System Services, Functions of Operating System. <b>Process Management:</b> Process, Process States: 5 and 7 state model, Process control block, Threads, Thread lifecycle, Multithreading Model, Process control system calls. <b>Process Scheduling:</b> Uni-processor Scheduling, Scheduling: Preemptive, Non-preemptive, Long-term, Medium-term, Short term scheduling. <b>Scheduling Algorithms:</b> FCFS, SJF, RR, and Priority.		
#Exemplar/Case Studies	Process management in Linux /Windows/Android Readers-Writers problem	
*Mapping of Course Outcomes for Unit IV	CO4	
Unit V	Synchronization and Concurrency Control	07 Hours
<b>Concurrency:</b> Principle and issues with Concurrency, Mutual Exclusion, Hardware approach, Software approach, Semaphore, Mutex and monitor, Reader writer problem, Producer Consumer problem, Dining Philosopher problem. <b>Deadlocks:</b> Principle of Deadlock, Deadlock prevention, Deadlock avoidance, Deadlock detection, Deadlock recovery.		
#Exemplar/Case Studies	Concurrency Mechanism: Unix/Linux/Windows.	
*Mapping of Course Outcomes for Unit V	CO5	
Unit VI	Memory Management	07 Hours
<b>Introduction:</b> Memory Management concepts, Memory Management requirements. <b>Memory Partitioning:</b> Fixed Partitioning, Dynamic Partitioning, Buddy Systems Fragmentation, Paging, Segmentation, Address translation. <b>Placement Strategies:</b> First Fit, Best Fit, Next Fit and Worst Fit. <b>Virtual Memory (VM):</b> Concepts, Swapping, VM with Paging, Page Table Structure, Inverted Page Table, Translation Look aside Buffer, Page Size, VM with Segmentation, VM with Combined paging and segmentation. <b>Page Replacement Policies:</b> First In First Out (FIFO), Last Recently Used(LRU), Optimal, Thrashing.		
#Exemplar/Case Studies	Memory management in Linux /Windows/Android	

<b>*Mapping of Course Outcomes for Unit VI</b>	CO6
--	-----

### Learning Resources

#### Text Books:

1. John Donovan, "Systems Programming", McGraw Hill, ISBN 978-0-07-460482-3
2. Dhamdhere D., "Systems Programming and Operating Systems", McGraw Hill, ISBN 0 - 07 - 463579 - 4
3. Silberschatz, Galvin, Gagne, "Operating System Principles", 9<sup>th</sup> Edition, Wiley, ISBN 978- 1-118-06333-0

#### Reference Books:

1. Leland Beck, "System Software: An Introduction to Systems Programming", Pearson
2. John R. Levine, Tony Mason, Doug Brown, "Lex & Yacc", 1st Edition, O'REILLY, ISBN 81-7366-062-X
3. Alfred V. Aho, Ravi Sethi, Reffrey D. Ullman, "Compilers Principles, Techniques, and Tools", Addison Wesley, ISBN 981-235-885-4

#### e-Books :

- <https://www.elsevier.com/books/systems-programming/anthony/978-0-12-800729-7>
- <https://www.kobo.com/us/en/ebook/linux-system-programming-1>
- <https://www.ebooks.com/en-us/subjects/computers-operating-systems-ebooks/279/>
- <https://www.e-booksdirectory.com/details.php?ebook=9907>

#### MOOCs Courses Links:

- <https://www.udacity.com/course/introduction-to-operating-systems--ud923>
- nptel video lecture link: <https://nptel.ac.in/courses/106/105/106105214/>
- <https://www.edx.org/course/computer-hardware-and-operating-systems>
- [https://onlinecourses.nptel.ac.in/noc19\\_cs50/preview](https://onlinecourses.nptel.ac.in/noc19_cs50/preview)
- <https://www.udemy.com/course/system-programming/>

### @ The CO-PO Mapping Matrix

CO/ PO	PO1	PO2	PO 3	PO4	PO 5	PO6	PO7	PO8	PO9	PO10	PO11	PO12
CO1	2	2	2	1	-	-	-	-	-	-	-	-
CO2	2	2	1	2	-	-	-	-	-	-	-	-
CO3	2	2	1	1	-	-	-	-	-	-	-	-
CO4	2	1	2	1	-	-	-	-	-	-	-	1
CO5	2	2	1	2	-	-	-	-	-	-	-	1
CO6	2	1	2	1	-	-	-	-	-	-	-	1

Savitribai Phule Pune University		
Third Year of Computer Engineering (2019 Course)		
310244: Computer Networks and Security		
Teaching Scheme: Theory: 03 Hours/Week	Credit: 03	Examination Scheme: Mid-Sem (TH) : 30 Marks End-Sem (TH): 70 Marks
Prerequisites Courses: Discrete Mathematics (210241)		
Companion Course: Computer Networks and Security Laboratory (310247)		
Course Objectives:		
<ul style="list-style-type: none"><li>• To understand the fundamental concepts of networking standards, protocols and technologies</li><li>• To learn different techniques for framing, error control, flow control and routing</li><li>• To learn different layer protocols in the protocol stacks</li><li>• To understand modern network architectures with respect to design and performance</li><li>• To learn the fundamental concepts of Network Security</li></ul>		
Course Outcomes:		
On completion of the course, learners should be able to		
CO1: Summarize fundamental concepts of Computer Networks, architectures, protocols and technologies		
CO2: Illustrate the working and functions of data link layer		
CO3: Analyze the working of different routing protocols and mechanisms		
CO4: Implement client-server applications using sockets		
CO5: Illustrate role of application layer with its protocols, client-server architectures		
CO6: Comprehend the basics of Network Security		
Course Contents		
Unit I	Introduction To Computer Networks	06 Hours
Definition, <b>Types of Networks:</b> Local area networks (LAN), Metropolitan area networks (MAN), Wide area networks (WAN), Wireless networks, Networks Software, Protocol, Design issues for the Network layers. <b>Network Models:</b> The OSI Reference Model, TCP/IP Model, Network Topologies, Types of Transmission Medium. <b>Network Architectures:</b> Client-Server, Peer To Peer, Hybrid. <b>Network Devices:</b> Bridge, Switch, Router, Gateway, Access Point. <b>Line Coding Schemes:</b> Manchester and Differential Manchester Encodings, Frequency Hopping (FHSS) and Direct Sequence Spread Spectrum (DSSS).		
#Exemplar/Case Studies	Study of Campus wide networking.	
*Mapping of Course Outcomes for Unit I	CO1	
Unit II	Data Link Layer	08 Hours
Introduction, functions. <b>Design Issues:</b> Services to Network Layer, Framing. <b>ARQ strategies:</b> Error detection and correction, Parity Bits, Hamming Codes (11/12-bits) and CRC. <b>Flow Control Protocols:</b> Unrestricted Simplex, Stop and Wait, Sliding Window Protocol. <b>WAN Connectivity:</b> PPP and HDLC. <b>MAC Sub layer:</b> Multiple Access Protocols: Pure and Slotted ALOHA, CSMA, WDMA, CSMA/CD, CSMA/CA, Binary Exponential Back-off algorithm, Introduction to Ethernet IEEE 802.3, IEEE 802.11 a/b/g/n, IEEE 802.15 and IEEE 802.16 Standards.		
#Exemplar/Case Studies	Demonstration of DLL protocols on Simulator	

*Mapping of Course Outcomes for Unit II	CO2	
Unit III	Network Layer	08 Hours
<b>Introduction:</b> Functions of Network layer. <b>Switching Techniques:</b> Circuit switching, Message Switching, Packet Switching. <b>IP Protocol:</b> Classes of IP (Network addressing), IPv4, IPv6, Network Address Translation, Sub-netting, CIDR. <b>Network layer Protocols:</b> ARP, RARP, ICMP, IGMP. <b>Network Routing and Algorithms:</b> Static Routing, Dynamic Routing, Distance Vector Routing, Link State Routing, Path Vector. <b>Routing Protocols:</b> RIP, OSPF, BGP, MPLS. <b>Routing in MANET:</b> AODV, DSR, Mobile IP.		
#Exemplar/Case Studies	Demonstration of Routing Protocols on simulator.	
*Mapping of Course Outcomes for Unit III	CO3	
Unit IV	Transport Layer	07 Hours
Process to Process Delivery, Services, Socket Programming. <b>Elements of Transport Layer Protocols:</b> Addressing, Connection establishment, Connection release, Flow control and buffering, Multiplexing, Congestion Control. <b>Transport Layer Protocols:</b> TCP and UDP, SCTP, RTP, Congestion control and Quality of Service (QoS), Differentiated services, TCP and UDP for Wireless networks.		
#Exemplar/Case Studies	Demonstration of Transport layer protocols on Simulator.	
*Mapping of Course Outcomes for Unit IV	CO4	
Unit V	Application Layer	06 Hours
Introduction, Web and HTTP, Web Caching, DNS, Email: SMTP, MIME, POP3, Webmail, FTP, TELNET, DHCP, SNMP.		
#Exemplar/Case Studies	Study of Application Layer protocols using network protocol analyzer. e.g. Wireshark	
*Mapping of Course Outcomes for Unit V	CO5	
Unit VI	Security	07 Hours
Introduction, Security services, Need of Security, Key Principles of Security, Threats and Vulnerabilities, Types of Attacks, ITU-T X.800 Security Architecture for OSI, Security Policy and mechanisms, Operational Model of Network Security, Symmetric and Asymmetric Key Cryptography. Security in Network, Transport and Application: Introduction of IPSec, SSL, HTTPS, S/MIME, Overview of IDS and Firewalls.		
#Exemplar/Case Studies	Study of security protocols in Network, Transport and Application Layer using network protocol analyzer. Wireshark	
*Mapping of Course Outcomes for Unit VI	CO6	
Learning Resources		
Text Books :		
1. Fourauzan B., "Data Communications and Networking", 5 <sup>th</sup> Edition, TataMcGraw-Hill, Publications, ISBN:0-07 – 058408 – 7		
2. Andrew S. Tanenbaum, “Computer Networks”, 5th Edition, Pearson India, 2012.		



**Reference Books :**

1. Kurose, Ross, “Computer Networking a Top Down Approach Featuring the Internet”, Pearson, ISBN-10: 0132856204
2. L. Peterson and B. Davie, “Computer Networks: A Systems Approach”, 5th Edition, Morgan-Kaufmann, 2012.
3. Douglas E. Comer & M.S Narayanan, “Computer Network & Internet”, Pearson Education
4. William Stallings, “Cryptography and Network Security: Principles and Practice”, 4th Edition
5. Pachghare V. K., “Cryptography and Information Security”, 3<sup>rd</sup> Edition, PHI,

**e-Books :**

- <https://people.cs.clemson.edu/~jmarty/courses/kurose/KuroseCh1-2.pdf>
- <http://eti2506.elimu.net/Introduction/Books/Data Communications and Networking By Behrouz A.Forouzan.pdf>
- <http://intronetworks.cs.luc.edu/current/ComputerNetworks.pdf>
- [https://www.tutorialspoint.com/data\\_communication\\_computer\\_network/data\\_communication\\_on\\_computer\\_network\\_tutorial.pdf](https://www.tutorialspoint.com/data_communication_computer_network/data_communication_on_computer_network_tutorial.pdf)

**Case Study:**

- <https://slideplayer.com/slide/6106945>
- <http://www.worldcolleges.info/sites/default/files/Cisco - Ccie Fundamental - Network Design And Case Studies.PDF>
- [http://vlabs.iitb.ac.in/vlabs-dev/labs\\_local/computer-networks/labs/explist.php](http://vlabs.iitb.ac.in/vlabs-dev/labs_local/computer-networks/labs/explist.php)

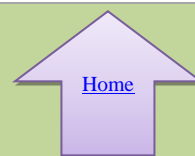
**MOOCs Courses link:**

- [nptel.ac.in/courses/106/105/106105183](https://nptel.ac.in/courses/106/105/106105183)
- [nptel.ac.in/courses/106/105/106105080](https://nptel.ac.in/courses/106/105/106105080)
- [nptel.ac.in/courses/106/105/106105081](https://nptel.ac.in/courses/106/105/106105081)
- [nptel.ac.in/courses/106/106/106106091](https://nptel.ac.in/courses/106/106/106106091)
- [nptel.ac.in/courses/106/105/106105031](https://nptel.ac.in/courses/106/105/106105031)
- <https://www.mooc-list.com/tags/computer-networking>
- <https://www.coursera.org/courses?query=computer%20network>

**@ The CO-PO Mapping Matrix**

CO/ PO	PO1	PO2	PO3	PO4	PO5	PO6	PO7	PO8	PO9	PO10	PO11	PO12
CO1	1	-	1	2	2	1	-	-	-	-	1	1
CO2	1	1	1	1	1	-	1	-	-	1	-	-
CO3	3	1	2	1	2	-	-	-	-	-	-	1
CO4	1	2	1	2	2	-	-	-	1	-	1	1
CO5	1	3	-	-	1	-	1	1	-	-	-	-
CO6	1	-	2	1	-	1	-	-	-	-	-	1

**Savitribai Phule Pune University**  
**Third Year of Computer Engineering (2019 Course)**  
**Elective I**



**310245(A): Internet of Things and Embedded Systems**

<b>Teaching Scheme:</b> <b>Theory: 03</b> <b>Hours/Week</b>	<b>Credit: 03</b>	<b>Examination Scheme:</b> <b>Mid-Sem (TH) : 30 Marks</b> <b>End-Sem (TH): 70 Marks</b>
---	-------------------	---

**Prerequisites Courses:** Digital Electronics and Logic Design (210245)

**Companion Course:** Laboratory Practice I (310248)

**Course Objectives:**

- To understand fundamentals of Internet of Things (IoT) and Embedded Systems
- To learn advances in Embedded Systems and IoT
- To learn methodologies for IoT application development
- To learn the IoT protocols, cloud platforms and security issues in IoT
- To learn real world application scenarios of IoT along with its societal and economic impact using case studies and real time examples

**Course Outcomes:**

On completion of the course, learners should be able to

- CO1:** Understand the fundamentals and need of Embedded Systems for the Internet of Things  
**CO2:** Apply IoT enabling technologies for developing IoT systems  
**CO3:** Apply design methodology for designing and implementing IoT applications  
**CO4:** Analyze IoT protocols for making IoT devices communication  
**CO5:** Design cloud based IoT systems  
**CO6:** Design and Develop secured IoT applications

**Course Contents**

<b>Unit I</b>	<b>Introduction to Embedded Systems</b>	<b>07 Hours</b>
Definition, Characteristics of Embedded System, Real time systems, Real time tasks. <b>Processor basics:</b> General Processors in Computer Vs Embedded Processors, Microcontrollers, Microcontroller Properties, Components of Microcontrollers, System-On-Chip and its examples, Components of Embedded Systems, Introduction to embedded processor.		
<b>#Exemplar/Case Studies</b>	Installation of Real Time Operating System	
<b>*Mapping of Course Outcomes for Unit I</b>	CO1,CO2	
<b>Unit II</b>	<b>Internet of Things : Concepts</b>	<b>07 Hours</b>
<b>Introduction to Internet of Things (IoT):</b> Definition, Characteristics of IoT, Vision, Trends in Adoption of IoT, IoT Devices, IoT Devices Vs Computers, Societal Benefits of IoT, Technical Building Blocks. <b>Physical Design of IoT:</b> Things in IoT, Interoperability of IoT Devices, Sensors and Actuators, Need of Analog / Digital Conversion. <b>Logical Design of IoT:</b> IoT functional blocks, IoT enabling technologies, IoT levels and deployment templates, Applications in IoT.		
<b>#Exemplar/Case Studies</b>	Exemplary device: Raspberry Pi / Arduino: Programming: Arduino IDE/ Python, Interfacing. Other IoT Devices.	
<b>*Mapping of Course Outcomes for Unit II</b>	CO1,CO2	
<b>Unit III</b>	<b>IoT: Design Methodology</b>	<b>07 Hours</b>
<b>IoT Design Methodology:</b> Steps, Basics of IoT Networking, Networking Components, Internet		

Structure, Connectivity Technologies, IoT Communication Models and IoT Communication APIs, Sensor Networks, Four pillars of IoT: M2M, SCADA, WSN, RFID.		
#Exemplar/Case Studies	Home Automation using IoT communication models and IoT Communication APIs.	
*Mapping of Course Outcomes for Unit III	CO3,CO4	
Unit IV	IoT Protocols	07 Hours
Protocol Standardization for IoT, M2M and WSN Protocols, RFID Protocol, Modbus Protocol, Zigbee Architecture. <b>IP based Protocols:</b> MQTT (Secure), 6LoWPAN, LoRa.		
#Exemplar/Case Studies	LoRa based Smart Irrigation System.	
*Mapping of Course Outcomes for Unit IV	CO4,CO5	
Unit V	Cloud Platforms for IoT	07 Hours
Software Defined Networking, Introduction to Cloud Storage Models, Communication API. <b>WAMP:</b> Auto Bahn for IoT, Xively Cloud for IoT. <b>Python Web Application Framework:</b> Django Architecture and application development with Django, Amazon Web Services for IoT, Sky Net IoT Messaging Platform, RESTful Web Service, GRPC,SOAP.		
#Exemplar/Case Studies	Smart parking, Forest fire detection	
*Mapping of Course Outcomes for Unit V	CO4, CO5	
Unit VI	Security in IoT	07 Hours
Introduction, Vulnerabilities of IoT, Security Requirements, Challenges for Secure IoT, Threat Modeling. <b>Key elements of IoT Security:</b> Identity establishment, Access control, Data and message security, Non-repudiation and availability, Security model for IoT, Challenges in designing IOT applications, Lightweight cryptography.		
#Exemplar/Case Studies	Home Intrusion Detection	
*Mapping of Course Outcomes for Unit VI	CO2, CO6	
Learning Resources		
Text Books:		
<div>1. Arshdeep Bahga, Vijay Madisetti, “Internet of Things – A hands-on Approach”, Universities Press, ISBN: 0: 0996025510, 13: 978-0996025515</div> <div>2. Olivier Hersent, David Boswarthick, Omar Elloumi, “The Internet of Things: Key Applications and Protocols”, 2nd Edition, Wiley Publication, ISBN: 978-1-119-99435-0</div>		
Reference Books:		
<div>1. Dawoud Shenouda Dawoud, Peter Dawoud, “Microcontroller and Smart Home Networks”, ISBN: 9788770221566, e-ISBN: 9788770221559</div> <div>2. Charles Crowell, “IoT-Internet of Things for Beginners: An Easy-to-Understand Introduction to IoT”,ISBN-13 : 979-8613100194</div> <div>3. David Hanes, Gonzalo Salgueiro, Robert Barton, Jerome Henry, “IoT Fundamentals: Networking Technologies, Protocols, and Use Cases for the Internet of Things”, Cisco Press,ISBN-13: 978-1-58714-456-1 ISBN-10: 1-58714-456-5</div> <div>4. David Etter, “IoT Security: Practical guide book”, amazon kindle Page numbers, source ISBN: 1540335011.</div> <div>5. Brian Russell, Drew Van Duren, “Practical Internet of Things Security”, Second Edition,</div>		

Packt Publishing, ISBN: 9781788625821

6. Dr. Shiram K Vasudevan, Abhishek S Nagarajan, RMD Sundaram, "Internet of Things", Wiley publication, 2nd Edition, ISBN: 9789388991018

**e-Books :**

- <https://www.iotforall.com/ebooks/an-introduction-to-iot>
- <https://www.qorvo.com/design-hub/ebooks/internet-of-things-for-dummies>

**MOOCs Courses link**

- <https://nptel.ac.in/courses/106/105/106105166/>
- <https://www.udemy.com/course/a-complete-course-on-an-iot-system-design-and-development/>
- <https://www.coursera.org/learn/iot>
- <https://nptel.ac.in/courses/108/108/108108098/>

**@ The CO-PO Mapping Matrix**

CO/ PO	PO1	PO2	PO3	PO4	PO5	PO6	PO7	PO8	PO9	PO10	PO11	PO12
CO1	3	1	1	2	-	-	-	-	1	-	1	-
CO2	3	2	1	2	1	-	-	-	-	-	-	-
CO3	2	3	3	3	2	3	-	-	2	-	1	-
CO4	1	2	2	2	3	3	-	-	2	1	2	2
CO5	2	2	2	3	3	3	-	-	2	1	2	2
CO6	2	2	1	2	2	2	-	1	1	-	1	1

**Savitribai Phule Pune University**  
**Third Year of Computer Engineering (2019 Course)**  
**Elective I**



**310245(B): Human Computer Interface**

**Teaching Scheme:**  
**Theory: 03**  
**Hours/Week**

**Credit: 03**

**Examination Scheme:**

**Mid-Sem (TH) : 30 Marks**

**End-Sem (TH): 70 Marks**

**Prerequisites Courses:** Computer Graphics (210244), Software Engineering (210253)

**Companion Course:** Laboratory Practice I (310248)

**Course Objectives:**

- To understand the importance of HCI design process in software development
- To learn fundamental aspects of designing and implementing user interfaces
- To study HCI with technical, cognitive and functional perspectives
- To acquire knowledge about variety of effective human-computer-interactions
- To co-evaluate the technology with respect to adapting changing user requirements in interacting with computer

**Course Outcomes:**

On completion of the course, learners should be able to

**CO1:** Design effective Human-Computer-Interfaces for all kinds of users

**CO2:** Apply and analyze the user-interface with respect to golden rules of interface

**CO3:** Analyze and evaluate the effectiveness of a user-interface design

**CO4:** Implement the interactive designs for feasible data search and retrieval

**CO5:** Analyze the scope of HCI in various paradigms like ubiquitous computing, virtual reality ,multi-media, World wide web related environments

**CO6:** Analyze and identify user models, user support, and stakeholder requirements of HCI systems

**Course Contents**

**Unit I**

**Introduction and Foundation of HCI**

**07 Hours**

**Foundation:** Human Memory. **Thinking:** Reasoning and Problem Solving, Emotion, Individual Difference, Psychology and design of Interactive systems, The Computer-Text Entry Device, Positioning, Pointing, Display devices, Devices for virtual reality and 3D Interaction, The Interactions-Models of Interaction, Frameworks and HCI, Ergonomics, Interaction styles, Ergonomics, Elements of WIMP Interface, Interactivity, Measurable Human Factors, The context of Interaction. **Importance of User Interface:** Defining user Interface, Brief History of Human-Computer Interface, Good and Poor Design- Importance of good design.

**#Exemplar/Case Studies**

Paper prototype – Design elements of GUI

**\*Mapping of Course Outcomes for Unit I**

CO1,CO6

**Unit II**

**Human Perspective in Interaction Design Process**

**07 Hours**

**Know your user/client:** Understanding how people interact with computers, Important human characteristics in Design, Human considerations in design of Business systems, Human Interaction speeds, Performance versus Preference, Methods of gaining an understanding of users, Miller's Law.

**Design Guidelines:** Navigating the interface, Organizing the display, Getting user's attention, Facilitating data entry. **Principles:** Determine user's skill level, Identify the tasks, Choose an

interaction style, Natural Language, Eight Golden rules of Interface design, Prevent errors, Ensuring Human control while increasing automation. <b>Theories:</b> Design-by-level, Stages of action, Consistency, Contextual Theories, Dynamic theories.		
#Exemplar/Case Studies	Registration form design.	
*Mapping of Course Outcomes for Unit II	CO1,CO2	
<b>Unit III</b>	<b>Interaction Styles and HCI in Software Process</b>	<b>07 Hours</b>
Design, Process of Interaction Design. <b>Interaction styles:</b> Command line, Menu Selection, Form fill-in, Direct Manipulation. <b>Graphical User Interface:</b> Popularity of Graphics, Concept of direct manipulation, Advantages, Disadvantages and characteristics of Graphical user interface. <b>Web User Interface:</b> Popularity and Characteristics, Merging of Graphical business systems and the Web- Characteristics of Intranet versus Internet, Web page versus application design, Principles for user interface design, Software life cycle, Usability Engineering, Iterative design and prototyping, Design Rationale.		
#Exemplar/Case Studies	Comparison - GUI and Web design with a real time example.	
*Mapping of Course Outcomes for Unit III	CO1,CO3,CO5	
<b>Unit IV</b>	<b>Usability Evaluation and Universal Design</b>	<b>07 Hours</b>
<b>User interface design process:</b> Designing for People: Seven commandments, Usability Assessment in the Design process, Common Usability problems, Practical and Objective measures of Usability, Formative and Summative evaluation, Usability specifications for evaluation, Analytic methods, Model based analysis, GOMS model, Empirical methods, Field studies, Usability testing in Laboratory, Controlled experiments, Heuristic Evaluation, Cognitive Walkthrough. <b>Evaluation framework:</b> Paradigms and techniques, DECIDE: a framework to guide evaluation, Universal design principles, Multi-modal interaction, Designing for diversity.		
#Exemplar/Case Studies	GOMS model - Adding items to a cart of e-shopping website.	
*Mapping of Course Outcomes for Unit IV	CO1,CO3	
<b>Unit V</b>	<b>HCI Paradigms</b>	<b>07 Hours</b>
<b>Paradigms for Interaction:</b> Time sharing, Video display units, Programming toolkits, Personal computing, The metaphor, Direct manipulation, Hypertext, Computer-supported cooperative work, Agent based interfaces. <b>Ubiquitous Computing:</b> Sensor-based and context-aware interaction, Data Integrity versus Data immunity, Handling missing data, Data entry and fudge ability, Auditing versus Editing, Retrieval in Physical World, Retrieval in Digital world, Constrained Natural Language output, Five stage search framework, Dynamic queries and faceted search, The social aspects of search. <b>Pattern Recognition:</b> Introduction, Examples, Role of Machine Learning, Pattern Recognition Process, Pattern Recognition in HCI.		
#Exemplar/Case Studies	Interface Design- Pattern gesture recognition	
*Mapping of Course Outcomes for Unit V	CO1,CO3,CO4	
<b>Unit VI</b>	<b>HCI for Mobile and Handheld devices</b>	<b>07 Hours</b>
<b>Designing for Mobile and other devices:</b> Anatomy of a Mobile app, Mobile form factors, Handheld format apps, Tablet format apps, Mini-tablet format apps, Mobile Navigation, Content, and control idioms- browse controls, Navigation and toolbars, Drawers, Tap-to-reveal and direct manipulation, Searching, Sorting and Filtering, Welcome and help screens, Multi-touch gestures,		



Inter-app integration, Android Accessibility Guidelines.

**Other devices:** Designing for kiosks, Designing for 10-foot interfaces, Designing for automotive interfaces, Designing for audible interfaces.

<b>#Exemplar/Case Studies</b>	GUI in Python Enlist and evaluate handled devices
<b>*Mapping of Course Outcomes for Unit VI</b>	CO3,CO5,CO6

### Learning Resources

#### Text Books:

1. Alan J. Dix, Janet Finlay, Russell Beale, "Human Computer Interaction", Pearson Education, 3rd Edition, 2004, ISBN 81-297-0409-9
2. Jenny Preece, Rogers, Sharp, "Interaction Design-beyond human-computer interaction", WILEY-INDIA, ISBN 81-265-0393-9
3. Ben Shneiderman, Catherine Plaisant, Maxine Cohen, Steven Jacobs, "Designing the User Interface: Strategies for Effective Human- Computer Interaction", 6<sup>th</sup> Edition, Pearson Education Limited, ISBN 987-1-292-03701-1.

#### Reference Books :

1. Alan Cooper, Robert Reiman, David Cronin, Christopher Noessel, "About Face: The Essentials of Interaction Design", 4<sup>th</sup> edition, WILEY, ISBN 978-1-118-76658-3
2. Mary Beth Rosson and John M. Carroll, "Usability Engineering: Scenario-Based Development of Human-Computer Interaction", Morgan Kaufmann Publishers, ISBN 978-1-558-60712-5
3. Wibert O. Galitz, "The Essential Guide to user Interface Design", WILEY India, ISBN: 978-1-265-0280-6
4. Jenifer Tidwell, "Designing Interfaces", O'REILLY, ISBN: 978-1-449-37970-4
5. Julie A. Jacko (Ed), "The Human-Computer Interaction Handbook", 3rd edition, CRC Press, 2012
6. Zou J., Nagy G. (2006) "Human-Computer Interaction for Complex Pattern Recognition Problems"
7. Basu M., Ho T.K. (eds) "Data Complexity in Pattern Recognition. Advanced Information and Knowledge Processing", Springer, London

#### e-Books :

- [http://www.37steps.com/data/pdf/PRIntro\\_medium.pdf](http://www.37steps.com/data/pdf/PRIntro_medium.pdf)
- [https://www.ecse.rpi.edu/~nagy/PDF\\_chrono/2005\\_Zou\\_Nagy\\_complexity\\_05.pdf](https://www.ecse.rpi.edu/~nagy/PDF_chrono/2005_Zou_Nagy_complexity_05.pdf)
- <https://www.raywenderlich.com/240-android-accessibility-tutorial-getting-started>

#### MOOCs Courses link

- <https://www.edx.org/course/human-computer-interaction-i-fundamentals-design-p>
- <https://www.edx.org/course/human-computer-interaction-ii-cognition-context-cu>

### @ The CO-PO Mapping Matrix

CO/ PO	PO1	PO2	PO3	PO4	PO5	PO6	PO7	PO8	PO9	PO10	PO11	PO12
CO1	1	3	2	1	1	1	-	-	1	1	3	1
CO2	2	2	-	1	-	-	-	2	1	-	-	-
CO3	-	1	2	3	-	1	-	1	-	-	1	-
CO4	-	-	-	2	3	1	-	-	1	-	-	-
CO5	3	2	2	-	2	2	2	-	-	2	2	3
CO6	-	1	2	1	2	3	-	1	-	-	-	2

**Savitribai Phule Pune University**  
**Third Year of Computer Engineering (2019 Course)**  
**Elective I**  
**310245(C): Distributed Systems**



<b>Teaching Scheme:</b> <b>Theory: 03</b> <b>Hours/Week</b>	<b>Credit: 03</b>	<b>Examination Scheme:</b> <b>Mid-Sem (TH) : 30 Marks</b> <b>End-Sem (TH): 70 Marks</b>
---	-------------------	---

**Prerequisites Courses:** Computer Networks and Security(310244)

**Companion Course:** Laboratory Practice I (310248)

**Course Objectives:**

- To learn the fundamentals of Distributed Systems
- To learn types of communication and synchronization in Distributed Systems
- To acquaint with the Distributed File Systems
- To understand consistency and replication in Distributed Systems
- To understand the fault tolerance based Distributed Systems

**Course Outcomes:**

On completion of the course, learners should be able to

- CO1:** Analyze Distributed Systems types and architectural styles  
**CO2:** Implement communication mechanism in Distributed Systems  
**CO3:** Implement the synchronization algorithms in Distributed System applications  
**CO4:** Develop the components of Distributed File System  
**CO5:** Apply replication techniques and consistency model in Distributed Systems  
**CO6:** Build fault tolerant Distributed Systems

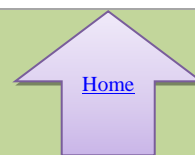
**Course Contents**

<b>Unit I</b>	<b>Introduction</b>	<b>07 Hours</b>
Defining Distributed Systems, Characteristics, Middleware and Distributed Systems. <b>Design goals:</b> Supporting resource sharing, Making distribution transparent, Open, Scalable, Pitfalls. <b>Types of Distributed Systems:</b> High Performance Distributed Computing, Distributed Information Systems, Pervasive Systems. <b>Architectural styles:</b> Layered architectures, Object based architectures, Publish Subscribe architectures. <b>Middleware organization:</b> Wrappers, Interceptors, Modifiable middleware. <b>System architecture:</b> Centralized, Decentralized, Hybrid, Example architectures – Network File System, Web.		
<b>#Exemplar/Case Studies</b>	Case Study of Middleware System that includes Design, Architecture and Application.	
<b>*Mapping of Course Outcomes for Unit I</b>	CO1	
<b>Unit II</b>	<b>Communication</b>	<b>07 Hours</b>
<b>Introduction:</b> Layered Protocols, Types of Communication, Remote Procedural Call- Basic RPC Operation, Parameter Passing, RPC-based application support, Variations on RPC, Example: DCE RPC, Remote Method Invocation. <b>Message Oriented Communication:</b> Simple Transient Messaging with Sockets, Advanced Transient Messaging, Message Oriented Persistent Communication, Examples. <b>Multicast Communication:</b> Application Level Tree-Based Multicasting, Flooding-Based Multicasting, Gossip-Based Data Dissemination.		
<b>#Exemplar/Case Studies</b>	Apache Kafka Distributed Event Streaming Platform, gRPC Open Source RPC Framework	
<b>*Mapping of Course</b>	CO2	

<b>Outcomes for Unit II</b>		
<b>Unit III</b>	<b>Synchronization</b>	<b>07 Hours</b>
<b>Clock Synchronization:</b> Physical Clocks, Clock Synchronization Algorithms. <b>Logical Clocks</b> – Lamport’s Logical clocks, Vector Clocks. <b>Mutual Exclusion:</b> Overview, Centralized Algorithm, Distributed Algorithm, Token-Ring Algorithm, Decentralized Algorithm. <b>Election Algorithms:</b> Bully Algorithm, Ring Algorithm. <b>Location Systems:</b> GPS, Logical Positioning of nodes, Distributed Event Matching. <b>Gossip-Based Contribution:</b> Aggregation, A Peer-Sampling Service, Gossip-Based Overlay Construction.		
<b>#Exemplar/Case Studies</b>	Design Time Synchronization Mechanism in Distributed Gaming	
<b>*Mapping of Course Outcomes for Unit III</b>	CO3	
<b>Unit IV</b>	<b>Naming and Distributed File Systems</b>	<b>07 Hours</b>
Names, Identifiers, Addresses, Flat Naming, Structured Naming, Attributed Based Naming, Introduction to Distributed File Systems, File Service Architecture. <b>Case study:</b> Suns Network file System, Andrew File System.		
<b>#Exemplar/Case Studies</b>	Study of Google File System	
<b>*Mapping of Course Outcomes for Unit IV</b>	CO4	
<b>Unit V</b>	<b>Consistency and Replication</b>	<b>07 Hours</b>
<b>Introduction:</b> Reasons for Replication, Replication as Scaling Technique. <b>Data-Centric Consistency Models:</b> Continuous Consistency, Consistent Ordering of Operations. <b>Client-Centric Consistency Models:</b> Eventual Consistency, Monotonic Reads, Monotonic Writes, Read Your Writes, Writes Follow Reads. <b>Replica Management:</b> Finding the best server location, Content Replication and Placement, Content Distribution, Managing Replicated Objects. <b>Consistency Protocols:</b> Continuous Consistency, Sequential Consistency, Cache Coherence Protocols, Example: Caching, and Replication in the web.		
<b>#Exemplar/Case Studies</b>	Study of HDFS Architecture for Data Replication	
<b>*Mapping of Course Outcomes for Unit V</b>	CO5	
<b>Unit VI</b>	<b>Fault Tolerance</b>	<b>07 Hours</b>
<b>Introduction to Fault Tolerance:</b> Basic Concepts, Failure Models, Failure Masking by Redundancy. <b>Process Resilience:</b> Resilience by Process Groups, Failure Masking and Replication, Example: Paxos, Consensus in faulty systems with crash failures, some limitations on realizing Fault Tolerant tolerance, Failure Detection. <b>Reliable Client Server Communication:</b> Point to Point Communication, RPC Semantics in the Presence of Failures. <b>Reliable Group Communication:</b> Atomic multicast, Distributed commit. <b>Recovery:</b> Introduction, Check pointing, Message Logging, Recovery Oriented Computing.		
<b>#Exemplar/Case Studies</b>	Study of any Open Source Tool for Building Fault-Tolerant System such as Circuit Breaker/Nginx/HaProxy/Akka	
<b>*Mapping of Course</b>	CO6	

Outcomes for Unit VI												
Learning Resources												
Text Books:												
<div><div>1.</div><div>Maarten van Steen, Andrew S. Tanenbaum, “Distributed System”, Third edition, version 3</div></div> <div><div>2.</div><div>George Coulouris, Jean Dollimore, Tim Kindberg, “Distributed Systems Concepts and Design”, Fifth edition</div></div>												
Reference Books:												
<div><div>1.</div><div>Christian Cachin, Rachid Guerraoui, Luís Rodrigues, “Introduction to Reliable and Secure Distributed Programming”, Springer; 2nd ed. 2011 edition</div></div> <div><div>2.</div><div>Vijay K. Garg, “Elements of Distributed Computing”, Wiley</div></div> <div><div>3.</div><div>Maarten Van Steen and Andrew S. Tanenbaum, “Distributed Systems”, Amazon Digital Services; 3rd edition</div></div>												
e-Books :												
<div><div>•</div><div>Martin Kleppmann, “Designing Data-Intensive Applications”, Oreilly</div></div>												
MOOC Courses links:												
<div><div>•</div><div>Prof. Rajiv Misra, Distributed System, <a href="https://nptel.ac.in/courses/106/106/106106168/#">https://nptel.ac.in/courses/106/106/106106168/#</a></div></div> <div><div>•</div><div>Prof. Rajiv Misra, Cloud computing and Distributed System</div></div> <div><div>•</div><div>Prof. Rajiv Misra, Distributed System, <a href="https://nptel.ac.in/courses/106/104/106104182/">https://nptel.ac.in/courses/106/104/106104182/</a></div></div>												
@The CO-PO Mapping Matrix												
CO/PO	PO1	PO2	PO3	PO4	PO5	PO6	PO7	PO8	PO9	PO10	PO11	PO12
CO1	3	1	-	-	-	1	-	-	-	-	-	1
CO2	3	2	2	2	1	-	-	-	-	1	-	1
CO3	3	2	2	2	1	-	-	-	-	1	-	1
CO4	3	1	2	2	1	-	-	-	-	1	-	1
CO5	3	1	1	1	-	-	-	-	-	-	-	1
CO6	1	1	1	1	1	-	-	-	-	-	-	1

**Savitribai Phule Pune University**  
**Third Year of Computer Engineering (2019 Course)**  
**Elective I**



**310245(D): Software Project Management**

<b>Teaching Scheme:</b> <b>Theory: 03</b> <b>Hours/Week</b>	<b>Credit: 03</b>	<b>Examination Scheme:</b> <b>Mid-Sem (TH) : 30 Marks</b> <b>End-Sem (paper): 70 Marks</b>
---	-------------------	--

**Prerequisites Courses:** Software Engineering(210253)

**Companion Course:** Laboratory Practice I (310248)

**Course Objectives:**

- To understand the fundamentals of Software Project Management
- To investigate software project planning and management tools
- To learn software project scheduling and tracking
- To discuss about the agile project management
- To know people management in software project

**Course Outcomes:**

On completion of the course, learners should be able to

- CO1:** Comprehend Project Management Concepts
- CO2:** Use various tools of Software Project Management
- CO3:** Schedule various activities in software projects
- CO4:** Track a project and manage changes
- CO5:** Apply Agile Project Management
- CO6:** Analyse staffing process for team building and decision making in Software Projects and Management

**Course Contents**

<b>Unit I</b>	<b>Introduction to Software Project Management</b>	<b>07 Hours</b>
Project Definition, Project versus Flow type work, Project Lifecycle, Processes and Knowledge Areas in Project Management (PM), Build or Buy decision, Work Breakdown Structure (WBS) and its types, Introduction to PMBOK, Program and Portfolio Management.		
<b>#Exemplar/Case Studies</b>	Analysis of a project using PMBOK concepts	
<b>*Mapping of Course Outcomes for Unit I</b>	CO1	
<b>Unit II</b>	<b>Project Planning and Project Management Tools</b>	<b>07 Hours</b>
<b>Project Planning:</b> Steps for Project Planning, PERT and Gantt Charts, Gantt Project, Microsoft Project and Primavera Project Management Software, Objectives of Activity planning, Project Schedules, Activities, Sequencing and Scheduling, Network Planning Models, Formulating Network Model.		
<b>#Exemplar/Case Studies</b>	Create software project plan using any tool.	
<b>*Mapping of Course Outcomes for Unit II</b>	CO2	
<b>Unit III</b>	<b>Activity based Scheduling</b>	<b>07 Hours</b>
Introduction, Objectives of Activity Planning, Project Schedules. <b>Activities:</b> Sequencing and Scheduling, Network Planning Models, Formulating Network Model, Activity relationships (FS, SF, SS, FF), Forward Pass and Backward Pass techniques, Critical Path concept and remedies.		
<b>#Exemplar/Case Studies</b>	Apply the critical path technique to the project	
<b>*Mapping of Course Outcomes for Unit III</b>	CO3	
<b>Unit IV</b>	<b>Project Tracking and Control</b>	<b>07 Hours</b>

Introduction, Collection of Project data, Visualizing progress, Cost monitoring, Earned Value Analysis, Project tracking, Change Control, Software Configuration Management, Managing contracts, Contract Management.

#Exemplar/Case Studies	Analyze the effect of a major requirement change on the schedule
*Mapping of Course Outcomes for Unit IV	CO4

<b>Unit V</b>	<b>Agile Project Management</b>	<b>07 Hours</b>
---------------	---------------------------------	-----------------

Predictive versus Empirical Management, Comparison between Non-Agile and Agile Project, Three stages of Agile Project, Estimation, Scope Management, Roles and Responsibilities, Scheduling and Tracking.

#Exemplar/Case Studies	Analyse the same project using Agile. Create the three stages of the project.
*Mapping of Course Outcomes for Unit V	CO5

<b>Unit VI</b>	<b>Staffing in Software Projects</b>	<b>07 Hours</b>
----------------	--------------------------------------	-----------------

Managing People, Organizational behaviour, Best methods of Staff Selection, Motivation, The Oldham, Hackman job characteristic Model, Stress, Health and Safety, Ethical and Professional concerns, Working in Teams, Decision Making, Organizational structures, Dispersed and Virtual Teams, Communications Genres, Communication Plans.

#Exemplar/Case Studies	Analyse a case study for a distributed team and comment
*Mapping of Course Outcomes for Unit VI	CO6

### Learning Resources

#### Text Books:

1. Bob Hughes, Mike Cotterell and Rajib Mall, "Software Project Management", Sixth Edition, Tata McGraw Hill, New Delhi, 2017
2. Robert K. Wysocki, "Effective Software Project Management", Wiley Publication, 2011

#### Reference Books :

1. Ken Schwaber, "Agile Project Management", Microsoft Press, 2004
2. Walker Royce, "Software Project Management", Addison-Wesley, 1998
3. Jalote Pankaj, "Software Project Management in Practice", Addison-Wesley Professional, 2002
4. PMBOK Guide

#### e-Books :

- [https://www.kornev-online.net/ITIL/Mcgraw.Hill.Software Project Management 2nd Edition.pdf](https://www.kornev-online.net/ITIL/Mcgraw.Hill.Software%20Project%20Management%202nd%20Edition.pdf)
- <http://library.lol/main/B96E3B122326F8D2C6FBD35A5E978422>

#### MOOCs Courses Links:

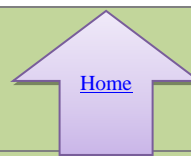
- [https://onlinecourses.nptel.ac.in/noc19\\_cs70/preview](https://onlinecourses.nptel.ac.in/noc19_cs70/preview)
- [Software Project Management By Prof. Rajib Mall & Prof. Durga Prasad Mohapatra | IIT Kharagpur](#)
- [Agilealliance.org](https://agilealliance.org), [Scrum.org](https://scrum.org), [Scrumalliance.org](https://scrumalliance.org)

### @ The CO-PO Mapping Matrix

CO/ PO	PO1	PO2	PO3	PO4	PO5	PO6	PO7	PO8	PO9	PO10	PO11	PO12
CO1	-	-	1	-	-	-	-	-	1	-	3	-
CO2	-	-	-	2	2	-	-	-	1	-	3	-
CO3	-	-	-	-	-	-	-	-	2	-	3	-
CO4	-	-	-	-	-	-	-	-	1	-	3	-
CO5	-	-	2	1	1	-	-	1	2	-	3	-
CO6	-	-	-	-	1	-	-	-	3	1	3	-



**Savitribai Phule Pune University**  
**Third Year of Computer Engineering (2019 Course)**  
**310246:Database Management Systems Laboratory**



**Teaching Scheme**  
**Practical: 04 Hours/Week**

**Credit:02**

**Examination Scheme and Marks**  
**Term work: 25 Marks**  
**Practical: 25 Marks**

**Companion Course:** Database Management Systems(310241)

**Course Objectives:**

- To develop Database programming skills
- To develop basic Database administration skills
- To develop skills to handle NoSQL database
- To learn, understand and execute process of software application development

**Course Outcomes:**

On completion of the course, learners will be able to

**CO1:** Design E-R Model for given requirements and convert the same into database tables

**CO2:** Design schema in appropriate normal form considering actual requirements

**CO3:** Implement SQL queries for given requirements, using different SQL concepts

**CO4:** Implement PL/SQL Code block for given requirements

**CO5:** Implement NoSQL queries using MongoDB

**CO6:** Design and develop application considering actual requirements and using database concepts

**Guidelines for Instructor's Manual**

The instructor's manual is to be developed as a reference and hands-on resource. It should include prologue (about University/program/ institute/ department/foreword/ preface), curriculum of the course, conduction and Assessment guidelines, topics under consideration, concept, objectives, outcomes, set of typical applications/assignments/ guidelines, and references.

**Guidelines for Student's Laboratory Journal**

The laboratory assignments are to be submitted by student in the form of journal. Journal consists of Certificate, table of contents, and handwritten write-up of each assignment (Title, Date of Completion, Objectives, Problem Statement, Software and Hardware requirements, Assessment grade/marks and assessor's sign, Theory- Concept in brief, algorithm, flowchart, test cases, Test Data Set(if applicable), mathematical model (if applicable), conclusion/analysis. Program codes with sample output of all performed assignments are to be submitted as softcopy. As a conscious effort and little contribution towards Green IT and environment awareness, attaching printed papers as part of write-ups and program listing to journal must be avoided. Use of DVD containing students programs maintained by Laboratory In-charge is highly encouraged. For reference one or two journals may be maintained with program prints in the Laboratory.

**Guidelines for Laboratory /Term Work Assessment**

Continuous assessment of laboratory work should be based on overall performance of Laboratory assignments by a student. Each Laboratory assignment assessment will assign grade/marks based on parameters, such as timely completion, performance, innovation, efficient codes, and punctuality.

**Guidelines for Practical Examination**

Problem statements must be decided jointly by the internal examiner and external examiner. During practical assessment, maximum weightage should be given to satisfactory implementation of the problem statement. Relevant questions may be asked at the time of evaluation to test the student's understanding of the fundamentals, effective and efficient implementation. This will encourage, transparent evaluation and fair approach, and hence will not create any uncertainty or doubt in the minds of the students. So, adhering to these principles will consummate our team efforts to the promising start of student's academics.

## Guidelines for Laboratory Conduction

The instructor is expected to frame the assignments by understanding the prerequisites, technological aspects, utility and recent trends related to the topic. The assignment framing policy need to address the average students and inclusive of an element to attract and promote the intelligent students. Use of open source software is encouraged. Based on the concepts learned. Instructor may also set one assignment or mini-project that is suitable to respective branch beyond the scope of syllabus.

Operating System recommended :- 64-bit Open source Linux or its derivative

Programming tools recommended: - MYSQL/Oracle, MongoDB, ERD plus, ER Win

### Virtual Laboratory:

- <http://vlabs.iitb.ac.in/vlabs-dev/labs/dblab/labs/index.php>

## Suggested List of Laboratory Experiments/Assignments

Assignments from all Groups (A, B, C) are compulsory

Sr. No.	Group A: SQL and PL/SQL
1.	<p><b>ER Modeling and Normalization:</b></p> <p>Decide a case study related to real time application in group of 2-3 students and formulate a problem statement for application to be developed. Propose a Conceptual Design using ER features using tools like ERD plus, ER Win etc. (Identifying entities, relationships between entities, attributes, keys, cardinalities, generalization, specialization etc.) Convert the ER diagram into relational tables and normalize Relational data model.</p> <p>Note: Student groups are required to continue same problem statement throughout all the assignments in order to design and develop an application as a part Mini Project. Further assignments will be useful for students to develop a backend for system. To design front end interface students should use the different concepts learnt in the other subjects also.</p>
2.	<p><b>SQL Queries:</b></p> <p>a. Design and Develop SQLDDL statements which demonstrate the use of SQL objects such as Table, View, Index, Sequence, Synonym, different constraints etc.</p> <p>b. Write at least 10 SQL queries on the suitable database application using SQL DML statements.</p> <p>Note: Instructor will design the queries which demonstrate the use of concepts like Insert, Select, Update, Delete with operators, functions, and set operator etc.</p>
3.	<p><b>SQL Queries – all types of Join, Sub-Query and View:</b></p> <p>Write at least 10 SQL queries for suitable database application using SQL DML statements.</p> <p>Note: Instructor will design the queries which demonstrate the use of concepts like all types of Join, Sub-Query and View</p>
4.	<p><b>Unnamed PL/SQL code block: Use of Control structure and Exception handling is mandatory.</b></p> <p>Suggested Problem statement:</p> <p>Consider Tables:</p> <p>1. Borrower(Roll_no, Name, Date of Issue, Name of Book, Status)</p> <p>2. Fine(Roll_no, Date, Amt)</p> <ul style="list-style-type: none"> <li>• Accept Roll_no and Name of Book from user.</li> <li>• Check the number of days (from date of issue).</li> <li>• If days are between 15 to 30 then fine amount will be Rs 5 per day.</li> <li>• If no. of days &gt; 30, per day fine will be Rs 50 per day and for days less than 30, Rs. 5 per day.</li> </ul>

5.	<ul style="list-style-type: none"> <li>After submitting the book, status will change from I to R.</li> <li>If condition of fine is true, then details will be stored into fine table.</li> <li>Also handles the exception by named exception handler or user define exception handler.</li> </ul> <p style="text-align: center;"><b>OR</b></p> <p>Write a PL/SQL code block to calculate the area of a circle for a value of radius varying from 5 to 9. Store the radius and the corresponding values of calculated area in an empty table named areas, consisting of two columns, radius and area.</p> <p>Note: Instructor will frame the problem statement for writing PL/SQL block in line with above statement.</p>
6.	<p><b>Named PL/SQL Block: PL/SQL Stored Procedure and Stored Function.</b></p> <p>Write a Stored Procedure namely proc_Grade for the categorization of student. If marks scored by students in examination is <math>\leq 1500</math> and marks <math>\geq 990</math> then student will be placed in distinction category if marks scored are between 989 and 900 category is first class, if marks 899 and 825 category is Higher Second Class.</p> <p>Write a PL/SQL block to use procedure created with above requirement.</p> <p>Stud_Marks(name, total_marks)                      Result(Roll, Name, Class)</p> <p>Note: Instructor will frame the problem statement for writing stored procedure and Function in line with above statement.</p>
7.	<p><b>Cursors: (All types: Implicit, Explicit, Cursor FOR Loop, Parameterized Cursor)</b></p> <p>Write a PL/SQL block of code using parameterized Cursor that will merge the data available in the newly created table N_Roll Call with the data available in the table O_RollCall. If the data in the first table already exist in the second table then that data should be skipped.</p> <p>Note: Instructor will frame the problem statement for writing PL/SQL block using all types of Cursors in line with above statement.</p>
8.	<p><b>Database Trigger (All Types: Row level and Statement level triggers, Before and After Triggers).</b></p> <p>Write a database trigger on Library table. The System should keep track of the records that are being updated or deleted. The old value of updated or deleted records should be added in Library_Audit table.</p> <p>Note: Instructor will Frame the problem statement for writing PL/SQL block for all types of Triggers in line with above statement.</p>
9.	<p><b>Database Connectivity:</b></p> <p>Write a program to implement MySQL/Oracle database connectivity with any front end language to implement Database navigation operations (add, delete, edit etc.)</p>
<b>Group B: NoSQL Databases</b>	
1.	<p><b>MongoDB Queries:</b></p> <p>Design and Develop MongoDB Queries using CRUD Operations. (Use CRUD Operations, SAVE method, logical operators etc.).</p>
2.	<p><b>MongoDB – Aggregation and Indexing:</b></p> <p>Design and Develop MongoDB Queries using aggregation and indexing with suitable example using MongoDB.</p>
3.	<p><b>MongoDB – Map-reduces operations:</b></p> <p>Implement Map reduces operation with suitable example using MongoDB.</p>
4.	<p><b>Database Connectivity:</b></p> <p>Write a program to implement Mongo DB database connectivity with any front end language to implement Database navigation operations (add, delete, edit etc.)</p>

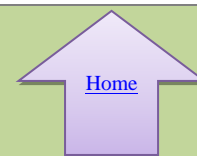
**Group C: Mini Project**

1. Using the **database concepts covered in Group A and Group B**, develop an application with following details:
    1. Follow the same problem statement decided in Assignment -1 of Group A.
    2. Follow the Software Development Life cycle and other concepts learnt in **Software Engineering Course** throughout the implementation.
    3. Develop application considering:
      - Front End: Java/Perl/PHP/Python/Ruby/.net/any other language
      - Backend : MongoDB/ MySQL/Oracle
    4. Test and validate application using Manual/Automation testing.
    5. Student should develop application in group of 2-3 students and submit the Project Report which will consist of documentation related to different phases of Software Development Life Cycle:
      - Title of the Project, Abstract, Introduction
      - Software Requirement Specification
      - Conceptual Design using ER features, Relational Model in appropriate Normalize form
      - Graphical User Interface, Source Code
      - Testing document
      - Conclusion.
- Note:**
- Instructor should maintain progress report of mini project through out the semester from project group.
  - Practical examination will be on assignments given above in Group A and Group B only
  - Mini Project in this course should facilitate the Project Based Learning among students

**@The CO-PO Mapping Matrix**

PO/CO	PO1	PO2	PO3	PO4	PO5	PO6	PO7	PO8	PO9	PO10	PO11	PO12
<b>CO1</b>	-	1	3	-	3	1	1	1	3	1	-	1
<b>CO2</b>	2	2	3	-	2	-	1	-	3	-	1	-
<b>CO3</b>	-	1	2	-	2	1	-	1	3	-	-	2
<b>CO4</b>	-	1	2	-	2	-	-	-	3	2	1	-
<b>CO5</b>	-	1	2	-	2	-	2	-	3	1	-	1
<b>CO6</b>	2	2	3	-	3	1	-	-	3	-	2	1

**Savitribai Phule Pune University**  
**Third Year of Computer Engineering (2019 Course)**  
**310247:Computer Networks and Security Laboratory**



<b>Teaching Scheme</b> <b>Practical: 02 Hours/Week</b>	<b>Credit: 01</b>	<b>Examination Scheme and Marks</b> <b>Term work: 25 Marks</b> <b>Oral: 25 Marks</b>
---	-------------------	--

**Companion Course:** Computer Network and Security(310244)

**Course Objectives:**

- To learn computer network hardware and software components
- To learn computer network topologies and types of network
- To develop an understanding of various protocols, modern technologies and applications
- To learn modern tools for network traffic analysis
- To learn network programming

**Course Outcomes:**

On completion of the course, learners will be able to

- CO1:** Analyze the requirements of network types, topology and transmission media  
**CO2:** Demonstrate error control, flow control techniques and protocols and analyze them  
**CO3:** Demonstrate the subnet formation with IP allocation mechanism and apply various routing algorithms  
**CO4:** Develop Client-Server architectures and prototypes  
**CO5:** Implement web applications and services using application layer protocols  
**CO6:** Use network security services and mechanisms

**Guidelines for Instructor's Manual**

The instructor's manual is to be developed as a reference and hands-on resource. It should include prologue (about University/program/ institute/ department/foreword/ preface), curriculum of the course, conduction and Assessment guidelines, topics under consideration, concept, objectives, outcomes, set of typical applications/assignments/ guidelines, and references.

**Guidelines for Student's Laboratory Journal**

The laboratory assignments are to be submitted by student in the form of journal. Journal consists of Certificate, table of contents, and handwritten write-up of each assignment (Title, Date of Completion, Objectives, Problem Statement, Software and Hardware requirements, Assessment grade/marks and assessor's sign, Theory- Concept in brief, algorithm, flowchart, test cases, Test Data Set(if applicable), mathematical model (if applicable), conclusion/analysis. Program codes with sample output of all performed assignments are to be submitted as softcopy. As a conscious effort and little contribution towards Green IT and environment awareness, attaching printed papers as part of write-ups and program listing to journal must be avoided. Use of DVD containing students programs maintained by Laboratory In-charge is highly encouraged. For reference one or two journals may be maintained with program prints in the Laboratory.

**Guidelines for Laboratory /Term Work Assessment**

Continuous assessment of laboratory work should be based on overall performance of Laboratory assignments by a student. Each Laboratory assignment assessment will assign grade/marks based on parameters, such as timely completion, performance, innovation, efficient codes, punctuality and

**Guidelines for Oral Examination**

Oral examination should be jointly conducted by the internal examiner and external examiner. Relevant questions may be asked at the time of evaluation to test the student's understanding of the fundamentals, effective and efficient implementations in term work. This will encourage, transparent evaluation and fair approach, and hence will not create any uncertainty or doubt in the minds of the students. So, adhering to these principles will consummate our team efforts to the promising start of student's academics.

### Guidelines for Laboratory Conduction

The instructor is expected to frame the assignments by understanding the prerequisites, technological aspects, utility and recent trends related to the topic. The assignment framing policy need to address the average students and inclusive of an element to attract and promote the intelligent students. Use of open source software is encouraged. Based on the concepts learned. Instructor may also set one assignment or mini-project that is suitable to respective branch beyond the scope of syllabus.

Operating System recommended: -64-bit Open-source Linux or its derivative

Programming tools recommended: - Open-Source/C/C++/JAVA

Programming tool like G++/GCC, Wireshark/Ethereal and Packet Tracer

### Virtual Laboratory:

- <http://vlabs.iitb.ac.in/vlab/>

### Suggested List of Laboratory Experiments/Assignments

Assignments from all Groups (A, B, C) are compulsory

Sr. No.	<b>Group A (Unit I and II): Attempt any two assignments from Sr.No. 1 to 3. Assignments 4 and 5 are compulsory.</b>
1.	Setup a wired LAN using Layer 2 Switch. It includes preparation of cable, testing of cable using line tester, configuration machine using IP addresses, testing using PING utility and demonstrating the PING packets captured traces using Wireshark Packet Analyzer Tool.
2.	Demonstrate the different types of topologies and types of transmission media by using a packet tracer tool.
3.	Setup a WAN which contains wired as well as wireless LAN by using a packet tracer tool. Demonstrate transfer of a packet from LAN 1 (wired LAN) to LAN2 (Wireless LAN).
4.	Write a program for error detection and correction for 7/8 bits ASCII codes using Hamming Codes or CRC.
5.	Write a program to simulate Go back N and Selective Repeat Modes of Sliding Window Protocol in Peer-to-Peer mode.
<b>Group B (Unit III and IV)</b>	
6.	Write a program to demonstrate Sub-netting and find subnet masks.
7.	Write a program to implement link state /Distance vector routing protocol to find suitable path for transmission.
8.	Use packet Tracer tool for configuration of 3 router network using one of the following protocol RIP/OSPF/BGP.
9.	Write a program using TCP socket for wired network for following <ol style="list-style-type: none"> <li>Say Hello to Each other</li> <li>File transfer</li> <li>Calculator</li> </ol>
10.	Write a program using UDP Sockets to enable file transfer (Script, Text, Audio and Video one file each) between two machines.
<b>Group C (Unit V and VI): Assignment Sr. No. 11 is Compulsory and attempt any four from Assignments Sr. No 12 to 17.</b>	
11.	Write a program for DNS lookup. Given an IP address as input, it should return URL and vice-versa.
12.	Installing and configure DHCP server and write a program to install the software on remote machine.

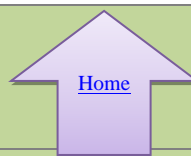


13.	Capture packets using Wireshark, write the exact packet capture filter expressions to accomplish the following and save the output in file: 1. Capture all TCP traffic to/from Facebook, during the time when you log in to your Facebook account 2. Capture all HTTP traffic to/from Facebook, when you log in to your Facebook account 3. Write a DISPLAY filter expression to count all TCP packets (captured under item #1) that have the flags SYN, PSH, and RST set. Show the fraction of packets that had each flag set. 4. Count how many TCP packets you received from / sent to Face book, and how many of each were also HTTP packets.
14.	Study and Analyze the performance of HTTP, HTTPS and FTP protocol using Packet tracer tool.
15.	To study the SSL protocol by capturing the packets using Wireshark tool while visiting any SSL secured website (banking, e-commerce etc.).
16.	Illustrate the steps for implementation of S/MIME email security through Microsoft® Office Outlook.
17.	To study the IPsec (ESP and AH) protocol by capturing the packets using Wireshark tool.

**@The CO-PO Mapping Matrix**

PO/CO	PO1	PO2	PO3	PO4	PO5	PO6	PO7	PO8	PO9	PO10	PO11	PO12
CO1	1	-	2	-	2	1	1	-	-	1	-	1
CO2	-	3	-	1	1	-	-	1	-	-	-	-
CO3	3	2	1	1	-	-	-	1	-	-	1	1
CO4	-	1	2	1	1	1	-	-	-	-	-	1
CO5	2	3	-	-	1	-	-	-	1	-	-	-
CO6	-	1	3	1	1	-	1	-	2	-	-	1

**Savitribai Phule Pune University**  
**Third Year of Computer Engineering (2019 Course)**  
**310248: Laboratory Practice I**



**Teaching Scheme**  
**Practical: 04 Hours/Week**

**Credit:02**

**Examination Scheme and Marks**  
**Term work: 25 Marks**  
**Practical: 25 Marks**

**Companion Course:** Systems Programming and Operating System (310243), Elective I(310245)

**Course Objectives:**

- To learn system programming tools
- To learn modern operating system
- To learn various techniques, tools, applications in IoT and Embedded Systems /Human Computer Interface/Distributed Systems/ Software Project Management

**Course Outcomes:**

On completion of the course, learners will be able to

- **Systems Programming and Operating System**

**CO1:** Implement language translators

**CO2:** Use tools like LEX and YACC

**CO3:** Implement internals and functionalities of Operating System

- **Internet of Things and Embedded Systems**

**CO4:** Design IoT and Embedded Systems based application

**CO5:** Develop smart applications using IoT

**CO6:** Develop IoT applications based on cloud environment

**OR**

- **Human Computer Interface**

**CO4:** Implement the interactive designs for feasible data search and retrieval

**CO5:** Analyze the scope of HCI in various paradigms like ubiquitous computing, virtual Reality and ,multi-media, World wide web related environments

**CO6:** Analyze and identify user models, user support, socio-organizational issues, and stakeholder requirements of HCI systems

**OR**

- **Distributed Systems**

**CO4:** Demonstrate knowledge of the core concepts and techniques in Distributed Systems

**CO5:** Apply the principles of state-of-the-Art Distributed Systems in real time applications

**CO6:** Design, build and test application programs on Distributed Systems

**OR**

- **Software Project Management**

**CO4:** Apply Software Project Management tools

**CO5:** Implement software project planning and scheduling

**CO6:** Analyse staffing in software project

**Guidelines for Instructor's Manual**

The instructor's manual is to be developed as a reference and hands-on resource. It should include prologue (about University/program/ institute/ department/foreword/ preface), curriculum of the course, conduction and Assessment guidelines, topics under consideration, concept, objectives, outcomes, set of typical applications/assignments/ guidelines, and references.

### Guidelines for Student's Laboratory Journal

The laboratory assignments are to be submitted by student in the form of journal. Journal consists of Certificate, table of contents, and handwritten write-up of each assignment (Title, Date of Completion, Objectives, Problem Statement, Software and Hardware requirements, Assessment grade/marks and assessor's sign, Theory- Concept in brief, algorithm, flowchart, test cases, Test Data Set(if applicable), mathematical model (if applicable), conclusion/analysis. Program codes with sample output of all performed assignments are to be submitted as softcopy. As a conscious effort and little contribution towards Green IT and environment awareness, attaching printed papers as part of write-ups and program listing to journal must be avoided. Use of DVD containing students programs maintained by Laboratory In-charge is highly encouraged. For reference one or two journals may be maintained with program prints in the Laboratory.

### Guidelines for Laboratory /Term Work Assessment

Continuous assessment of laboratory work should be based on overall performance of Laboratory assignments by a student. Each Laboratory assignment assessment will assign grade/marks based on parameters, such as timely completion, performance, innovation, efficient codes, punctuality and

### Guidelines for Practical Examination

Problem statements must be decided jointly by the internal examiner and external examiner. During practical assessment, maximum weightage should be given to satisfactory implementation of the problem statement. Relevant questions may be asked at the time of evaluation to test the student's understanding of the fundamentals, effective and efficient implementation. This will encourage, transparent evaluation and fair approach, and hence will not create any uncertainty or doubt in the minds of the students. So, adhering to these principles will consummate our team efforts to the promising start of student's academics.

### Guidelines for Laboratory Conduction

The instructor is expected to frame the assignments by understanding the prerequisites, technological aspects, utility and recent trends related to the topic. The assignment framing policy need to address the average students and inclusive of an element to attract and promote the intelligent students. Use of open source software is encouraged. Based on the concepts learned. Instructor may also set one assignment or mini-project that is suitable to respective branch beyond the scope of syllabus. For the elective subjects students should form group of 3-4 students. The faculty coordinator will take care that all the assignment should be assigned to class and minimum two assignments are compulsory for each group.

Programming tools recommended: -

Human computer Interface-GUI in python

Internet of Things and Embedded System- Raspberry Pi/Arduino Programming; Arduino IDE/Python Interfacing. Other IoT devices

Software project management-MS project/Gantt Project/Primavera

### Virtual Laboratory:

- <http://cse18-iiith.vlabs.ac.in/Introduction.html?domain=Computer%20Science>
- <http://vlabs.iitb.ac.in/vlabs-dev/labs/cglab/index.php>

### Suggested List of Laboratory Experiments/Assignments

Assignments from all Groups (A, B, C) are compulsory

#### Part I: Systems Programming and Operating System

Sr. No.	Group A (Any Two Assignments from Sr. No. 1 to 3)
1.	Design suitable Data structures and implement Pass-I and Pass-II of a two-pass assembler for pseudo-machine. Implementation should consist of a few instructions from each category and few assembler directives. The output of Pass-I (intermediate code file and symbol table) should be input for Pass-II.

2.	Design suitable data structures and implement Pass-I and Pass-II of a two-pass macro-processor. The output of Pass-I (MNT, MDT and intermediate code file without any macro definitions) should be input for Pass-II.
3.	Write a program to create a Dynamic Link Library for any mathematical operation and write an application program to test it. (Java Native Interface / Use VB or VC++)
<b>Group B(Any Two Assignments from Sr. No. 4 to 7)</b>	
4.	Write a program to solve Classical Problems of Synchronization using Mutex and Semaphore.
5.	Write a program to simulate CPU Scheduling Algorithms: FCFS, SJF (Preemptive), Priority (Non-Preemptive) and Round Robin (Preemptive).
6.	Write a program to simulate Memory placement strategies – best fit, first fit, next fit and worst fit.
7.	Write a program to simulate Page replacement algorithm.
<b>Part II : Elective I</b>	
<b>Suggested List of Laboratory Experiments/Assignments</b> (Any Two assignments from each elective subject are compulsory and Instructor will take care that all the assignments should be covered among different batch students)	
<b>Internet of Things and Embedded Systems</b>	
1.	Understanding the connectivity of Raspberry-Pi / Arduino with IR sensor. Write an application to detect obstacle and notify user using LEDs.
2.	Understanding the connectivity of Raspberry-Pi / Beagle board circuit with temperature sensor. Write an application to read the environment temperature. If temperature crosses a threshold value, generate alerts using LEDs.
3.	Understanding and connectivity of Raspberry-Pi / Beagle board with camera. Write an application to capture and store the image.
4.	Create a small dashboard application to be deployed on cloud. Different publisher devices can publish their information and interested application can subscribe.
<b>Human Computer Interface</b>	
1.	Design a paper prototype for selected Graphical User Interface.
2.	Implement GOMS (Goals, Operators, Methods and Selection rules) modeling technique to model user's behavior in given scenario.
3.	Design a User Interface in Python.
4.	To redesign existing Graphical User Interface with screen complexity.
<b>Distributed System</b>	
1.	Implementation of Inter-process communication using socket programming: implementing multithreaded echo server.
2.	Implementation of RPC Mechanism.
3.	Simulation of election algorithms (Ring and Bully).
4.	Implementation of Clock Synchronization: a) NTP b) Lamports clock.
<b>Software Project Management</b>	
1.	<b>Create Project Plan</b> <ul style="list-style-type: none"> <li>▪ Specify project name and start (or finish) date.</li> <li>▪ Identify and define project tasks.</li> <li>▪ Define duration for each project task.</li> <li>▪ Define milestones in the plan</li> <li>▪ Define dependency between tasks</li> <li>▪ Define project calendar.</li> <li>▪ Define project resources and specify resource type</li> <li>▪ Assign resources against each task and baseline the project plan</li> </ul>

2.	<b>Execute and Monitor Project Plan</b> <ul style="list-style-type: none"> <li>▪ Update % Complete with current task status.</li> <li>▪ Review the status of each task.</li> <li>▪ Compare Planned vs Actual Status</li> <li>▪ Review the status of Critical Path</li> <li>▪ Review resources assignation status</li> </ul>
3.	<b>Generate Dashboard and Reports</b> <ul style="list-style-type: none"> <li>• <b>Dashboard</b> <ul style="list-style-type: none"> <li>o Project Overview</li> <li>o Cost Overview</li> <li>o Upcoming Tasks</li> </ul> </li> <li>• <b>Resource Reports</b> <ul style="list-style-type: none"> <li>o Over-allocated Resources</li> <li>o Resource Overview</li> </ul> </li> <li>• <b>Cost Reports</b> <ul style="list-style-type: none"> <li>o Earned Value Report</li> <li>o Resource Cost Overview</li> <li>o Task Cost Overview</li> </ul> </li> <li>• <b>Progress Reports</b> <ul style="list-style-type: none"> <li>o Critical Tasks</li> <li>o Milestone Report</li> <li>o Slipping Tasks</li> </ul> </li> </ul>

**@The CO-PO Mapping Matrix**

PO/CO	PO1	PO2	PO3	PO4	PO5	PO6	PO7	PO8	PO9	PO10	PO11	PO12
CO1	1	2	2	2	3	-	-	-	-	-	-	1
CO2	1	2	2	2	2	-	-	-	-	-	-	1
CO3	1	2	2	2	2	-	-	-	-	-	-	1
CO4	1	2	3	2	-	2	-	-	2	1	2	-
CO5	1	2	2	1	-	2	-	-	3	2	1	-
CO6	2	2	2	1	-	2	-	-	2	-	2	1

**Savitribai Phule Pune University**  
**Third Year of Computer Engineering (2019 Course)**  
**310249: Seminar and Technical Communication**


[Home](#)
**Teaching Scheme****Credit: 01****Examination Scheme and Marks****Tutorial: 01 Hour/Week****Term Work: 50 Marks****Course Objectives:**

- To explore the basic principles of communication (verbal and non-verbal) and active, empathetic listening, speaking and writing techniques
- To explore the latest technologies
- To enhance the communication skills
- To develop problem analysis skills

**Course Outcomes:**

On completion of the course, learners will be able to

**CO1:** Analyze a latest topic of professional interest**CO2:** Enhance technical writing skills**CO3:** Identify an engineering problem, analyze it and propose a work plan to solve it**CO4:** Communicate with professional technical presentation skills**Guidelines**

- Each student will select a topic in the area of Computer Engineering and Technology preferably keeping track with recent technological trends and development beyond scope of syllabus avoiding repetition in consecutive years.
- The topic must be selected in consultation with the Institute guide.
- Each student will make a seminar presentation using audio/visual aids for a duration of 20-25 minutes and submit the seminar report prepared in Latex only.
- Active participation at classmate seminars is essential.
- BoS has circulated the Seminar Log book and it is recommended to use it.

**Guidelines for Assessment**

Panel of staff members along with a guide would be assessing the seminar work based on these parameters-Topic, Contents and Presentation, regularity, Punctuality and Timely Completion, Question and Answers, Report, Paper presentation/Publication, Attendance and Active Participation.

**Recommended Format of the Seminar Report**

- Title Page with Title of the topic, Name of the candidate with Exam Seat Number / Roll Number, Name of the Guide, Name of the Department, Institution and Year and University
- Seminar Approval Sheet/Certificate,
- Abstract and Keywords
- Acknowledgements
- Table of Contents, List of Figures, List of Tables and Nomenclature
- Chapters Covering topic of discussion- Introduction with section including organization of the report, Literature Survey/Details of design/technology/Analytical and/or experimental work, if any/ .....,Discussions and Conclusions ,Bibliography/References
- Plagiarism Check report
- Report Documentation page

**Reference Books :**

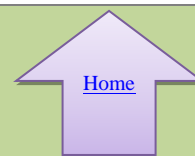
1. Rebecca Stott, Cordelia Bryan, Tory Young, "Speaking Your Mind: Oral Presentation and Seminar Skills (Speak-Write Series)", Longman, ISBN-13: 978-0582382435
2. Johnson-Sheehan, Richard, "Technical Communication", Longman. ISBN 0-321-11764-6
3. Vikas Shirodka, "Fundamental skills for building Professionals", SPD, ISBN 978-93-5213-146-5



**@The CO-PO Mapping Matrix**

<b>PO/CO</b>	<b>PO1</b>	<b>PO2</b>	<b>PO3</b>	<b>PO4</b>	<b>PO5</b>	<b>PO6</b>	<b>PO7</b>	<b>PO8</b>	<b>PO9</b>	<b>PO10</b>	<b>PO11</b>	<b>PO12</b>
<b>CO1</b>	-	1	2	1	-	-	-	-	-	-	-	-
<b>CO2</b>	-	1	2	1	-	-	-	-	-	-	-	-
<b>CO3</b>	2	1	1	-	-	-	-	-	-	-	-	-
<b>CO4</b>	1	2	2	1	-	-	-	-	-	-	-	-

**Savitribai Phule Pune University**  
**Third Year of Engineering (2019 Course)**  
**310250: Audit Course 5**



In addition to credits, it is recommended that there should be audit course, in preferably in each semester starting from second year in order to supplement students' knowledge and skills. Student will be awarded the bachelor's degree if he/she earns specified total credit [1] and clears all the audit courses specified in the curriculum. The student will be awarded grade as AP on successful completion of audit course. The student may opt for one of the audit courses per semester, starting in second year first semester. Though not mandatory, such a selection of the audit courses helps the learner to explore the subject of interest in greater detail resulting in achieving the very objective of audit course's inclusion. List of options offered is provided. Each student has to choose one audit course from the list per semester. Evaluation of audit course will be done at Institute level itself. Method of conduction and method of assessment for audit courses are suggested.

**Criteria**

The student registered for audit course shall be awarded the grade AP (Audit Course Pass) and shall be included such AP grade in the Semester grade report for that course, provided student has the minimum attendance as prescribed by the Savitribai Phule Pune University and satisfactory performance and secured a passing grade in that audit course. No grade points are associated with this 'AP' grade and performance in these courses is not accounted in the calculation of the performance indices SGPA and CGPA. Evaluation of audit course will be done at Institute level itself [1]

**Guidelines for Conduction and Assessment (Any one or more of following but not limited to):**

- |  |   |
|--|---|
| <ul style="list-style-type: none"> <li>Lectures/ Guest Lectures</li> <li>Visits (Social/Field) and reports</li> <li>Demonstrations or presentations</li> </ul> | <ul style="list-style-type: none"> <li>Surveys</li> <li>Mini-Project</li> <li>Hands on experience on focused topic</li> </ul> |
|--|---|

**Course Guidelines for Assessment (Any one or more of following but not limited to):**

- Written Test
- Demonstrations/ Practical Test
- Presentation or Report

**Audit Course 5 Options**

Audit Course Code	Audit Course Title
<b>310250(A)</b>	Cyber Security
<b>310250(B)</b>	Professional Ethics and Etiquette
<b>310250(C)</b>	Learn New Skills -Full Stack Developer
<b>310250(D)</b>	Engineering Economics
<b>310250(E)</b>	Foreign Language (one of Japanese/ Spanish/ French/ German). Course contents for <b>Japanese (Module 3)</b> are provided. For other languages institute may design suitably.

**Note: It is permitted to opt one of the audit courses listed at SPPU website too, if not opted earlier.**

<http://collegecirculars.unipune.ac.in/sites/documents/Syllabus%202017/Forms/AllItems.aspx>  
[http://www.unipune.ac.in/university\\_files/syllabi.htm](http://www.unipune.ac.in/university_files/syllabi.htm)

**Savitribai Phule Pune University**  
**Third Year of Engineering (2019 Course)**  
**Audit Course 5**  
**310250(A): Cyber Security**


[Home](#)

**Prerequisites:** Computer Network and Security (310244)

**Course Objectives:**

- To motivate students for understanding the various scenarios of cybercrimes
- To increase awareness about the cybercrimes and ways to be more secure in online activities
- To learn about various methods and tools used in cybercrimes
- To analyze the system for various vulnerabilities

**Course Outcomes :** On completion of the course, learners will be able to

- CO 1:** Understand and classify various cybercrimes  
**CO 2:** Understand how criminals plan for the cybercrimes  
**CO 3:** Apply tools and methods used in cybercrime  
**CO 4:** Analyze the examples of few case studies of cybercrimes

**Course Contents**

- 1. Introduction to Cybercrime:** Introduction, Cybercrime: Definition and Origins of the Word, Cybercrime and Information Security, Cybercriminals, Classifications of Cybercrimes, Cybercrime: The Legal Perspectives, Cybercrimes: An Indian Perspective.
- 2. Cyber offenses: How Criminals Plan Them:** Introduction, How Criminals Plan the Attacks, Social Engineering, Cyber stalking, Cyber cafe and Cybercrimes, Botnets: The Fuel for Cybercrime, Attack Vector, Cloud Computing.
- 3. Tools and Methods Used in Cybercrime :** Introduction, Proxy Servers and Anonymizers, Phishing, Password Cracking, Key loggers and Spywares, Virus and Worms, Trojan Horses and Backdoors, Steganography, DoS and DDoS Attacks, SQL Injection, Buffer Overflow, Attacks on Wireless Networks (**Expected to cover the introduction to all these terms**).
- 4. Cybercrime: Illustrations, Examples and Mini-Cases :** Introduction, Real-Life Examples, Mini-Cases, Illustrations of Financial Frauds in Cyber Domain, Digital Signature-Related Crime Scenarios, Digital Forensics Case Illustrations, Online Scams.

**Text Books :**

1. Nina Godbole, Sunit Belapure , “Cyber Security- Understanding Cyber Crimes”, Computer Forensics and Legal Perspectives, Wiely India Pvt. Ltd, ISBN- 978-81-265-2179-1
2. William Stallings, “Computer Security: Principles and Practices”, Pearson 6<sup>th</sup>Ed, ISBN 978-0-13-335469-0

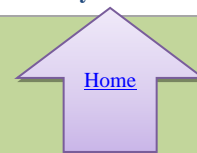
**Reference Books :**

1. Berouz Forouzan, “Cryptography and Network Security”, TMH, 2 edition, ISBN -978-00-707-0208-0. 5.
2. Mark Merkow, “Information Security-Principles and Practices”, Pearson Ed., ISBN- 978-81-317-1288-7
3. CK Shyamala et el., “Cryptography and Security”, Wiley India Pvt. Ltd, ISBN-978-81-265-2285-9

**@The CO-PO Mapping Matrix**

CO\PO	PO1	PO2	PO3	PO4	PO5	PO6	PO7	PO8	PO9	PO 10	PO 11	PO 12
CO1	1	1	1	1	2	1	-	3	-	1	-	2
CO2	1	1	1	1	1	1	-	3	-	1	-	2
CO3	1	1	1	1	1	1	-	3	-	1	-	2
CO4	1	1	1	1	1	1	-	3	-	1	-	2

**Savitribai Phule Pune University**  
**Third Year of Engineering (2019 Course)**  
**Audit Course 5**  
**310250(B): Professional Ethics and Etiquettes**



**Prerequisites:** Business Communication Skill

**Course Objectives:**

- To learn importance of ethics and the rules of good behavior for today's most common social and business situations.
- To acquire basic knowledge of ethics to make informed ethical decisions when confronted with problems in the working environment.
- To develop an understanding towards business etiquettes and the proper etiquette practices for different business scenarios.
- To learn the etiquette requirements for meetings, entertaining, telephone, email and Internet business interaction scenario.

**Course Outcomes:**

On completion of the course, learners will be able to

**CO1:** Summarize the principles of proper courtesy as they are practiced in the workplace.

**CO2:** Apply proper courtesy in different professional situations.

**CO3:** Practice and apply appropriate etiquettes in the working environment and day to day life.

**CO4:** Build proper practices personal and business communications of Ethics and Etiquettes.

**Course Contents**

1. **Introduction to Ethics:** Basics, Difference Between Morals, Ethics, and Laws, Engineering Ethics: Purpose of Engineering Ethics-Professional and Professionalism, Professional Roles to be played by an Engineer, Uses of Ethical Theories, Professional Ethics, Development of Ethics.
2. **Professional Ethics:** IT Professional Ethics, Ethics in the Business World, Corporate Social Responsibility, Improving Corporate Ethics, Creating an Ethical Work Environment, Including Ethical Considerations in Decision Making, Ethics in Information Technology, Common Ethical issues for IT Users, Supporting the Ethical Practices of IT users.
3. **Business Etiquette:** ABC's of Etiquette, Developing a Culture of Excellence, The Role of Good Manners in Business, Enduring Words Making Introductions and Greeting People: Greeting Components, The Protocol of Shaking Hands, Introductions, Introductory Scenarios, Addressing Individuals Meeting and Board Room Protocol: Guidelines for Planning a Meeting, Guidelines for Attending a Meeting.
4. **Professional Etiquette:** Etiquette at Dining, Involuntary Awkward Actions, How to Network, Networking Etiquette, Public Relations Office(PRO)'s Etiquettes, Technology Etiquette : Phone Etiquette, Email Etiquette, Social Media Etiquette, Video Conferencing Etiquette, interview Etiquette, Dressing Etiquettes : for interview, offices and social functions.

**References Books:**

1. Ghillyer, "Business Ethics Now", 3rd Edition, McGraw-Hill.
2. George Reynolds, "Ethics in information Technology", Cengage Learning, ISBN- 10:1285197151.
3. Charles E Harris, Micheat J. Rabins, "Engineering Ethics", Cengage Learning, ISBN- 13:978-1133934684, 4th Edition.

**@The CO-PO Mapping Matrix**

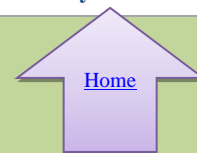
CO\PO	PO1	PO2	PO3	PO4	PO5	PO6	PO7	PO8	PO9	PO10	PO11	PO12
CO1	-	-	-	-	-	1	1	3	1	2	-	2
CO2	-	-	-	-	-	1	1	3	1	2	-	2
CO3	-	-	-	-	-	1	1	3	1	2	-	2
CO4	-	-	-	-	-	1	1	3	1	2	-	2

## Savitribai Phule Pune University

### Third Year of Engineering (2019 Course)

#### Audit Course 5

#### 310250(C): Learn New Skills- Full Stack Developer



**Prerequisites:** Programming Skills

**Course Objectives:**

- To understand the fundamental concepts in designing web based applications and applying frontend and backend technologies
- To understand the fundamental concepts in applying database techniques in application
- To progress the student towards term "industry ready engineer"

**Course Outcomes:**

On completion of the course, learners will be able to

**CO1:** Design and develop web application using frontend and backend technologies.

**CO2:** Design and develop dynamic and scalable web applications

**CO3:** Develop server side scripts

**CO4:** Design and develop projects applying various database techniques

#### Course Contents

Full stack Developer

1. HTML5
2. CSS3
3. Bootstrap
4. Vanilla JS (ES6+)
5. Flask or Django
6. Wagtail CMS
7. Node.js
8. MySQL
9. jQuery

**Team Projects:** Design and develop an e-commerce a dynamic, scalable and responsive web application. (Sample Project similar problem statements and be formulated).

**Reference Books:**

1. Laura Lemay, Rafe Colburn and Jennifer Kyrnin, "Mastering HTML, CSS & Javascript Web Publishing", SAMS, BPB Publications
2. DT Editorial Services " HTML 5 Black Book (Covers CSS3, JavaScript, XML, XHTML, AJAX, PHP, jQuery)" 2Ed , Dreamtech Press.

**Note:** This is sample contents for Software Development Using Agility Approach, however the course instructor may design suitable course giving opportunity to the students for learning new skills.

#### @The CO-PO Mapping Matrix

CO\PO	PO1	PO2	PO3	PO4	PO5	PO6	PO7	PO8	PO9	PO 10	PO 11	PO 12
CO1	3	3	3	3	3	1	1	1	1	1	1	1
CO2	3	3	3	3	3	1	1	1	1	1	1	1
CO3	3	3	3	3	3	1	1	1	1	1	1	1
CO4	3	3	3	3	3	1	1	1	1	1	1	1

**Savitribai Phule Pune University**  
**Third Year of Engineering (2019 Course)**  
**Audit Course 5**  
**310250(D): Engineering Economics**

Engineering economics is one of the most practical subject matters in the engineering curriculum, but it is an always challenging, ever-changing discipline. Engineers are planners and builders. They are also problem solvers, manager, decision makers. Engineering economics touches of these activities.

**Course Objectives:**

- To understand engineering economics and money management
- To understand financial project analysis
- To estimate project cost and apply for business
- To understand making financial decisions when acting as team member or manager in the engineering project

[Home](#)

**Course Outcomes:**

On completion of the course, learners will be able to

**CO1:** Understand economics, the cost money and management in engineering

**CO2:** Analyze business economics and engineering assets evaluation

**CO3:** Evaluate project cost and its elements for business

**CO4:** Develop financial statements and make business decisions

**Course Contents**

- 1. Understanding money and its management:** Engineering Economic Decisions, Time value of money, Money management, Equivalence calculations.
- 2. Evaluating business and engineering assets:** Present worth analysis, Annual equivalence Analysis, Rate of Return Analysis, Benefit Cost Analysis.
- 3. Development project cash flow:** Accounting of Income Taxes, Project cash flow Analysis, Handling Project Uncertainty.
- 4. Special topics in Engineering Economics:** Replacement decisions, understanding financial statements.

**Reference Books :**

1. Chan S Park, "Fundamentals of Engineering Economics", Pearson, ISBN-13: 9780134870076
2. James Riggs, "Engineering Economics", Tata McGraw-Hill, ISBN – 13: 9780070586703

**@The CO-PO Mapping Matrix**

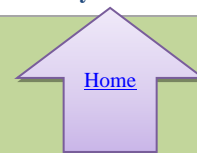
CO\PO	PO1	PO2	PO3	PO4	PO5	PO6	PO7	PO8	PO9	PO 10	PO 11	PO 12
CO1	1	1	1	-	-	-	-	-	2	2	3	1
CO2	1	1	1	-	-	-	-	-	2	2	3	1
CO3	1	1	1	-	-	-	-	-	2	2	3	1
CO4	1	1	1	-	-	-	-	-	2	2	3	1



**Savitribai Phule Pune University**  
**Third Year of Engineering (2019 Course)**

**Audit Course 5**

**310250(E): Foreign Language ( Japanese )-Module 3**



**Prerequisites:** We recommend that candidates should have previously completed AC3-V(210251) and AC4-V (210260)

**Course Objectives:**

- To open up more doors and job opportunities
- To introduce to Japanese society, culture and entertainment

**Course Outcomes:**

On completion of the course, learners will be able to

**CO1:** Apply language to communicate confidently and clearly in the Japanese language

**CO2:** Understand and use Japanese script to read and write

**CO3:** Apply knowledge for next advance level reading, writing and listening skills

**CO4:** Develop interest to pursue further study, work and leisure

**Course Contents**

1. The Kanji: Brief Historical Outline, Introduction to Kanji, From Pictures to characters
2. Read and Write 58 Kanji Characters, talk about yourself/family/others, things, time, events, and activities-in the present, future, and past tense; shop at stores and order food at restaurants;
3. Lessons: Karate, Park(Playground), The Grandpa's Inaka, The Sun and the Moon, My little sister, Rice Fields, My Teacher, People who Exit and People who Enter.

**Reference Books :**

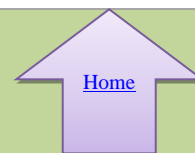
1. Japanese Kanji and Kana, "A complete guide to the Japanese writing system", Wolfgang Hadamitzky & Mark Spahn, Tuttle Publishing, Third edition ISBN: 978-1-4629-1018-2(eBook)
2. Banno, Eri, Yoko Ikeda, et al. Genki I, "An Integrated Course in Elementary Japanese", 2nd ed. Japan Times/Tsai Fong Books, 2011. ISBN: 9784789014403.
3. Anna Sato and Eriko Sato, "My First Japanese Kanji Book, Learning kanji the fun and easy way", TUTTLE PUBLISHING, First Edition ISBN: 978-1-4629-1369-5 (eBook)

**@The CO-PO Mapping Matrix**

CO\PO	PO1	PO2	PO3	PO4	PO5	PO6	PO7	PO8	PO9	PO 10	PO 11	PO 12
CO1	-	-	-	-	-	-	-	-	1	3	1	1
CO2	-	-	-	-	1	-	-	-	-	3	1	1
CO3	-	-	-	-	1	-	-	-	-	3	2	2
CO4	-	-	-	-	-	-	-	-	-	1	-	1

# Semester VI

**Savitribai Phule Pune University**  
**Third Year of Computer Engineering (2019 Course)**  
**310251: Data Science and Big Data Analytics**



<b>Teaching Scheme:</b> <b>Theory: 04 Hours/Week</b> <del>\$\$</del>	<b>Credit: 03</b>	<b>Examination Scheme:</b> <b>Mid-Sem (TH) : 30 Marks</b> <b>End-Sem (TH): 70 Marks</b>
---	-------------------	---

**Prerequisites Courses:** Discrete Mathematics (210241), Database Management Systems (310341)

**Companion Course:** Data Science and Big Data Analytics Laboratory (310256)

**Course Objectives:**

- To understand the need of Data Science and Big Data
- To understand computational statistics in Data Science
- To study and understand the different technologies used for Big Data processing
- To understand and apply data modeling strategies
- To learn Data Analytics using Python programming
- To be conversant with advances in analytics

**Course Outcomes:**

After completion of the course, learners should be able to

**CO1:** Analyze needs and challenges for Data Science Big Data Analytics

**CO2:** Apply statistics for Big Data Analytics

**CO3:** Apply the lifecycle of Big Data analytics to real world problems

**CO4:** Implement Big Data Analytics using Python programming

**CO5:** Implement data visualization using visualization tools in Python programming

**CO6:** Design and implement Big Databases using the Hadoop ecosystem

**Course Contents**

<b>Unit I</b>	<b>Introduction to Data Science and Big Data</b>	<b>07 Hours</b>
Basics and need of Data Science and Big Data, Applications of Data Science, Data explosion, 5 V's of Big Data, Relationship between Data Science and Information Science, Business intelligence versus Data Science, Data Science Life Cycle, Data: Data Types, Data Collection. Need of Data wrangling, Methods: Data Cleaning, Data Integration, Data Reduction, Data Transformation, Data Discretization.		
<b>#Exemplar/Case Studies</b>	Create academic performance dataset of students and perform data pre-processing using techniques of data cleaning and data transformation.	
<b>*Mapping of Course Outcomes for Unit I</b>	CO1	
<b>Unit II</b>	<b>Statistical Inference</b>	<b>07 Hours</b>
Need of statistics in Data Science and Big Data Analytics, <b>Measures of Central Tendency:</b> Mean, Median, Mode, Mid-range. <b>Measures of Dispersion:</b> Range, Variance, Mean Deviation, Standard Deviation. Bayes theorem, Basics and need of hypothesis and hypothesis testing, Pearson Correlation, Sample Hypothesis testing, Chi-Square Tests, t-test.		
<b>#Exemplar/Case Studies</b>	For an employee dataset, create measure of central tendency and its measure of dispersion for statistical analysis of given data.	
<b>*Mapping of Course Outcomes for Unit II</b>	CO2	
<b>Unit III</b>	<b>Big Data Analytics Life Cycle</b>	<b>07 Hours</b>
Introduction to Big Data, sources of Big Data, <b>Data Analytic Lifecycle:</b> Introduction, Phase 1: Discovery, Phase 2: Data Preparation, Phase 3: Model Planning, Phase 4: Model Building, Phase 5: Communication results, Phase 6: Operation alize.		

#Exemplar/Case Studies	Case study: Global Innovation Social Network and Analysis (GINA).	
*Mapping of Course Outcomes for Unit III	CO3	
Unit IV	Predictive Big Data Analytics with Python	07 Hours
Introduction, Essential Python Libraries, Basic examples. Data Preprocessing: Removing Duplicates, Transformation of Data using function or mapping, replacing values, Handling Missing Data. Analytics Types: Predictive, Descriptive and Prescriptive. Association Rules: Apriori Algorithm, FP growth. Regression: Linear Regression, Logistic Regression. Classification: Naïve Bayes, Decision Trees. Introduction to Scikit-learn, Installations, Dataset, mat plotlib, filling missing values, Regression and Classification using Scikit-learn.		
#Exemplar/Case Studies	Use IRIS dataset from Scikit and apply data preprocessing methods	
*Mapping of Course Outcomes for Unit IV	CO4,CO2	
Unit V	Big Data Analytics and Model Evaluation	07 Hours
Clustering Algorithms: K-Means, Hierarchical Clustering, Time-series analysis. Introduction to Text Analysis: Text-preprocessing, Bag of words, TF-IDF and topics. Need and Introduction to social network analysis, Introduction to business analysis. Model Evaluation and Selection: Metrics for Evaluating Classifier Performance, Holdout Method and Random Sub sampling, Parameter Tuning and Optimization, Result Interpretation, Clustering and Time-series analysis using Scikit-learn, sklearn. metrics, Confusion matrix, AUC-ROC Curves, Elbow plot.		
#Exemplar/Case Studies	Use IRIS dataset from Scikit and apply K-means clustering methods	
*Mapping of Course Outcomes for Unit V	CO4, CO2	
Unit VI	Data Visualization and Hadoop	07 Hours
Introduction to Data Visualization, Challenges to Big data visualization, Types of data visualization, Data Visualization Techniques, Visualizing Big Data, Tools used in Data Visualization, Hadoop ecosystem, Map Reduce, Pig, Hive, Analytical techniques used in Big data visualization. Data Visualization using Python: Line plot, Scatter plot, Histogram, Density plot, Box- plot.		
#Exemplar/Case Studies	Use IRIS dataset from Scikit and plot 2D views of the dataset	
*Mapping of Course Outcomes for Unit VI	CO5, CO6	
Learning Resources		
Text Books:		
<div>1. David Dietrich, Barry Hiller, “Data Science and Big Data Analytics”, EMC education services, Wiley publication, 2012, ISBN0-07-120413-X</div> <div>2. Jiawei Han, Micheline Kamber, and Jian Pie, “Data Mining: Concepts and Techniques” Elsevier Publishers Third Edition, ISBN: 9780123814791, 9780123814807</div>		
Reference Books :		
<div>1. EMC Education Services, “Data Science and Big Data Analytics- Discovering, analyzing Visualizing and Presenting Data”</div> <div>2. DT Editorial Services, “Big Data, Black Book”, DT Editorial Services, ISBN: 9789351197577, 2016 Edition</div> <div>3. Chirag Shah, “A Hands-On Introduction To Data Science”, Cambridge University Press, (2020), ISBN : ISBN 978-1-108-47244-9</div> <div>4. Wes McKinney, “Python for Data Analysis ”, O' Reilly media, ISBN: 978-1-449-31979-3</div> <div>5. Trent Hauk, “Scikit-learn Cookbook”, Packt Publishing, ISBN: 9781787286382</div>		

6. Jenny Kim, Benjamin Bengfort, “Data Analytics with Hadoop”, OReilly Media, Inc., ISBN: 9781491913703
7. Venkat Ankam, “Big Data Analytics”, Packt Publishing, ISBN: 9781785884696
8. Seema Acharya, Subhashini Chellappan, “Big Data And Analytics”, Wiley publi ISBN: 9788126579518


[Home](#)
**e-Books :**

- An Introduction to Statistical Learning by Gareth James  
<https://www.ime.unicamp.br/~dias/Intoduction%20to%20Statistical%20Learning.pdf>
- Python Data Science Handbook by Jake VanderPlas  
<https://tanthiamhuat.files.wordpress.com/2018/04/pythondatasciencehandbook.pdf>
- Introducing Data Science by Davy Ciele, Manning Publications
- Introducing Data Science [PDF]
- Handbook for visualizing : a handbook for data driven design by Andy krik
- A Handbook for Data Driven Design
- An introduction to data Science :  
<https://docs.google.com/file/d/0B6iefdnF22XQeVZDSkxjZ0Z5VUE/edit?pli=1>
- Hadoop Tutorial :  
[https://www.tutorialspoint.com/hadoop/hadoop\\_tutorial.pdf?utm\\_source=7&utm\\_medium=affiliate&utm\\_content=5f34cd37cdf1050001b09537&utm\\_campaign=Admitad&utm\\_term=761c575424fc4a6b48d02f72157eb578](https://www.tutorialspoint.com/hadoop/hadoop_tutorial.pdf?utm_source=7&utm_medium=affiliate&utm_content=5f34cd37cdf1050001b09537&utm_campaign=Admitad&utm_term=761c575424fc4a6b48d02f72157eb578)
- Learning with Python; How to think like a computer scientist:  
<http://openbookproject.net/thinkcs/python/english3e/>
- Python for everybody:  
[http://do1.dr-chuck.com/pythonlearn/EN\\_us/pythonlearn.pdf](http://do1.dr-chuck.com/pythonlearn/EN_us/pythonlearn.pdf)
- Scikit Learn Tutorial  
<https://scikit-learn.org/stable/>

**MOOCs Courses links:**

- Computer Science and Engineering - NOC:Data Science for Engineers
- Computer Science and Engineering - NOC:Python for Data Science
- Computer Science and Engineering - NOC:Data Mining
- Computer Science and Engineering - NOC:Big Data Computing
- Big Data Computing - Course

**@ The CO-PO Mapping Matrix**

CO/ PO	PO1	PO2	PO3	PO4	PO5	PO6	PO7	PO8	PO9	PO10	PO11	PO12
CO1	1	3	2	1	-	-	-	-	1	-	-	1
CO2	1	2	1	2	-	1	-	-	1	-	-	1
CO3	2	1	2	1	-	1	-	-	1	-	-	1
CO4	1	2	2	2	2	-	-	-	1	-	-	1
CO5	1	2	2	1	2	-	-	-	1	-	-	1
CO6	1	2	1	2	2	-	-	-	1	-	-	1

**Savitribai Phule Pune University**  
**Third Year of Computer Engineering (2019 Course)**  
**310252: Web Technology**


[Home](#)

**Teaching Scheme:**  
**Theory : 04 Hours/Week**

**Credit: 03**

**Examination Scheme:**  
**Mid-Sem (TH) : 30 Marks**  
**End-Sem (TH): 70 Marks**

**Prerequisites Courses:** Database Management Systems (310341),  
 Computer Networks and Security (310244)

**Companion Course:** Web Technology Laboratory (310257)

**Course Objectives:**

- To learn the fundamentals of web essentials and markup languages
- To use the Client side technologies in web development
- To use the Server side technologies in web development
- To understand the web services and frameworks

**Course Outcomes:**

On completion of the course, learners should be able to

**CO1:** Implement and analyze behavior of web pages using HTML and CSS

**CO2:** Apply the client side technologies for web development

**CO3:** Analyze the concepts of Servlet and JSP

**CO4:** Analyze the Web services and frameworks

**CO5:** Apply the server side technologies for web development

**CO6:** Create the effective web applications for business functionalities using latest web development platforms

**Course Contents**

**Unit I**

**Web Essentials and Mark-up language- HTML**

**07 Hours**

The Internet, basic internet protocols, the World Wide Web, HTTP Request message, HTTP response message, web clients, web servers. **HTML:** Introduction, history and versions. **HTML elements:** headings, paragraphs, line break, colors and fonts, links, frames, lists, tables, images and forms, Difference between HTML and HTML5. **CSS:** Introduction to Style Sheet, CSS features, CSS core syntax, Style sheets and HTML, Style rule cascading and inheritance, text properties. Bootstrap.

**#Exemplar/Case Studies**

Create a style sheet suitable for blogging application using HTML and using style sheet

**\*Mapping of Course Outcomes for Unit I**

CO1

**Unit II**

**Client Side Technologies: JavaScript and DOM**

**07 Hours**

**JavaScript:** Introduction to JavaScript, JavaScript in perspective, basic syntax, variables and data types, statements, operators, literals, functions, objects, arrays, built in objects, JavaScript debuggers. **DOM:** Introduction to Document Object Model, DOM history and levels, intrinsic event handling, modifying element style, the document tree, DOM event handling, jQuery, Overview of Angular JS.

**#Exemplar/Case Studies**

Enhancement in created blogging application using JavaScript (Add Entry feature)

**\*Mapping of Course Outcomes for Unit II**

CO2



Unit III	Java Servlets and XML	07 Hours
<b>Servlet:</b> Servlet architecture overview, A “Hello World” servlet, Servlets generating dynamic content, Servlet life cycle, parameter data, sessions, cookies, URL rewriting, other Servlet capabilities, data storage, Servlets concurrency, databases (MySQL) and Java Servlets. <b>XML:</b> XML documents and vocabularies, XML declaration, XML Namespaces, DOM based XML processing, transforming XML documents, DTD: Schema, elements, attributes. <b>AJAX:</b> Introduction, Working of AJAX.		
#Exemplar/Case Studies	Develop server-side code for blogging application	
*Mapping of Course Outcomes for Unit III	CO3	
Unit IV	JSP and Web Services	07 Hours
<b>JSP:</b> Introduction to Java Server Pages, JSP and Servlets, running JSP applications, Basic JSP, JavaBeans classes and JSP, Support for the Model-View-Controller paradigm, JSP related technologies. <b>Web Services:</b> Web Service concepts, Writing a Java Web Service, Writing a Java web service client, Describing Web Services: WSDL, Communicating Object data: SOAP. <b>Struts:</b> Overview, architecture, configuration, actions, interceptors, result types, validations, localization, exception handling, annotations.		
#Exemplar/Case Studies	Transform the blogging application from a loose collection of various resources (servlets, HTML documents, etc.) to an integrated web application that follows the MVC paradigm	
*Mapping of Course Outcomes for Unit IV	CO3, CO4	
Unit V	Server Side Scripting Languages	07 Hours
<b>PHP:</b> Introduction to PHP, uses of PHP, general syntactic characteristics, Primitives, operations and expressions, output, control statements, arrays, functions, pattern matching, form handling, files, cookies, session tracking, using MySQL with PHP, WAP and WML. <b>Introduction to ASP.NET:</b> Overview of the .NET Framework, Overview of C#, Introduction to ASP.NET, ASP.NET Controls, Web Services. Overview of Node JS.		
#Exemplar/Case Studies	Use of PHP in developing blogging application.	
*Mapping of Course Outcomes for Unit V	CO5, CO6	
Unit VI	Ruby and Rails	07 Hours
<b>Introduction to Ruby:</b> Origins & uses of Ruby, scalar types and their operations, simple input and output, control statements, fundamentals of arrays, hashes, methods, classes, code blocks and iterators, pattern matching. <b>Introduction to Rails:</b> Overview of Rails, Document Requests, Processing Forms, Rails Applications and Databases, Layouts, Rails with Ajax. Introduction to EJB.		
#Exemplar/Case Studies	Study of dynamic web product development using ruby and rails	
*Mapping of Course Outcomes for Unit VI	CO6	
Learning Resources		
<b>Text Books:</b> 1. Jeffrey C.Jackson, "Web Technologies: A Computer Science Perspective", Second Edition, Pearson Education, 2007, ISBN 978-0131856035		

2. Robert W. Sebesta, "Programming the World Wide Web", 4th Edition, Pearson education, 2008

**Reference Books :**

1. Marty Hall, Larry Brown, "Core Web Programming", Second Edition, Pearson Education, 2001, ISBN 978-0130897930.
2. H.M. Deitel, P.J. Deitel and A.B. Goldberg, "Internet & World Wide Web How To Program", Third Edition, Pearson Education, 2006, ISBN 978-0131752429.
3. Chris Bates, "Web Programming Building Internet Applications", 3rd Edition, Wiley India, 2006.
4. Xue Bai et al, "The web Warrior Guide to Web Programming", Thomson, 2003.

**e-Books :**

- <https://www.w3.org/html/>
- HTML, The Complete Reference <http://www.htmlref.com/>
- <http://w3schools.org/>
- <http://php.net/>
- <https://jquery.com/>
- <https://developer.mozilla.org/en-US/docs/AJAX>
- <http://www.tutorialspoint.com/css/>

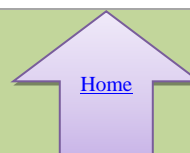
**MOOCs Courses link:**

- <http://www.nptelvideos.in/2012/11/internet-technologies.html>
- <https://freevideolectures.com/course/2308/internet-technology/25video> lecture by Prof. Indranil Sengupta, IIT, Kharagpur
- <https://www.digimat.in/nptel/courses/video/106105191/L01.html>
- [http://www.nptelvideos.com/php/php\\_video\\_tutorials.php](http://www.nptelvideos.com/php/php_video_tutorials.php)

**@ The CO-PO Mapping Matrix**

CO/ PO	PO1	PO2	PO3	PO4	PO5	PO6	PO7	PO8	PO9	PO 10	PO 11	PO12
CO1	1	1	2	1	1	-	-	-	-	-	-	-
CO2	-	2	1	3	1	-	-	-	1	-	-	-
CO3	2	-	2	1	-	1	-	-	-	-	1	-
CO4	1	3	1	2	2	1	-	1	-	-	-	1
CO5	1	1	2	-	3	-	1	1	-	1	-	-
CO6	2	1	-	2	1	1	-	1	-	-	-	-

**Savitribai Phule Pune University**  
**Third Year of Computer Engineering (2019 Course)**  
**310253: Artificial Intelligence**



<b>Teaching Scheme:</b> <b>Theory: 04 Hours/Week</b>	<b>Credit: 03</b>	<b>Examination Scheme:</b> <b>Mid-Sem (TH) : 30 Marks</b> <b>End-Sem (TH): 70 Marks</b>
---	-------------------	---

**Prerequisites Courses:** Programming and Problem solving (110005),  
Data Structures and Algorithms (210252)

**Companion Course:** Laboratory Practice II (310258)

**Course Objectives:**

- To understand the concept of Artificial Intelligence (AI) in the form of various Intellectual tasks
- To understand Problem Solving using various peculiar search strategies for AI
- To understand multi-agent environment in competitive environment
- To acquaint with the fundamentals of knowledge and reasoning
- To devise plan of action to achieve goals as a critical part of AI
- To develop a mind to solve real world problems unconventionally with optimality

**Course Outcomes:**

After completion of the course, students should be able to

- CO1:** Identify and apply suitable Intelligent agents for various AI applications  
**CO2:** Build smart system using different informed search / uninformed search or heuristic approaches  
**CO3:** Identify knowledge associated and represent it by ontological engineering to plan a strategy to solve given problem  
**CO4:** Apply the suitable algorithms to solve AI problems  
**CO5:** Implement ideas underlying modern logical inference systems  
**CO6:** Represent complex problems with expressive yet carefully constrained language of representation

**Course Contents**

<b>Unit I</b>	<b>Introduction</b>	<b>07 Hours</b>
Introduction to Artificial Intelligence, Foundations of Artificial Intelligence, History of Artificial Intelligence, State of the Art, Risks and Benefits of AI, Intelligent Agents, Agents and Environments, Good Behavior: Concept of Rationality, Nature of Environments, Structure of Agents.		
<b>#Exemplar/Case Studies</b>	Kroger: How This U.S. Retail Giant Is Using AI And Robots To Prepare For The 4th Industrial Revolution	
<b>*Mapping of Course Outcomes for Unit I</b>	CO1, CO4	
<b>Unit II</b>	<b>Problem-solving</b>	<b>07 Hours</b>
Solving Problems by Searching, Problem-Solving Agents, Example Problems, Search Algorithms, Uninformed Search Strategies, Informed (Heuristic) Search Strategies, Heuristic Functions, Search in Complex Environments, Local Search and Optimization Problems.		
<b>#Exemplar/Case Studies</b>	4th Industrial Revolution Using AI, Big Data And Robotics	
<b>*Mapping of Course Outcomes for Unit II</b>	CO2, CO4	

Unit III	Adversarial Search and Games	07 Hours
Game Theory, Optimal Decisions in Games, Heuristic Alpha–Beta Tree Search, Monte Carlo Tree Search, Stochastic Games, Partially Observable Games, Limitations of Game Search Algorithms, Constraint Satisfaction Problems (CSP), Constraint Propagation: Inference in CSPs, Backtracking Search for CSPs.		
#Exemplar/Case Studies	Machine Learning At Google: The Amazing Use Case Of Becoming A Fully Sustainable Business	
*Mapping of Course Outcomes for Unit III	CO3, CO4	
Unit IV	Knowledge	07 Hours
Logical Agents, Knowledge-Based Agents, The Wumpus World, Logic, Propositional Logic: A Very Simple Logic, Propositional Theorem Proving, Effective Propositional Model Checking, Agents Based on Propositional Logic, First-Order Logic, Representation Revisited, Syntax and Semantics of First-Order Logic, Using First-Order Logic, Knowledge Engineering in First-Order Logic.		
#Exemplar/Case Studies	BBC To Launch AI - Enabled Interactive Radio Show For Amazon Echo And Google Home Chat bots	
*Mapping of Course Outcomes for Unit IV	CO3, CO4	
Unit V	Reasoning	07 Hours
Inference in First-Order Logic, Propositional vs. First-Order Inference, Unification and First-Order Inference, Forward Chaining, Backward Chaining, Resolution, Knowledge Representation, Ontological Engineering, Categories and Objects, Events, Mental Objects and Modal Logic, Reasoning Systems for Categories, Reasoning with Default Information		
#Exemplar/Case Studies	The Amazing Ways How Wikipedia Uses Artificial Intelligence	
*Mapping of Course Outcomes for Unit V	CO4, CO5	
Unit VI	Planning	07 Hours
Automated Planning, Classical Planning, Algorithms for Classical Planning, Heuristics for Planning, Hierarchical Planning, Planning and Acting in Nondeterministic Domains, Time, Schedules, and Resources, Analysis of Planning Approaches, Limits of AI, Ethics of AI, Future of AI, AI Components, AI Architectures.		
#Exemplar/Case Studies	The Amazing Ways Samsung Is Using Big Data, Artificial Intelligence And Robots To Drive Performance	
*Mapping of Course Outcomes for Unit VI	CO4, CO6	
Learning Resources		
<b>Text Books:</b> 1. Stuart Russell and Peter Norvig, “Artificial Intelligence: A Modern Approach”, Third edition, Pearson, 2003, ISBN :10: 0136042597 2. Deepak Khemani, “A First Course in Artificial Intelligence”, McGraw Hill Education(India), 2013, ISBN : 978-1-25-902998-1 3. Elaine Rich, Kevin Knight and Nair, “Artificial Intelligence”, TMH, ISBN-978-0-07-008770-5		

**Reference Books:**

1. Nilsson Nils J , “Artificial Intelligence: A new Synthesis”, Morgan Kaufmann Publishers Inc. San Francisco, CA, ISBN: 978-1-55-860467-4
2. Patrick Henry Winston, “Artificial Intelligence”, Addison-Wesley Publishing Company, ISBN: 0-201-53377-4
3. Andries P. Engelbrecht-Computational Intelligence: An Introduction, 2nd Edition-Wiley India- ISBN: 978-0-470-51250-0
4. Dr. Lavika Goel, “Artificial Intelligence: Concepts and Applications”, Wiley publication, ISBN: 9788126519934
5. Dr. Nilakshi Jain, “Artificial Intelligence, As per AICTE: Making a System Intelligent”, Wiley publication, ISBN: 9788126579945

**e-Books :**

- <https://cs.calvin.edu/courses/cs/344/kvlinden/resources/AIMA-3rd-edition.pdf>
- <https://www.cin.ufpe.br/~tf12/artificial-intelligence-modern-approach.9780131038059.25368.pdf>
- <http://aima.cs.berkeley.edu/>

**MOOCs Courses link:**

- <https://nptel.ac.in/courses/106/102/106102220/>
- <https://nptel.ac.in/courses/106/105/106105077/>
- <https://nptel.ac.in/courses/106/105/106105078/>
- <https://nptel.ac.in/courses/106/105/106105079/>

**@ The CO-PO Mapping Matrix**

CO/ PO	PO1	PO2	PO3	PO4	PO5	PO6	PO7	PO8	PO9	PO10	PO11	PO12
CO1	1	2	2	1	-	-	1	3	-	2	-	-
CO2	1	3	3	2	3	1	-	3	1	2	-	-
CO3	3	2	2	2	1	1	1	-	-	2	-	-
CO4	1	2	2	1	-	-	1	3	1	2	-	-
CO5	1	2	2	1	-	-	1	3	1	2	-	-
CO6	1	2	2	1	-	-	1	3	1	2	-	-

**Savitribai Phule Pune University**  
**Third Year of Computer Engineering (2019 Course)**  
**Elective II**  
**310254(A): Information Security**



<b>Teaching Scheme:</b> <b>Theory: 04 Hours/Week</b>	<b>Credit: 03</b>	<b>Examination Scheme:</b> <b>Mid-Sem (TH) : 30 Marks</b> <b>End-Sem (TH): 70 Marks</b>
---	-------------------	---

**Prerequisites Courses:** --Computer Networks and Security (310244)

**Companion Course:** --Laboratory Practice II (310258)

**Course Objectives:**

- To understand the fundamental approaches, principles and apply these concepts in Information Security
- To acquire the knowledge of mathematics for cryptography, understand the concepts of basic cryptography
- To learn standard algorithms and protocols employed to provide confidentiality, integrity and authenticity
- To acquire the knowledge of security protocol deployed in web security
- To study Information Security tools

**Course Outcomes:**

On completion of the course, learners should be able to

**CO1:** Model the cyber security threats and apply formal procedures to defend the attacks

**CO2:** Apply appropriate cryptographic techniques by learning symmetric and asymmetric key cryptography

**CO3:** Design and analyze web security solutions by deploying various cryptographic techniques along with data integrity algorithms

**CO4:** Identify and Evaluate Information Security threats and vulnerabilities in Information systems and apply security measures to real time scenarios

**CO5:** Demonstrate the use of standards and cyber laws to enhance Information Security in the development process and infrastructure protection

**Course Contents**

<b>Unit I</b>	<b>Introduction to Information Security</b>	<b>05 Hours</b>
Foundations of Security, Computer Security Concepts, The OSI Security Architecture, Security attacks, Security services, Security mechanism, A Model for Network Security.		
<b>#Exemplar/Case Studies</b>	Open Source/ Free/ Trial Tools: Clam AV antivirus engine, Anti Phishing, Anti Spyware, Wireshark	
<b>*Mapping of Course Outcomes for Unit I</b>	CO1	
<b>Unit II</b>	<b>Symmetric Key Cryptography</b>	<b>07 Hours</b>
Classical Encryption Techniques: Stream Ciphers, Substitution Techniques: Caesar Cipher, Mono alphabetic Ciphers, Play fair Cipher, Hill Cipher, Poly alphabetic Ciphers, Transposition Techniques, Block Ciphers and Data Encryption standards, 3DES, Advanced Encryption standard		
<b>#Exemplar/Case Studies</b>	Open Source/ Free/ Trial Tools: crypt tool	
<b>*Mapping of Course Outcomes for Unit II</b>	CO2	
<b>Unit III</b>	<b>Asymmetric Key Cryptography</b>	<b>07 Hours</b>



<b>Number theory:</b> Prime number, Fermat and Euler theorems , Testing for primality, Chinese remainder theorem, discrete logarithm, Public Key Cryptography and RSA, Key Management, Diffie-Hellman key exchange, El Gamal algorithm, Elliptic Curve Cryptography		
<b>#Exemplar/Case Studies</b>	Open Source/ Free/ Trial Tools: crypt tool	
<b>*Mapping of Course Outcomes for Unit III</b>	CO2	
<b>Unit IV</b>	<b>Data Integrity Algorithms And Web Security</b>	<b>09 Hours</b>
<b>Cryptographic Hash Functions:</b> Applications of Cryptographic Hash Functions, Two Simple Hash Functions, Requirements and Security, Hash Functions Based on Cipher Block Chaining, Secure Hash Algorithm (SHA), SHA-3, MD4, MD5. <b>Message Authentication Codes:</b> Message Authentication Requirements, Message Authentication Functions, Requirements for Message Authentication Codes, Security of MACs. <b>Digital Signatures:</b> Digital Signatures, Schemes, Digital Signature standard, PKI X.509 Certificate. Web Security issues, HTTPS, SSH, Email security: PGP, S/MIME, IP Security : IPsec		
<b>#Exemplar/Case Studies</b>	Open Source/ Free/ Trial Tools: Open SSL, Hash Calculator Tool : MD5, SHA1, SHA256, SHA 512	
<b>*Mapping of Course Outcomes for Unit IV</b>	CO3	
<b>Unit V</b>	<b>Network and System Security</b>	<b>07 Hours</b>
The OSI Security architecture, Access Control, Flooding attacks, DOS, Distributed DOS attacks Intrusion detection, Host based and network based Honeypot, Firewall and Intrusion prevention system, Need of firewall, Firewall characteristics and access policy, Types of Firewall, DMZ networks, <b>Intrusion prevention system:</b> Host based, Network based, Hybrid. Operating system Security, Application Security, Security maintenance, Multilevel Security, Multilevel Security for role based access control, Concepts of trusted system, Trusted computing.		
<b>#Exemplar/Case Studies</b>	Open Source/ Free/ Trial Tools: DOS Attacks, DDOS attacks, Wireshark, Cain and Abel, iptables/ Windows Firewall, Suricata, fail2ban, Snort.	
<b>*Mapping of Course Outcomes for Unit V</b>	CO4	
<b>Unit VI</b>	<b>Cyber Security and Tools</b>	<b>07 Hours</b>
Introduction, Cybercrime and Information Security, Classification of Cybercrimes, The legal perspectives-Indian perspective, Global perspective, Categories of Cybercrime, Social Engineering, Cyber stalking, Proxy servers and Anonymizers, Phishing, Password Cracking, Key-loggers and Spywares, The Indian IT Act-Challenges, Amendments, Challenges to Indian Law and Cybercrime Scenario in India, Indian IT Act.		
<b>#Exemplar/Case Studies</b>	Study of any two network security scanners: Nmap, Metasploit, Open VAS, Aircrack,Nikito,Samurai,Safe3etc.	
<b>*Mapping of Course Outcomes for Unit VI</b>	CO5	
<b>Learning Resources</b>		
<b>Text Books :</b>		
1. William Stallings, “Cryptography and Network Security Principals and Practice”, Seventh edition, Pearson , ISBN : 978-1-292-15858		
2. William Stallings, Lawrie Brown, “Computer Security Principles and Practice”, 3rd_Edition, Pearson , ISBN : 978-0-13-3777392-7		
3. Nina Godbole, Sumit Belapure, “Cyber Security”. Wiley, ISBN: 978-81-265-2179-1		

**Reference Books :**

1. Atul Kahate, "Cryptography and Network Security", 3e, McGraw Hill Education
2. V.K. Pachghare, "Cryptography and Information Security", PHI Learning
3. Bernard Menezes, "Network Security and Cryptography", Cengage Learning India, 2014, ISBN No.: 8131513491
4. JoshephKizza, "Computer Network Security and Cyber Ethics", McFarland & Company, Inc., Publishers , Fourth Edition
5. Michael Whitman and Herbert Matford, "Principles of Information Security", Course Technnology Ink, 7th edition
6. Neena Godbole, "Information Systems Security, 2ed: Security Management, Metrics, Frameworks and Best Practices" , Wiley publication, ISBN: 9788126564057

**e-Books :**


- Introduction to Cyber Security, "<http://www.uou.ac.in/sites/default/files/slm/FCS.pdf>", by Dr. Jeetendra Pande | Uttarakhand Open University, Haldwani
- "Information Security, The complete reference", Second Edition, Mark Rhodes-Ousley, McGrawHill

**MOOCs Courses link:**

- NPTEL course on <https://nptel.ac.in/courses/106/106/106106129/>(IIT Madras, Prof. V.Kamakoti)
- Introduction to cyber security, "[https://swayam.gov.in/nd2\\_nou19\\_cs08/preview](https://swayam.gov.in/nd2_nou19_cs08/preview)" by Dr. Jeetendra Pande | Uttarakhand Open University, Haldwani

**@ The CO-PO Mapping Matrix**

CO/ PO	PO1	PO2	PO3	PO4	PO5	PO6	PO7	PO8	PO9	PO10	PO11	PO12
CO1	3	3	2	2	-	2	-	1	-	-	-	1
CO2	3	3	2	3	-	2	-	-	-	-	-	-
CO3	3	3	2	3	-	2	-	-	-	1	-	-
CO4	3	3	2	2	-	-	1	-	-	-		-
CO5	3	2	1	2	-	2	1	2	-	1	1	1

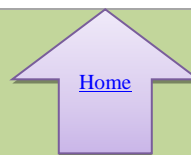
<b>Savitribai Phule Pune University</b> <b>Third Year of Computer Engineering (2019 Course)</b> <b>Elective II</b> <b>310254(B): Augmented and Virtual Reality</b>			
<b>Teaching Scheme:</b> <b>Theory: 04 Hours/Week</b>	<b>Credit: 03</b>	<b>Examination Scheme:</b> <b>Mid-Semester (TH) : 30 Marks</b> <b>End-Sem (TH): 70 Marks</b>	
<b>Prerequisites Courses:</b> Computer Graphics (210244)			
<b>Companion Course:</b> Laboratory Practice II (310258)			
<b>Course Objectives:</b> <ul style="list-style-type: none"> <li>To understand fundamentals of augmented and virtual reality</li> <li>To describe various elements and components used in AR/VR Hardware and Software</li> <li>To understand the methods used for representing and rendering the virtual world</li> <li>To create Augmented Reality application that allows users to interact with the immersive 3D world</li> </ul>			
<b>Course Outcomes:</b> On completion of the course, learners should be able to <b>CO1:</b> Understand the basics of Augmented and Virtual reality systems and list their applications <b>CO2:</b> Describe interface to the Virtual World with the help of input and output devices <b>CO3:</b> Explain representation and rendering system in the context of Virtual Reality <b>CO4:</b> Analyze manipulation, navigation and interaction of elements in the virtual world <b>CO5:</b> Summarize the basic concepts and hardware of Augmented Reality system <b>CO6:</b> Create Mobile Augmented Reality using Augmented Reality techniques and software			
Course Contents			
Unit I	Introduction	06 Hours	
<b>Virtual Reality (VR):</b> Introduction, Key Elements of VR, Experience, History, Applications. <b>Augmented Reality (AR):</b> Introduction, History, Key Aspects, and Applications.			
#Exemplar/Case Studies	Timeline of evolution of AR from VR and Case study of a single application using both VR and AR technologies		
*Mapping of Course Outcomes for Unit I	CO1		
Unit II	Interface to the Virtual World	08 Hours	
<b>Input:</b> User Monitoring, Position Tracking, Body Tracking, Physical input Devices, Speech Recognition (Audio Input) and World Monitoring: Persistent Virtual Worlds, Bringing the Real World into the Virtual World. <b>Output:</b> <b>Visual Displays:</b> Properties of Visual Displays, Monitor-based or Fishtank-VR, Projection-based VR, Head-based VR, See-through Head-based Displays, Handheld VR. <b>Aural Displays:</b> Properties of Aural Displays, Head-based Aural Displays- Headphones, Stationary Aural Displays-Speakers. <b>Haptic Displays:</b> Properties of Haptic Displays, Tactile Haptic Displays, End-effector Displays, Robotically Operated Shape Displays, Vestibular and Other Senses.			
#Exemplar/Case Studies	Study the use of Virtual Reality at NASA		

<b>*Mapping of Course Outcomes for Unit II</b>	CO2	
<b>Unit III</b>	<b>Representing and Rendering the Virtual World</b>	<b>08 Hours</b>
<b>Representation of the Virtual World:</b> Visual Representation in Virtual Reality, Aural Representation and Haptic Representation in Virtual Reality. <b>Rendering Systems:</b> <b>Visual Rendering Systems:</b> Visual Rendering Methods, Geometrically Based Rendering Systems, Non-geometric Rendering Systems, Rendering Complex Visual Scenes, Computer Graphics System Requirements. <b>Aural Rendering Systems:</b> Visual Rendering Methods, Rendering Complex Sounds, Sound-Generation Hardware, Internal Computer Representation. <b>Haptic Rendering Systems :</b> Haptic Rendering Methods, Rendering Complex Haptic Scenes with Force Displays, Haptic Rendering Techniques.		
<b>#Exemplar/Case Studies</b>	GHOST (General Haptics Open Software Toolkit) software development toolkit.	
<b>*Mapping of Course Outcomes for Unit III</b>	CO3	
<b>Unit IV</b>	<b>Interacting with the Virtual World and Virtual Reality Experience</b>	<b>07 Hours</b>
User Interface Metaphors, Manipulating a Virtual World, Properties of Manipulation, Manipulation Operations, Navigating in a Virtual World-Way finding and Travelling, Classes of Travel Methods Interacting with Others-Shared Experience, Collaborative Interaction, Interacting with the VR System, Immersion, Rules of the Virtual World: Physics, Substance of the Virtual World.		
<b>#Exemplar/Case Studies</b>	Side effects of using VR systems/ VR sickness and Study of Iterative design of any VR game.	
<b>*Mapping of Course Outcomes for Unit IV</b>	CO4	
<b>Unit V</b>	<b>Augmented Reality</b>	<b>06 Hours</b>
<b>Concepts:</b> Computer Graphics, Dimensionality, Depth Cues, Registration and Latency, Working of Augmented Reality, Augmented Reality Hardware (Sensors, Processors, Displays), Ingredients of an AR Experience.		
<b>#Exemplar/Case Studies</b>	Augmented Reality (AR) and Virtual Reality (VR) headsets mainly find applications in gaming, movies, and other forms of entertainment. French startup Lynx has manufactured a standalone Mixed Reality (MR) headset for entertainment, medical, industrial, and defense applications. Analyze the technical specifications of Lynx – Mixed Reality Headset	
<b>*Mapping of Course Outcomes for Unit V</b>	CO1, CO5	
<b>Unit VI</b>	<b>Augmented Reality Software and Mobile Augmented Reality</b>	<b>07 Hours</b>
Augmented Reality Systems, Software Components, Software Tools for Content Creation, Interaction in Augmented Reality, <b>Augmented Reality Techniques:</b> Marker based and Marker less tracking, Mobile Augmented Reality.		

#Exemplar/Case Studies	Case study of Google Maps AR navigation and its use
*Mapping of Course Outcomes for Unit VI	CO6
<b>Learning Resources</b>	
<b>Text Books:</b>	
<ol style="list-style-type: none"> <li>1. William R Sherman and Alan B Craig, “Understanding Virtual Reality: Interface, Application and Design”, (The Morgan Kaufmann Series in Computer Graphics), Morgan Kaufmann Publishers, San Francisco, CA, 2002</li> <li>2. Alan B Craig, “Understanding Augmented Reality, Concepts and Applications”, Morgan Kaufmann Publishers, ISBN:978-0240824086</li> </ol>	
<b>Reference Books:</b>	
<ol style="list-style-type: none"> <li>1. Steven M. LaValle, “Virtual Reality”, Cambridge University Press, 2016</li> <li>2. Alan B Craig, William R Sherman and Jeffrey D Will, “Developing Virtual Reality Applications: Foundations of Effective Design”, Morgan Kaufmann, 2009.</li> <li>3. Schmalstieg / Hollerer, “Augmented Reality: Principles &amp; Practice”, Pearson Education India; First edition (12 October 2016), ISBN-10: 9332578494</li> <li>4. Sanni Siltanen, “Theory and applications of marker-based augmented reality”, Julkaisija – Utgivare Publisher. 2012. ISBN 978-951-38-7449-0</li> </ol>	
<b>e-Books :</b>	
<ul style="list-style-type: none"> <li>• <a href="http://lavallo.pl/vr/book.html">http://lavallo.pl/vr/book.html</a></li> <li>• <a href="https://www.vttresearch.com/sites/default/files/pdf/science/2012/S3.pdf">https://www.vttresearch.com/sites/default/files/pdf/science/2012/S3.pdf</a></li> </ul>	
<b>MOOC Courses link:</b>	
<ul style="list-style-type: none"> <li>• <a href="https://nptel.ac.in/courses/106/106/106106138/">https://nptel.ac.in/courses/106/106/106106138/</a></li> <li>• <a href="https://www.coursera.org/learn/introduction-virtual-reality">https://www.coursera.org/learn/introduction-virtual-reality</a></li> <li>• <a href="https://www.coursera.org/learn/ar">https://www.coursera.org/learn/ar</a></li> </ul>	

<b>@ The CO-PO Mapping Matrix</b>												
CO/ PO	PO1	PO2	PO3	PO4	PO5	PO6	PO7	PO8	PO9	PO10	PO11	PO12
CO1	-	1	2	1	-	-	-	-	-	-	-	-
CO2	1	2	2	-	-	-	-	-	-	-	-	-
CO3	1	2	2	1	2	-	-	-	-	-	-	1
CO4	1	2	2	-	2	-	-	-	-	-	-	1
CO5	1	1	2	2	1	-	-	-	-	-	-	2
CO6	1	2	2	2	3	-	-	-	-	-	-	2

**Savitribai Phule Pune University**  
**Third Year of Computer Engineering (2019 Course)**  
**Elective II**  
**310254(C): Cloud Computing**



<b>Teaching Scheme:</b> <b>Theory: 04 Hours/Week</b>	<b>Credit: 03</b>	<b>Examination Scheme:</b> <b>Mid-Semester (TH) : 30 Marks</b> <b>End-Sem (TH): 70 Marks</b>
---	-------------------	--

**Prerequisites Courses:** Computer Networks and Security(310244), Distributed Systems (310245C)

**Companion Course:** Laboratory Practice II (310258)

**Course Objectives:**

- To study fundamental concepts of cloud computing
- To learn various data storage methods on cloud
- To understand the implementation of Virtualization in Cloud Computing
- To learn the application and security on cloud computing
- To study risk management in cloud computing
- To understand the advanced technologies in cloud computing

**Course Outcomes:**

On completion of the course, learners should be able to

- CO1:** Understand the different Cloud Computing environment  
**CO2:** Use appropriate data storage technique on Cloud, based on Cloud application  
**CO3:** Analyze virtualization technology and install virtualization software  
**CO4:** Develop and deploy applications on Cloud  
**CO5:** Apply security in cloud applications  
**CO6:** Use advance techniques in Cloud Computing

**Course Contents**

<b>Unit I</b>	<b>Introduction to Cloud Computing</b>	<b>07 Hours</b>
Importance of Cloud Computing, Characteristics, Pros and Cons of Cloud Computing, Migrating into the Cloud, Seven-step model of migration into a Cloud, Trends in Computing. <b>Cloud Service Models:</b> SaaS, PaaS, IaaS, Storage. <b>Cloud Architecture:</b> Cloud Computing Logical Architecture, Developing Holistic Cloud Computing Reference Model, Cloud System Architecture, Cloud Deployment Models.		
<b>#Exemplar/Case Studies</b>	Cloud Computing Model of IBM	
<b>*Mapping of Course Outcomes for Unit I</b>	CO1	
<b>Unit II</b>	<b>Data Storage and Cloud Computing</b>	<b>07 Hours</b>
<b>Data Storage:</b> Introduction to Enterprise Data Storage, Direct Attached Storage, Storage Area Network, Network Attached Storage, Data Storage Management, File System, Cloud Data Stores, Using Grids for Data Storage. <b>Cloud Storage:</b> Data Management, Provisioning Cloud storage, Data Intensive Technologies for Cloud Computing. <b>Cloud Storage from LANs to WANs:</b> Cloud Characteristics, Distributed Data Storage.		
<b>#Exemplar/Case Studies</b>	Online Book Marketing Service, Online Photo Editing Service	



<b>*Mapping of Course Outcomes for Unit II</b>		CO2
<b>Unit III</b>	<b>Virtualization in Cloud Computing</b>	<b>07 Hours</b>
<b>Introduction:</b> Definition of Virtualization, Adopting Virtualization, Types of Virtualization, Virtualization Architecture and Software, Virtual Clustering, Virtualization Application, Pitfalls of Virtualization. <b>Grid, Cloud and Virtualization:</b> Virtualization in Grid, Virtualization in Cloud, Virtualization and Cloud Security. <b>Virtualization and Cloud Computing:</b> Anatomy of Cloud Infrastructure, Virtual infrastructures, CPU Virtualization, Network and Storage Virtualization.		
<b>#Exemplar/Case Studies</b>	Xen: Para virtualization, VMware: Full Virtualization, Microsoft Hyper-V	
<b>*Mapping of Course Outcomes for Unit III</b>		CO3
<b>Unit IV</b>	<b>Cloud Platforms and Cloud Applications</b>	<b>07 Hours</b>
<b>Amazon Web Services (AWS):</b> Amazon Web Services and Components, Amazon Simple DB, Elastic Cloud Computing (EC2), Amazon Storage System, Amazon Database services (Dynamo DB). <b>Microsoft Cloud Services:</b> Azure core concepts, SQL Azure, Windows Azure Platform Appliance. <b>Cloud Computing Applications:</b> Healthcare: ECG Analysis in the Cloud, Biology: Protein Structure Prediction, Geosciences: Satellite Image Processing, Business and Consumer Applications: CRM and ERP, Social Networking, Google Cloud Application: Google App Engine. Overview of OpenStack architecture.		
<b>#Exemplar/Case Studies</b>	Multiplayer Online Gaming	
<b>*Mapping of Course Outcomes for Unit IV</b>		CO4
<b>Unit V</b>	<b>Security in Cloud Computing</b>	<b>07 Hours</b>
<b>Risks in Cloud Computing:</b> Risk Management, Enterprise-Wide Risk Management, Types of Risks in Cloud Computing. <b>Data Security in Cloud:</b> Security Issues, Challenges, advantages, Disadvantages, Cloud Digital persona and Data security, Content Level Security. <b>Cloud Security Services:</b> Confidentiality, Integrity and Availability, Security Authorization Challenges in the Cloud, Secure Cloud Software Requirements, Secure Cloud Software Testing.		
<b>#Exemplar/Case Studies</b>	Cloud Security Tool: Acunetix.	
<b>*Mapping of Course Outcomes for Unit V</b>		CO5
<b>Unit VI</b>	<b>Advanced Techniques in Cloud Computing</b>	<b>07 Hours</b>
Future Trends in cloud Computing, Mobile Cloud, <b>Automatic Cloud Computing:</b> Comet Cloud. <b>Multimedia Cloud:</b> IPTV, Energy Aware Cloud Computing, Jungle Computing, Distributed Cloud Computing Vs Edge Computing, Containers, Docker, and Kubernetes, Introduction to DevOps. <b>IOT and Cloud Convergence:</b> The Cloud and IoT in your Home, The IOT and cloud in your Automobile, PERSONAL: IoT in Healthcare.		
<b>#Exemplar/Case Studies</b>	Case studies on Dev Ops: DocuSign, Forter, Gengo.	
<b>*Mapping of Course Outcomes for Unit VI</b>		CO6

### Learning Resources

#### Text Books :

1. A. Srinivasan, J. Suresh, "Cloud Computing: A Practical Approach for Learning and Implementation", Pearson, ISBN: 978-81-317-7651-3
2. Rajkumar Buyya, Christian Vecchiola, S. Thamarai Selvi, "Mastering Cloud Computing", McGraw Hill Education, ISBN-13:978-1-25-902995-0

#### Reference Books :

1. James Bond, "The Enterprise Cloud", O'Reilly Media, Inc. ISBN: 9781491907627
2. Dr. Kris Jamsa, "Cloud Computing: SaaS, PaaS, IaaS, Virtualization and more", Wiley Publications, ISBN: 978-0-470-97389-9
3. Anthony T. Velte Toby J. Velte, Robert Elsenpeter, "Cloud Computing: A Practical Approach", 2010, The McGraw-Hill.
4. Gautam Shrof, "ENTERPRISE CLOUD COMPUTING Technology Architecture, Applications", Cambridge University Press, ISBN: 9780511778476
5. Tim Mather, Subra K, Shahid L., "Cloud Security and Privacy", Oreilly, ISBN-13 978-81-8404-815-5
6. Dr. Kumar Saurabh, "Cloud Computing, 4ed: Architecting Next-Gen Transformation Paradigms", Wiley publication, ISBN: 9788126570966
7. Rishabh Sharma, "Cloud Computing: Fundamentals, Industry Approach and Trends", Wiley publication, ISBN:

#### e-Books :

- <https://sjceodisha.in/wp-content/uploads/2019/09/CLOUD-COMPUTING-Principles-and-Paradigms.pdf>
- <https://studytm.files.wordpress.com/2014/03/hand-book-of-cloud-computing.pdf>
- <https://arpitapatel.files.wordpress.com/2014/10/cloud-computing-bible1.pdf>
- <https://nvlpubs.nist.gov/nistpubs/SpecialPublications/NIST.SP.500-291r2.pdf>

#### MOOCs Courses link:

- Cloud Computing [https://onlinecourses.nptel.ac.in/noc21\\_cs14/preview?](https://onlinecourses.nptel.ac.in/noc21_cs14/preview?)
- Cloud Computing and Distributed System: [https://onlinecourses.nptel.ac.in/noc21\\_cs15/preview?](https://onlinecourses.nptel.ac.in/noc21_cs15/preview?)
- <https://www.digimat.in/nptel/courses/video/106105167/L01.html>
- <https://www.digimat.in/nptel/courses/video/106105167/L03.html>
- <https://www.digimat.in/nptel/courses/video/106105167/L20.html>

### @ The CO-PO Mapping Matrix

CO/ PO	PO1	PO2	PO3	PO4	PO5	PO6	PO7	PO8	PO9	PO10	PO11	PO12
CO1	1	2	1	-	-	-	-	-	-	-	-	1
CO2	1	2	1	-	-	-	-	-	-	-	-	-
CO3	1	2	1	-	2	-	-	-	-	-	-	-
CO4	1	2	2	1	-	-	-	-	-	-	-	1
CO5	1	2	2	2	-	-	-	-	-	-	-	-
CO6	1	2	2	1	1	-	-	-	-	-	-	1

**Savitribai Phule Pune University**  
**Third Year of Computer Engineering (2019 Course)**  
**Elective II**  
**310254(D): Software Modeling and Architecture**



<b>Teaching Scheme:</b> <b>Theory: 04 Hours/Week</b>	<b>Credit: 03</b>	<b>Examination Scheme:</b> <b>Mid-Semester (TH) : 30 Marks</b> <b>End-Sem (TH): 70 Marks</b>
---	-------------------	--

**Prerequisites Courses:** Object Oriented Programming (210243), Software Engineering (210253)

**Companion Course:** Laboratory Practice II (310258)

**Course Objectives:**

- To understand and apply Object Oriented concept for designing Object Oriented based model or application
- To transform Requirement document to appropriate design
- To acquaint with the interaction between quality attributes and software architecture
- To understand different architectural designs, transform them into proper model and document them
- To understand software architecture with case studies and explore with examples, use of design pattern application

**Course Outcomes:**

On completion of the course, learners should be able to

- CO1:** Analyze the problem statement (SRS) and choose proper design technique for designing web-based/ desktop application
- CO2:** Design and analyze an application using UML modeling as fundamental tool
- CO3:** Evaluate software architectures
- CO4:** Use appropriate architectural styles and software design patterns
- CO5:** Apply appropriate modern tool for designing and modeling

**Course Contents**

<b>Unit I</b>	<b>Concepts of Software Modeling</b>	<b>07 Hours</b>
<p><b>Software Modeling:</b> Introduction to Software Modeling, Advantages of modeling, Principles of modeling. <b>Evolution of Software Modeling and Design Methods:</b> Object oriented analysis and design methods, Concurrent, Distributed Design Methods and Real-Time Design Methods, Model Driven Architecture (MDA), 4+1 Architecture, Introduction to UML, UML building Blocks, COMET Use Case–Based Software Life Cycle. <b>Requirement Study:</b> Requirement Analysis, SRS design, Requirements Modeling. <b>Use Case:</b> Actor and Use case identification, Use case relationship (Include, Extend, Use case Generalization, Actor Generalization), Use case template.</p>		
<b>#Exemplar/Case Studies</b>	Requirement modeling and use case modeling for Real life applications (e.g., Online shopping system)	
<b>*Mapping of Course Outcomes for Unit I</b>	CO1, CO2	
<b>Unit II</b>	<b>Static Modeling</b>	<b>07 Hours</b>
<p>Study of classes (analysis level and design level classes). <b>Methods for identification of classes:</b> RUP (Rational Unified Process), CRC (Class, Responsibilities and Collaboration), Use of Noun Verb analysis (for identifying entity classes, controller classes and boundary classes). <b>Class Diagram:</b> Relationship between classes, Generalization/Specialization Hierarchy, Composition and Aggregation Hierarchies, Associations Classes, Constraints.</p> <p>Object diagram, Package diagram, Component diagram, Composite Structure diagram, Deployment Diagram.</p>		

#Exemplar/Case Studies	UML Static Diagrams for Real life applications (e.g., Online shopping system).	
*Mapping of Course Outcomes for Unit II	CO1 ,CO2	
Unit III	Dynamic Modeling	07 Hours
<b>Activity diagram:</b> Different Types of nodes, Control flow, Activity Partition, Exception handler, Interruptible activity region, Input and output parameters, Pins. <b>Interaction diagram:</b> Sequence diagram, Interaction Overview diagram, State machine diagram, Advanced State Machine diagram, Communication diagram, Timing diagram.		
#Exemplar/Case Studies	UML dynamic Diagrams of for Real life applications.	
*Mapping of Course Outcomes for Unit III	CO1 ,CO2	
Unit IV	Software Architecture and Quality Attributes	07 Hours
Introduction to Software Architecture, Importance of Software Architecture, Architectural Structure and Views. <b>Architectural Pattern:</b> common module, Common component-and-connector, Common allocation. <b>Quality Attributes:</b> Architecture and Requirements, Quality Attributes and Considerations		
#Exemplar/Case Studies	Case study of any real-life application	
*Mapping of Course Outcomes for Unit IV	CO3	
Unit V	Architectural Design and Documentation	07 Hours
<b>Architecture in the Life Cycle:</b> Architecture in Agile Projects, Architecture and Requirements, Designing an Architecture. <b>Documenting Software Architecture:</b> Notations, Choosing and Combining views, Building the documentation Package, Documenting Behavior, Documenting Architecture in an Agile Development Project.		
#Exemplar/Case Studies	Air Traffic Control.	
*Mapping of Course Outcomes for Unit V	CO4 , CO5	
Unit VI	Design Patterns	07 Hours
<b>Design Patterns:</b> Introduction, Different approaches to select Design Patterns. <b>Creational patterns:</b> Singleton, Factory, Structural pattern: Adapter, Proxy. <b>Behavioral Patterns:</b> Iterator, Observer Pattern with applications.		
#Exemplar/Case Studies	Flight Simulation	
*Mapping of Course Outcomes for Unit VI	CO4, CO5	
Learning Resources		
Text Books :		
1. Jim Arlow, Ila Neustadt, “UML 2 and the unified process –practical object-oriented analysis and design”, Addison Wesley, Second edition, ISBN 978-0201770605.		
2. Len Bass, Paul Clements, Rick Kazman, “Software Architecture in Practice”, Second Edition, Pearson ,ISBN 978-81-775-8996-2		
3. Erich Gamma, “Design Patterns”, Pearson, ISBN 0-201-63361-2.		

**Reference Books :**

1. Hassan Gomaa, "Software Modeling and Design- UML, Use cases, Patterns and Software Architectures", Cambridge University Press, 2011, ISBN 978-0-521-76414-8
2. Gardy Booch, James Rumbaugh, Ivar Jacobson, "The unified modeling language user guide", Pearson Education, Second edition, 2008, ISBN 0-321-24562
3. Ian Sommerville, "Software Engineering", Addison and Wesley, ISBN 0-13-703515-2

**e-Books :**

- <https://ebookpdf.com/roger-s-pressman-software-engineering>
- <https://dhomaseghanshyam.files.wordpress.com/2016/02/gomaa-softwaremodellinganddesign.pdf>
- <https://balu051989.files.wordpress.com/2011/06/the-unified-modeling-language-user-guide-by-grady-booch-james-rumbaugh-ivar-jacobson.pdf>
- [http://index-of.co.uk/Engineering/Software%20Engineering%20\(9th%20Edition\).pdf](http://index-of.co.uk/Engineering/Software%20Engineering%20(9th%20Edition).pdf)

**MOOCs Courses link**

- <https://nptel.ac.in/courses/106/105/106105224/>
- [https://onlinecourses.nptel.ac.in/noc20\\_cs59/preview](https://onlinecourses.nptel.ac.in/noc20_cs59/preview)
- [https://onlinecourses.nptel.ac.in/noc20\\_cs84/preview](https://onlinecourses.nptel.ac.in/noc20_cs84/preview)

**@ The CO-PO Mapping Matrix**

CO/ PO	PO1	PO2	PO3	PO4	PO5	PO6	PO7	PO8	PO9	PO10	PO11	PO12
CO1	1	1	3	-	3	-	-	-	-	-	-	1
CO2	1	1	3	-	3	-	-	-	-	-	-	1
CO3	1	1	2	1	2	-	-	-	-	-	-	1
CO4	1	1	3	2	3	-	-	-	-	-	-	1
CO5	1	1	3	-	3	-	-	-	-	-	-	2

**Savitribai Phule Pune University****Third Year of Computer Engineering (2019 Course)****310255: Internship\*\***[Home](#)**Teaching Scheme:****\*\*****Credit: 04****Examination Scheme:****Term work: 100 Marks****Course Objectives:**

Internship provides an excellent opportunity to learner to see how the conceptual aspects learned in classes are integrated into the practical world. Industry/on project experience provides much more professional experience as value addition to classroom teaching.

- To encourage and provide opportunities for students to get professional/personal experience through internships.
- To learn and understand real life/industrial situations.
- To get familiar with various tools and technologies used in industries and their applications.
- To nurture professional and societal ethics.
- To create awareness of social, economic and administrative considerations in the working environment of industry organizations.

**Course Outcomes:**

On completion of the course, learners should be able to

**CO1:** To demonstrate professional competence through industry internship.

**CO2:** To apply knowledge gained through internships to complete academic activities in a professional manner.

**CO3:** To choose appropriate technology and tools to solve given problem.

**CO4:** To demonstrate abilities of a responsible professional and use ethical practices in day to day life.

**CO5:** Creating network and social circle, and developing relationships with industry people.

**CO6:** To analyze various career opportunities and decide carrier goals.

**\*\* Guidelines:**

Internships are educational and career development opportunities, providing practical experience in a field or discipline. Internships are far more important as the employers are looking for employees who are properly skilled and having awareness about industry environment, practices and culture. Internship is structured, short-term, supervised training often focused around particular tasks or projects with defined time scales.

Core objective is to expose technical students to the industrial environment, which cannot be simulated/experienced in the classroom and hence creating competent professionals in the industry and to understand the social, economic and administrative considerations that influence the working environment of industrial organizations.

Engineering internships are intended to provide students with an opportunity to apply conceptual knowledge from academics to the realities of the field work/training. The following guidelines are proposed to give academic credit for the internship undergone as a part of the Third Year Engineering curriculum.

**Duration:**

Internship is to be completed after semester 5 and before commencement of semester 6 of at least 4 to 6 weeks; and it is to be assessed and evaluated in semester 6.

**Internship work Identification:**

Student may choose to undergo Internship at Industry/Govt. Organizations/NGO/MSME/Rural Internship/ Innovation/IPR/Entrepreneurship. Student may choose either to work on innovation or entrepreneurial activities resulting in start-up or undergo internship with industry/NGO's/Government organizations/Micro/Small/ Medium enterprises to make themselves ready for the industry[1].



Students must register at Internshala [2]. Students must get Internship proposals sanctioned from college authority well in advance. Internship work identification process should be initiated in the Vth semester in coordination with training and placement cell/ industry institute cell/ internship cell. This will help students to start their internship work on time. Also, it will allow students to work in vacation period after their Vth semester examination and before academic schedule of semester VI.

Student can take internship work in the form of the following but not limited to:

- Working for consultancy/ research project,
- Contribution in Incubation/ Innovation/ Entrepreneurship Cell/ Institutional Innovation Council/ startups cells of institute /
- Learning at Departmental Lab/Tinkering Lab/ Institutional workshop,
- Development of new product/ Business Plan/ registration of start-up,
- Industry / Government Organization Internship,
- Internship through Internshala,
- In-house product development, intercollegiate, inter department research internship under research lab/group, micro/small/medium enterprise/online internship,
- Research internship under professors, IISC, IIT's, Research organizations,
- NGOs or Social Internships, rural internship,
- Participate in open source development.

### **Internship Diary/ Internship Workbook:**

Students must maintain Internship Diary/ Internship Workbook. The main purpose of maintaining diary/workbook is to cultivate the habit of documenting. The students should record in the daily training diary the day-to-day account of the observations, impressions, information gathered and suggestions given, if any. The training diary/workbook should be signed every day by the supervisor.

Internship Diary/workbook and Internship Report should be submitted by the students along with attendance record and an evaluation sheet duly signed and stamped by the industry to the Institute immediately after the completion of the training.

### **Internship Work Evaluation:**

Every student is required to prepare a maintain documentary proofs of the activities done by him as internship diary or as workbook. The evaluation of these activities will be done by Programme Head/Cell In-charge/ Project Head/ faculty mentor or Industry Supervisor based on- Overall compilation of internship activities, sub-activities, the level of achievement expected, evidence needed to assign the points and the duration for certain activities.

Assessment and Evaluation is to be done in consultation with internship supervisor (Internal and External – a supervisor from place of internship).

**Recommended evaluation parameters-Post Internship Internal Evaluation -50 Marks + Internship Diary/Workbook and Internship Report - 50 Marks**

### **Evaluation through Seminar Presentation/Viva-Voce at the Institute-**

The student will give a seminar based on his training report, before an expert committee constituted by the concerned department as per norms of the institute. The evaluation will be based on the following criteria:

- Depth of knowledge and skills
- Communication & Presentation Skills
- Team Work
- Creativity
- Planning & Organizational skills
- Adaptability
- Analytical Skills
- Attitude & Behavior at work

- Societal Understanding
- Ethics
- Regularity and punctuality
- Attendance record
- Diary/Work book
- Student's Feedback from External Internship Supervisor

After completion of Internship, the student should prepare a comprehensive report to indicate what he has observed and learnt in the training period.

Internship Diary/workbook may be evaluated on the basis of the following criteria:

- Proper and timely documented entries
- Adequacy & quality of information recorded
- Data recorded
- Thought process and recording techniques used
- Organization of the information

The report shall be presented covering following recommended fields but limited to,

- Title/Cover Page
- Internship completion certificate
- Internship Place Details- Company background-organization and activities/Scope and object of the study / Supervisor details
- Index/Table of Contents
- Introduction
- Title/Problem statement/objectives
- Motivation/Scope and rationale of the study
- Methodological details
- Results / Analysis /inferences and conclusion
- Suggestions / Recommendations for improvement to industry, if any
- Attendance Record
- Acknowledgement
- List of reference (Library books, magazines and other sources)

### Feedback from internship supervisor(External and Internal)

Post internship, faculty coordinator should collect feedback about student with recommended parameters include as- Technical knowledge, Discipline, Punctuality, Commitment, Willingness to do the work, Communication skill, individual work, Team work, Leadership.....

Reference:

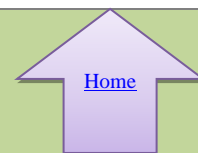
[1] <https://www.aicte-india.org/sites/default/files/AICTE%20Internship%20Policy.pdf>

[2] <https://internship.aicte-india.org/>

### @ The CO-PO Mapping Matrix

CO/ PO	PO1	PO2	PO3	PO4	PO5	PO6	PO7	PO8	PO9	PO10	PO11	PO12
CO1	2	2	2	2	3	1	1	1	1	2	1	1
CO2	1	2	2	2	3	2	1	1	1	2	2	1
CO3	-	-	-	-	-	1	-	-	2	2	1	1
CO4	2	-	-	-	-	2	2	3	-	1	-	2
CO5	-	-	-	-	-	1	2	1	1	1	2	1
CO6	-	-	-	-	-	1	-	-	2	1	-	1

**Savitribai Phule Pune University**  
**Third Year of Computer Engineering (2019 Course)**  
**310256:Data Science and Big Data Analytics Laboratory**



**Teaching Scheme**  
**Practical: 04 Hours/Week**

**Credit:02**

**Examination Scheme and Marks**  
**Term work: 50 Marks**  
**Practical: 25 Marks**

**Companion Course:** Data Science and Big Data Analytics (310251)

**Course Objectives:**

- To understand principles of Data Science for the analysis of real time problems
- To develop in depth understanding and implementation of the key technologies in Data Science and Big Data Analytics
- To analyze and demonstrate knowledge of statistical data analysis techniques for decision-making
- To gain practical, hands-on experience with statistics programming languages and Big Data tools

**Course Outcomes:**

On completion of the course, learners will be able to

- CO1:** Apply principles of Data Science for the analysis of real time problems
- CO2:** Implement data representation using statistical methods
- CO3:** Implement and evaluate data analytics algorithms
- CO4:** Perform text preprocessing
- CO5:** Implement data visualization techniques
- CO6:** Use cutting edge tools and technologies to analyze Big Data

**Guidelines for Instructor's Manual**

The instructor's manual is to be developed as a reference and hands-on resource. It should include prologue (about University/program/ institute/ department/foreword/ preface), curriculum of the course, conduction and Assessment guidelines, topics under consideration, concept, objectives, outcomes, set of typical applications/assignments/ guidelines, and references.

**Guidelines for Student's Laboratory Journal**

The laboratory assignments are to be submitted by student in the form of journal. Journal consists of Certificate, table of contents, and handwritten write-up of each assignment (Title, Date of Completion, Objectives, Problem Statement, Software and Hardware requirements, Assessment grade/marks and assessor's sign, Theory- Concept in brief, algorithm, flowchart, test cases, Test Data Set(if applicable), mathematical model (if applicable), conclusion/analysis. Program codes with sample output of all performed assignments are to be submitted as softcopy. As a conscious effort and little contribution towards Green IT and environment awareness, attaching printed papers as part of write-ups and program listing to journal must be avoided. Use of DVD containing students programs maintained by Laboratory In-charge is highly encouraged. For reference one or two journals may be maintained with program prints in the Laboratory.

**Guidelines for Laboratory /Term Work Assessment**

Continuous assessment of laboratory work should be based on overall performance of Laboratory assignments by a student. Each Laboratory assignment assessment will assign grade/marks based on parameters, such as timely completion, performance, innovation, efficient codes, punctuality and

**Guidelines for Practical Examination**

Problem statements must be decided jointly by the internal examiner and external examiner. During practical assessment, maximum weightage should be given to satisfactory implementation of the problem statement. Relevant questions may be asked at the time of evaluation to test the student's understanding of the fundamentals, effective and efficient implementation. This will encourage, transparent evaluation and fair approach, and hence will not create any uncertainty or doubt in the minds of the students. So, adhering to these principles will consummate our team efforts to the promising start of student's academics.

**Guidelines for Laboratory Conduction**

The instructor is expected to frame the assignments by understanding the prerequisites, technological aspects, utility and recent trends related to the topic. The assignment framing policy need to address the average students and inclusive of an element to attract and promote the intelligent students. Use of open source software is encouraged. Based on the concepts learned. Instructor may also set one assignment or mini-project that is suitable to respective branch beyond the scope of syllabus.

Set of suggested assignment list is provided in groups- A and B. Each student must perform 13 assignments (10 from group A, 3 from group B), 2 mini project from Group C

Operating System recommended :- 64-bit Open source Linux or its derivative

Programming tools recommended: - JAVA/Python/R/Scala

### Virtual Laboratory:

- ["Welcome to Virtual Labs - A MHRD Govt of India Initiative"](#)
- <http://cse20-iiith.vlabs.ac.in/List%20of%20Experiments.html?domain=Computer%20Science>

### Suggested List of Laboratory Experiments/Assignments

Assignments from all Groups (A,B,C) are compulsory.

Sr. No.	Group A : Data Science
1.	<b>Data Wrangling, I</b> Perform the following operations using Python on any open source dataset (e.g., data.csv) <ol style="list-style-type: none"> <li>1. Import all the required Python Libraries.</li> <li>2. Locate an open source data from the web (e.g. <a href="https://www.kaggle.com">https://www.kaggle.com</a>). Provide a clear description of the data and its source (i.e., URL of the web site).</li> <li>3. Load the Dataset into pandas data frame.</li> <li>4. Data Preprocessing: check for missing values in the data using pandas <code>isnull()</code>, <code>describe()</code> function to get some initial statistics. Provide variable descriptions. Types of variables etc. Check the dimensions of the data frame.</li> <li>5. Data Formatting and Data Normalization: Summarize the types of variables by checking the data types (i.e., character, numeric, integer, factor, and logical) of the variables in the data set. If variables are not in the correct data type, apply proper type conversions.</li> <li>6. Turn categorical variables into quantitative variables in Python.</li> </ol> In addition to the codes and outputs, explain every operation that you do in the above steps and explain everything that you do to import/read/scrape the data set.
2.	<b>Data Wrangling II</b> Create an “Academic performance” dataset of students and perform the following operations using Python. <ol style="list-style-type: none"> <li>1. Scan all variables for missing values and inconsistencies. If there are missing values and/or inconsistencies, use any of the suitable techniques to deal with them.</li> <li>2. Scan all numeric variables for outliers. If there are outliers, use any of the suitable techniques to deal with them.</li> <li>3. Apply data transformations on at least one of the variables. The purpose of this transformation should be one of the following reasons: to change the scale for better understanding of the variable, to convert a non-linear relation into a linear one, or to decrease the skewness and convert the distribution into a normal distribution.</li> </ol> Reason and document your approach properly.

3.	<b>Descriptive Statistics - Measures of Central Tendency and variability</b> Perform the following operations on any open source dataset (e.g., data.csv) <ol style="list-style-type: none"> <li>1. Provide summary statistics (mean, median, minimum, maximum, standard deviation) for a dataset (age, income etc.) with numeric variables grouped by one of the qualitative (categorical) variable. For example, if your categorical variable is age groups and quantitative variable is income, then provide summary statistics of income grouped by the age groups. Create a list that contains a numeric value for each response to the categorical variable.</li> <li>2. Write a Python program to display some basic statistical details like percentile, mean, standard deviation etc. of the species of 'Iris-setosa', 'Iris-versicolor' and 'Iris-versicolor' of iris.csv dataset.</li> </ol> Provide the codes with outputs and explain everything that you do in this step.
4.	<b>Data Analytics I</b> Create a Linear Regression Model using Python/R to predict home prices using Boston Housing Dataset ( <a href="https://www.kaggle.com/c/boston-housing">https://www.kaggle.com/c/boston-housing</a> ). The Boston Housing dataset contains information about various houses in Boston through different parameters. There are 506 samples and 14 feature variables in this dataset. The objective is to predict the value of prices of the house using the given features.
5.	<b>Data Analytics II</b> <ol style="list-style-type: none"> <li>1. Implement logistic regression using Python/R to perform classification on Social_Network_Ads.csv dataset.</li> <li>2. Compute Confusion matrix to find TP, FP, TN, FN, Accuracy, Error rate, Precision, Recall on the given dataset.</li> </ol>
6.	<b>Data Analytics III</b> <ol style="list-style-type: none"> <li>1. Implement Simple Naïve Bayes classification algorithm using Python/R on iris.csv dataset.</li> <li>2. Compute Confusion matrix to find TP, FP, TN, FN, Accuracy, Error rate, Precision, Recall on the given dataset.</li> </ol>
7.	<b>Text Analytics</b> <ol style="list-style-type: none"> <li>1. Extract Sample document and apply following document preprocessing methods: Tokenization, POS Tagging, stop words removal, Stemming and Lemmatization.</li> <li>2. Create representation of document by calculating Term Frequency and Inverse Document Frequency.</li> </ol>
8.	<b>Data Visualization I</b> <ol style="list-style-type: none"> <li>1. Use the inbuilt dataset 'titanic'. The dataset contains 891 rows and contains information about the passengers who boarded the unfortunate Titanic ship. Use the Seaborn library to see if we can find any patterns in the data.</li> <li>2. Write a code to check how the price of the ticket (column name: 'fare') for each passenger is distributed by plotting a histogram.</li> </ol>
9.	<b>Data Visualization II</b> <ol style="list-style-type: none"> <li>1. Use the inbuilt dataset 'titanic' as used in the above problem. Plot a box plot for distribution of age with respect to each gender along with the information about whether they survived or not. (Column names : 'sex' and 'age')</li> <li>2. Write observations on the inference from the above statistics.</li> </ol>

10.	<b>Data Visualization III</b> Download the Iris flower dataset or any other dataset into a DataFrame. (e.g., <a href="https://archive.ics.uci.edu/ml/datasets/Iris">https://archive.ics.uci.edu/ml/datasets/Iris</a> ). Scan the dataset and give the inference as: <ol style="list-style-type: none"> <li>1. List down the features and their types (e.g., numeric, nominal) available in the dataset.</li> <li>2. Create a histogram for each feature in the dataset to illustrate the feature distributions.</li> <li>3. Create a box plot for each feature in the dataset.</li> <li>4. Compare distributions and identify outliers.</li> </ol>
<b>Group B- Big Data Analytics – JAVA/SCALA (Any three)</b>	
1.	Write a code in JAVA for a simple Word Count application that counts the number of occurrences of each word in a given input set using the Hadoop Map-Reduce framework on local-standalone set-up.
2.	Design a distributed application using Map-Reduce which processes a log file of a system.
3.	Locate dataset (e.g., sample_weather.txt) for working on weather data which reads the text input files and finds average for temperature, dew point and wind speed.
4.	Write a simple program in SCALA using Apache Spark framework
<b>Group C- Mini Projects/ Case Study – PYTHON/R (Any TWO Mini Project)</b>	
1.	Write a case study on Global Innovation Network and Analysis (GINA). Components of analytic plan are 1. Discovery business problem framed, 2. Data, 3. Model planning analytic technique and 4. Results and Key findings.
2.	Use the following dataset and classify tweets into positive and negative tweets. <a href="https://www.kaggle.com/ruchi798/data-science-tweets">https://www.kaggle.com/ruchi798/data-science-tweets</a>
3.	Develop a movie recommendation model using the scikit-learn library in python. Refer dataset <a href="https://github.com/rashida048/Some-NLP-Projects/blob/master/movie_dataset.csv">https://github.com/rashida048/Some-NLP-Projects/blob/master/movie_dataset.csv</a>
4.	Use the following covid_vaccine_statewise.csv dataset and perform following analytics on the given dataset <a href="https://www.kaggle.com/sudalairajkumar/covid19-in-india?select=covid_vaccine_statewise.csv">https://www.kaggle.com/sudalairajkumar/covid19-in-india?select=covid_vaccine_statewise.csv</a> <ol style="list-style-type: none"> <li>a. Describe the dataset</li> <li>b. Number of persons state wise vaccinated for first dose in India</li> <li>c. Number of persons state wise vaccinated for second dose in India</li> <li>d. Number of Males vaccinated</li> <li>d. Number of females vaccinated</li> </ol>
5.	Write a case study to process data driven for Digital Marketing <b>OR</b> Health care systems with Hadoop Ecosystem components as shown. (Mandatory) <ul style="list-style-type: none"> <li>● HDFS: Hadoop Distributed File System</li> <li>● YARN: Yet Another Resource Negotiator</li> <li>● MapReduce: Programming based Data Processing</li> <li>● Spark: In-Memory data processing</li> <li>● PIG, HIVE: Query based processing of data services</li> <li>● HBase: NoSQL Database (Provides real-time reads and writes)</li> <li>● Mahout, Spark MLlib: (Provides analytical tools) Machine Learning algorithm libraries</li> <li>● Solar, Lucene: Searching and Indexing</li> </ul>
<b>Learning Resources</b>	



**Reference Books :**

1. Chirag Shah, "A Hands-On Introduction To Data Science", Cambridge University Press,(2020), ISBN : ISBN 978-1-108-47244-9.
2. Wes McKinney, "Python for Data Analysis", O' Reilly media, ISBN : 978-1-449-31979-3.
3. "Scikit-learn Cookbook", Trent hauk, Packt Publishing, ISBN: 9781787286382
4. R Kent Dybvig, "The Scheme Programming Language", MIT Press, ISBN 978-0-262-51298-5.
5. Jenny Kim, Benjamin Bengfort, "Data Analytics with Hadoop", O'Reilly Media, Inc.
6. Jake VanderPlas, "Python Data Science Handbook"  
<https://tanthamhuat.files.wordpress.com/2018/04/pythondatasciencehandbook.pdf>
7. Gareth James, "An Introduction to Statistical Learning"  
<https://www.ime.unicamp.br/~dias/Intoduction%20to%20Statistical%20Learning.pdf>
8. Cay S Horstmann, "Scala for the Impatient", Pearson, ISBN: 978-81-317-9605-4,
9. Alvin Alexander, "Scala Cookbook", O'Reilly, SPD, ISBN: 978-93-5110-263-2

**Web Links:**

- <https://www.simplilearn.com/data-science-vs-big-data-vs-data-analytics-article>
- <https://hadoop.apache.org/docs/current/hadoop-mapreduce-client/hadoop-mapreduce-client-core/MapReduceTutorial.html>
- <https://www.edureka.co/blog/hadoop-ecosystem>
- [https://www.edureka.co/blog/mapreduce-tutorial/#mapreduce\\_word\\_count\\_example](https://www.edureka.co/blog/mapreduce-tutorial/#mapreduce_word_count_example)
- <https://github.com/vasanth-mahendran/weather-data-hadoop>
- <https://spark.apache.org/docs/latest/quick-start.html#more-on-dataset-operations>
- <https://www.scala-lang.org/>

**MOOCs Courses link:**

- <https://nptel.ac.in/courses/106/106/106106212/>
- [https://onlinecourses.nptel.ac.in/noc21\\_cs33/preview](https://onlinecourses.nptel.ac.in/noc21_cs33/preview)
- <https://nptel.ac.in/courses/106/104/106104189/>
- [https://onlinecourses.nptel.ac.in/noc20\\_cs92/preview](https://onlinecourses.nptel.ac.in/noc20_cs92/preview)

**@The CO-PO Mapping Matrix**

PO/CO	PO1	PO2	PO3	PO4	PO5	PO6	PO7	PO8	PO9	PO10	PO11	PO12
CO1	2	2	3	1	1	-	-	-	1	-	1	3
CO2	2	2	3	1	2	-	-	-	1	-	-	3
CO3	2	2	3	2	2	2	-	-	2	-	1	3
CO4	2	2	2	2	2	-	-	-	-	-	-	3
CO5	2	2	3	3	3	1	-	-	2	-	2	3
CO6	2	2	1	1	3	2	1	-	2	-	2	1

**Savitribai Phule Pune University**  
**Third Year of Computer Engineering (2019 Course)**  
**310257:Web Technology Laboratory**



**Teaching Scheme**  
**Practical: 02 Hours/Week**

**Credit: 01**

**Examination Scheme and Marks**  
**Term Work: 25 Marks**  
**Oral: 25 Marks**

**Companion Course :** Web Technology (310252)

**Course Objectives:**

- To learn the web based development environment
- To use client side and server side web technologies
- To design and develop web applications using front end technologies and backend databases

**Course Outcomes:**

On completion of the course, learners will be able to

- CO1:** Understand the importance of website planning and website design issues  
**CO2:** Apply the client side and server side technologies for web application development  
**CO3:** Analyze the web technology languages, frameworks and services  
**CO4:** Create three tier web based applications

**Guidelines for Instructor's Manual**

The instructor's manual is to be developed as a reference and hands-on resource. It should include prologue (about University/program/ institute/ department/foreword/ preface), curriculum of the course, conduction and Assessment guidelines, topics under consideration, concept, objectives, outcomes, set of typical applications/assignments/ guidelines, and references.

**Guidelines for Student's Laboratory Journal**

The laboratory assignments are to be submitted by student in the form of journal. Journal consists of Certificate, table of contents, and handwritten write-up of each assignment (Title, Date of Completion, Objectives, Problem Statement, Software and Hardware requirements, Assessment grade/marks and assessor's sign, Theory- Concept in brief, algorithm, flowchart, test cases, Test Data Set(if applicable), mathematical model (if applicable), conclusion/analysis. Program codes with sample output of all performed assignments are to be submitted as softcopy. As a conscious effort and little contribution towards Green IT and environment awareness, attaching printed papers as part of write-ups and program listing to journal must be avoided. Use of DVD containing students programs maintained by Laboratory In-charge is highly encouraged. For reference one or two journals may be maintained with program prints in the Laboratory.

**Guidelines for Laboratory /Term Work Assessment**

Continuous assessment of laboratory work should be based on overall performance of Laboratory assignments by a student. Each Laboratory assignment assessment will assign grade/marks based on parameters, such as timely completion, performance, innovation, efficient codes, and punctuality.

**Guidelines for Oral Examination**

Oral examination should be jointly conducted by the internal examiner and external examiner. Relevant questions may be asked at the time of evaluation to test the student's understanding of the fundamentals, effective and efficient implementations in term work. This will encourage, transparent evaluation and fair approach, and hence will not create any uncertainty or doubt in the minds of the students. So, adhering to these principles will consummate our team efforts to the promising start of student's academics.

**Guidelines for Laboratory Conduction**

The instructor is expected to frame the assignments by understanding the prerequisites, technological aspects, utility and recent trends related to the topic. The assignment framing policy need to address the average students and inclusive of an element to attract and promote the intelligent students. Use of open source software is encouraged. Based on the concepts learned. Mini project should be implemented by the students in a group of 2-3 students.

## Suggested List of Laboratory Experiments/Assignments

(All assignments are compulsory)

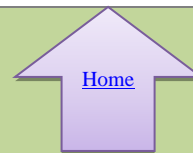
Sr. No.	Assignment Title												
1.	<p>Case study: Before coding of the website, planning is important, students should visit different websites (Min. 5) for the different client projects and note down the evaluation results for these websites, either good website or bad website in following format:</p> <table><tr><th>Sr. No.</th><th>Website URL</th><th>Purpose of Website</th><th>Things liked in the website</th><th>Things disliked in the website</th><th>Overall evaluation of the website (Good/Bad)</th></tr><tr><td></td><td></td><td></td><td></td><td></td><td></td></tr></table> <p>From the evaluation, students should learn and conclude different website design issues, which should be considered while developing a website.</p>	Sr. No.	Website URL	Purpose of Website	Things liked in the website	Things disliked in the website	Overall evaluation of the website (Good/Bad)						
Sr. No.	Website URL	Purpose of Website	Things liked in the website	Things disliked in the website	Overall evaluation of the website (Good/Bad)								
2.	<p>Implement a web page index.htm for any client website (e.g., a restaurant website project) using following:</p> <ul style="list-style-type: none"><li>a. HTML syntax: heading tags, basic tags and attributes, frames, tables, images, lists, links for text and images, forms etc.</li><li>b. Use of Internal CSS, Inline CSS, External CSS</li></ul>												
3.	<p>Design the XML document to store the information of the employees of any business organization and demonstrate the use of:</p> <ul style="list-style-type: none"><li>a) DTD</li><li>b) XML Schema</li></ul> <p>And display the content in (e.g., tabular format) by using CSS/XSL.</p>												
4.	<p>Implement an application in Java Script using following:</p> <ul style="list-style-type: none"><li>a) Design UI of application using HTML, CSS etc.</li><li>b) Include Java script validation</li><li>c) Use of prompt and alert window using Java Script</li></ul> <p>e.g., Design and implement a simple calculator using Java Script for operations like addition, multiplication, subtraction, division, square of number etc.</p> <ul style="list-style-type: none"><li>a) Design calculator interface like text field for input and output, buttons for numbers and operators etc.</li><li>b) Validate input values</li><li>c) Prompt/alerts for invalid values etc.</li></ul>												
5.	<p>Implement the sample program demonstrating the use of Servlet.</p> <p>e.g., Create a database table ebookshop (book_id, book_title, book_author, book_price, quantity) using database like Oracle/MySQL etc. and display (use SQL select query) the table content using servlet.</p>												
6.	<p>Implement the program demonstrating the use of JSP.</p> <p>e.g., Create a database table students_info (stud_id, stud_name, class, division, city) using database like Oracle/MySQL etc. and display (use SQL select query) the table content using JSP.</p>												
7.	<p>Build a dynamic web application using PHP and MySQL.</p> <ul style="list-style-type: none"><li>a. Create database tables in MySQL and create connection with PHP.</li><li>b. Create the add, update, delete and retrieve functions in the PHP web app interacting with MySQL database</li></ul>												

8.	Design a login page with entries for name, mobile number email id and login button. Use struts and perform following validations a. Validation for correct names b. Validation for mobile numbers c. Validation for email id d. Validation if no entered any value e. Re-display for wrongly entered values with message f. Congratulations and welcome page upon successful entries
9.	Design an application using Angular JS.  e.g., Design registration (first name, last name, username, password) and login page using Angular JS.
10.	Design and implement a business interface with necessary business logic for any web application using EJB.  e.g., Design and implement the web application logic for deposit and withdraw amount transactions using EJB.
11.	<b>Mini Project:</b> Design and implement a dynamic web application for any business functionality by using web development technologies that you have learnt in the above given assignments.

**@The CO-PO Mapping Matrix**

PO/CO	PO1	PO2	PO3	PO4	PO5	PO6	PO7	PO8	PO9	PO10	PO11	PO12
<b>CO1</b>	-	1	3	1	-	1	1	-	-	1	-	-
<b>CO2</b>	2	2	-	2	1	-	-	-	1	-	-	-
<b>CO3</b>	2	-	3	-	-	1	-	-	-	1	1	-
<b>CO4</b>	1	2	2	1	2	1	1	-	-	-	-	1

**Savitribai Phule Pune University**  
**Third Year of Computer Engineering (2019 Course)**  
**310258: Laboratory Practice II**



**Teaching Scheme**  
**Practical: 04 Hours/Week**

**Credit: 02**

**Examination Scheme and Marks**  
**Term Work: 50 Marks**  
**Practical: 25 Marks**

**Companion Course:** Artificial Intelligence (310253), Elective II (310254)

**Course Objectives:**

- To learn and apply various search strategies for AI
- To Formalize and implement constraints in search problems
- To understand the concepts of Information Security / Augmented and Virtual Reality/Cloud Computing/Software Modeling and Architectures

**Course Outcomes:**

On completion of the course, learner will be able to

- **Artificial Intelligence**

**CO1:** Design a system using different informed search / uninformed search or heuristic approaches

**CO2:** Apply basic principles of AI in solutions that require problem solving, inference, perception, knowledge representation, and learning

**CO3:** Design and develop an interactive AI application

- **Information Security**

**CO4:** Use tools and techniques in the area of Information Security

**CO5:** Use the cryptographic techniques for problem solving

**CO6:** Design and develop security solution

**OR**

- **Augmented and Virtual Reality**

**CO4:** Use tools and techniques in the area of Augmented and Virtual Reality

**CO5:** Use the representing and rendering system for problem solving

**CO6:** Design and develop ARVR applications

**OR**

- **Cloud Computing**

**CO4:** Use tools and techniques in the area of Cloud Computing

**CO5:** Use cloud computing services for problem solving

**CO6:** Design and develop applications on cloud

**OR**

- **Software Modeling and Architectures**

**CO4:** Use tools and techniques in the area Software Modeling and Architectures

**CO5:** Use the knowledge of Software Modeling and Architectures for problem solving

**CO6:** Design and develop applications using UML as fundamental tool

**Guidelines for Instructor's Manual**

The instructor's manual is to be developed as a reference and hands-on resource. It should include prologue (about University/program/ institute/ department/foreword/ preface), curriculum of the course, conduction and Assessment guidelines, topics under consideration, concept, objectives, outcomes, set of typical applications/assignments/ guidelines, and references.

**Guidelines for Student's Laboratory Journal**

The laboratory assignments are to be submitted by student in the form of journal. Journal consists of Certificate, table of contents, and handwritten write-up of each assignment (Title, Date of Completion, Objectives, Problem Statement, Software and Hardware requirements, Assessment grade/marks and assessor's sign, Theory- Concept in brief, algorithm, flowchart, test cases, Test Data Set(if applicable), mathematical model (if applicable), conclusion/analysis. Program codes with sample output of all performed assignments are to be submitted as softcopy. As a conscious effort and little contribution towards Green IT and environment awareness, attaching printed papers as part of write-ups and

program listing to journal must be avoided. Use of DVD containing students programs maintained by Laboratory In-charge is highly encouraged. For reference one or two journals may be maintained with program prints in the Laboratory.

### **Guidelines for Laboratory /Term Work Assessment**

Continuous assessment of laboratory work should be based on overall performance of Laboratory assignments by a student. Each Laboratory assignment assessment will assign grade/marks based on parameters, such as timely completion, performance, innovation, efficient codes, punctuality and

### **Guidelines for Practical Examination**

Problem statements must be decided jointly by the internal examiner and external examiner. During practical assessment, maximum weightage should be given to satisfactory implementation of the problem statement. Relevant questions may be asked at the time of evaluation to test the student's understanding of the fundamentals, effective and efficient implementation. This will encourage, transparent evaluation and fair approach, and hence will not create any uncertainty or doubt in the minds of the students. So, adhering to these principles will consummate our team efforts to the promising start of student's academics.

### **Guidelines for Laboratory Conduction**

The instructor is expected to frame the assignments by understanding the prerequisites, technological aspects, utility and recent trends related to the topic. The assignment framing policy need to address the average students and inclusive of an element to attract and promote the intelligent students. Use of open source software is encouraged. Based on the concepts learned. Instructor may also set one assignment or mini-project that is suitable to respective branch beyond the scope of syllabus.

Operating System recommended :- 64-bit Windows OS and Linux

Programming tools recommended: -

Information Security : - C/C++/Java

Augmented and Virtual Reality :- Unity, C#, Blender, VRTK, ARTK, Vuforia

VR Devices: HTC Vive, Google Daydream and Samsung gear VR.

Software Modeling and Architectures:-Front end:HTML5, Bootstarp, JQuery, JS etc.

Backend: MySQL /MongoDB/NodeJS

### **Virtual Laboratory:**

Software Modeling and Architectures : <http://vlabs.iitkgp.ernet.in/se>

Information Security : <http://cse29-iiith.vlabs.ac.in>

## **Part I : Artificial Intelligence**

### **Suggested List of Laboratory Experiments/Assignments**

<b>Sr. No.</b>	<b>Group A</b> <b>All assignments are compulsory</b>
1.	Implement depth first search algorithm and Breadth First Search algorithm, Use an undirected graph and develop a recursive algorithm for searching all the vertices of a graph or tree data structure.
2.	Implement A star Algorithm for any game search problem.
3.	Implement Greedy search algorithm for any of the following application: I. Selection Sort II. Minimum Spanning Tree III. Single-Source Shortest Path Problem IV. Job Scheduling Problem V. Prim's Minimal Spanning Tree Algorithm VI. Kruskal's Minimal Spanning Tree Algorithm VII. Dijkstra's Minimal Spanning Tree Algorithm
	<b>Group B</b>
4.	Implement a solution for a Constraint Satisfaction Problem using Branch and Bound and Backtracking for n-queens problem or a graph coloring problem.
5.	Develop an elementary catboat for any suitable customer interaction application.



Group C	
6.	Implement any one of the following Expert System <ol style="list-style-type: none"> <li>Information management</li> <li>Hospitals and medical facilities</li> <li>Help desks management</li> <li>Employee performance evaluation</li> <li>Stock market trading</li> <li>Airline scheduling and cargo schedules</li> </ol>
Part II : Elective II	
Suggested List of Laboratory Experiments/Assignments	
Sr. No.	Assignment Name
Information Security (Any five)	
1.	Write a Java/C/C++/Python program that contains a string (char pointer) with a value 'Hello World'. The program should AND or and XOR each character in this string with 127 and display the result.
2.	Write a Java/C/C++/Python program to perform encryption and decryption using the method of Transposition technique.
3.	Write a Java/C/C++/Python program to implement DES algorithm.
4.	Write a Java/C/C++/Python program to implement AES Algorithm.
5.	Write a Java/C/C++/Python program to implement RSA algorithm.
6.	Implement the different Hellman Key Exchange mechanism using HTML and JavaScript. Consider the end user as one of the parties (Alice) and the JavaScript application as other party (bob).
7.	Calculate the message digest of a text using the MD5 algorithm in JAVA.
Cloud Computing (All assignments are compulsory)	
1.	Case study on Microsoft azure to learn about Microsoft Azure is a cloud computing platform and infrastructure, created by Microsoft, for building, deploying and managing applications and services through a global network of Microsoft-managed data centers. OR Case study on Amazon EC2 and learn about Amazon EC2 web services.
2.	Installation and configure Google App Engine. OR Installation and Configuration of virtualization using KVM.
3.	Creating an Application in Salesforce.com using Apex programming Language.
4.	Design and develop custom Application (Mini Project) using Sales force Cloud.
5.	<b>Mini-Project</b> Setup your own cloud for Software as a Service (SaaS) over the existing LAN in your laboratory. In this assignment you have to write your own code for cloud controller using open-source technologies to implement <b>with HDFS</b> . Implement the basic operations may be like to divide the file in segments/blocks and upload/ download file on/from cloud in encrypted form.
Augmented and Virtual Reality (Assignments 1,2, 3,7 are mandatory, any 2 from 4, 5 & 6)	
1.	Installation of Unity and Visual Studio, setting up Unity for VR development, understanding documentation of the same.
2.	Demonstration of the working of HTC Vive, Google Daydream or Samsung gear VR.
3.	Develop a scene in Unity that includes:

	<p>i. A cube, plane and sphere, apply transformations on the 3 game objects.</p> <p>ii. Add a video and audio source.</p>
4.	Develop a scene in Unity that includes a cube, plane and sphere. Create a new material and texture separately for three Game objects. Change the color, material and texture of each Game object separately in the scene. Write a C# program in visual studio to change the color and material/texture of the game objects dynamically on button click.
5.	Develop and deploy a simple marker based AR app in which you have to write a C# program to play video on tracking a particular marker.
6.	<p>Develop and deploy an AR app, implement the following using Vuforia Engine developer portal:</p> <ul style="list-style-type: none"> <li>i. Plane detection</li> <li>ii. Marker based Tracking(Create a database of objects to be tracked in Vuforia)</li> <li>iii. Object Tracking</li> </ul>
7.	<p style="text-align: center;"><b>Mini-Projects/ Case Study</b></p> <p>Create a multiplayer VR game (battlefield game). The game should keep track of score, no. of chances/lives, levels(created using different scenes), involve interaction, animation and immersive environment.</p> <p style="text-align: center;"><b>OR</b></p> <p>Create a treasure hunt AR application which should have the following features:</p> <ul style="list-style-type: none"> <li>i. A help button for instruction box to appear.</li> <li>ii. A series of markers which would give hints on being scanned.</li> <li>iii. Involve interaction, sound, and good UI.</li> </ul>
<p><b>Software Modeling and Architectures</b></p> <p><b>(Problem statement 1, 2 , 5 are mandatory and any one from 3 and 4)</b></p>	
1.	Consider a library, where a member can perform two operations: issue book and return it. A book is issued to a member only after verifying his credentials. Develop a use case diagram for the given library system by identifying the actors and use cases and associate the use cases with the actors by drawing a use case diagram. Use UML tool.
2.	<p>Consider online shopping system. Perform the following tasks and draw the class diagram using UML tool.</p> <p>Represent the individual classes, and objects</p> <p>Add methods</p> <p>Represent relationships and other classifiers like interfaces</p>
3.	<p>Consider the online shopping system in the assignment 2.</p> <p>Draw the sequence diagram using UML tool to show message exchanges</p>
4.	<p>Consider your neighboring travel agent from whom you can purchase flight tickets. To book a ticket you need to provide details about your journey i.e., on which date and at what time you would like to travel. You also need to provide your address. The agency has recently been modernized. So, you can pay either by cash or by card. You can also cancel a booked ticket later if you decide to change your plan. In that case you need to book a new ticket again. Your agent also allows you to book a hotel along with flight ticket. While cancelling a flight ticket you can also cancel hotel booking. Appropriate refund as per policy is made in case of cancellation.</p> <p>Perform the following tasks and draw the use case diagram using UML tool.</p> <ul style="list-style-type: none"> <li>a. Identify the use cases from a given non-trivial problem statement.</li> <li>b. Identify the primary and secondary actors for a system.</li> <li>c. Use to generalization of use cases and «include» stereotypes to prevent redundancy in the coding phase</li> </ul>

### Mini-Projects

5. Select a moderately complex system and narrate concise requirement Specification for the same. Design the system indicating system elements organizations using applicable architectural styles and design patterns with the help of a detailed Class diagram depicting logical architecture. Specify and document the architecture and design pattern with the help of templates. Implement the system features and judge the benefits of the design patterns accommodated.

### Learning Resources

#### **Text Books:**

#### **Artificial Intelligence**

1. Stuart Russell and Peter Norvig, “Artificial Intelligence: A Modern Approach”, Third edition, Pearson, 2003, ISBN :10: 0136042597
2. Deepak Khemani, “A First Course in Artificial Intelligence”, McGraw Hill Education(India), 2013, ISBN : 978-1-25-902998-1
3. Elaine Rich, Kevin Knight and Nair, “Artificial Intelligence”, TMH, ISBN-978-0-07-008770-5

#### **Information Security**

1. Atul Kahate, “Cryptography and Network Security”, 3e, McGraw Hill Education
2. Prakash C. Gupta, “Cryptography and Network Security”, PHI
3. V.K. Pachghare, “Cryptography and Information Security”, PHI Learning

#### **Cloud Computing**

1. A. Srinivasan, J. Suresh,” Cloud Computing: A Practical Approach for Learning and Implementation”, Pearson, ISBN: 978-81-317-7651-3
2. Rajkumar Buyya, Christian Vecchiola, S. Thamarai Selvi, “Mastering Cloud Computing”, McGraw Hill Education, ISBN-13:978-1-25-902995-0

#### **Augmented and Virtual Reality**

1. William R Sherman and Alan B Craig, “Understanding Virtual Reality: Interface, Application and Design”, (The Morgan Kaufmann Series in Computer Graphics). Morgan Kaufmann Publishers, San Francisco, CA, 2002
2. Alan B Craig, “Understanding Augmented Reality, Concepts and Applications”, Morgan Kaufmann Publishers, ISBN:978-0240824086

#### **Software Modeling and Architectures**

1. Jim Arlow, Ila Neustadt, “UML 2 and the unified process –practical object-oriented analysis and design”, Addison Wesley, Second edition, ISBN 978-0201770605
2. Len Bass, Paul Clements, Rick Kazman, "Software Architecture in Practice", Second Edition, Pearson ,ISBN 978-81-775-8996-2
3. Hassan Gomaa, “Software Modeling and Design- UML, Use cases, Patterns and Software Architectures”, Cambridge University Press, 2011, ISBN 978-0-521-76414-8
4. Erich Gamma, “Design Patterns”, Pearson, ISBN 0-201-63361-2

#### **Reference Books:**

1. Nilsson Nils J , “Artificial Intelligence: A new Synthesis”, Morgan Kaufmann Publishers Inc. San Francisco, CA, ISBN: 978-1-55-860467-4
2. Patrick Henry Winston, “Artificial Intelligence”, Addison-Wesley Publishing Company, ISBN: 0-201-53377-4
3. Andries P. Engelbrecht, “Computational Intelligence: An Introduction”, 2nd Edition-Wiley India-

ISBN: 978-0-470-51250-0

**Information Security**

1. William Stallings, Lawrie Brown, “Computer Security Principles and Practice”, 3rd\_Edition, Pearson
2. William Stallings, “Cryptography and Network Security Principals and Practice”, Fifth edition, Pearson
3. Nina Godbole, Sunit Belapure, “Cyber Security”, Wiley, ISBN: 978-81-265-2179-1

**Augmented and Virtual Reality**

1. Steven M. LaValle, “Virtual Reality”, Cambridge University Press, 2016
2. Alan B Craig, William R Sherman and Jeffrey D Will, “Developing Virtual Reality Applications: Foundations of Effective Design”, Morgan Kaufmann, 2009.
3. Schmalstieg / Hollerer, “Augmented Reality: Principles & Practice”, Pearson Education India; First edition (12 October 2016), ISBN-10: 9332578494
4. Sanni Siltanen, “Theory and applications of marker-based augmented reality”, Julkaisija – Utgivare Publisher. 2012. ISBN 978-951-38-7449-0

**Cloud Computing**

1. James Bond , “The Enterprise Cloud”, O'Reilly Media, Inc. ISBN: 9781491907627
2. Dr. Kris Jamsa, “Cloud Computing: SaaS, PaaS, IaaS, Virtualization and more”, Wiley Publications, ISBN: 978-0-470-97389-9
3. Anthony T. Velte Toby J. Velte, Robert Elsenpeter, “Cloud Computing: A Practical Approach”, 2010, The McGraw-Hill.

**Software Modeling and Architectures**

1. Gardy Booch, James Rumbaugh, Ivar Jacobson, “The unified modeling language user guide” , Pearson Education, Second edition, 2008, ISBN 0-321-24562-8.
2. Lan Sommerville, “Software Engineering”, 9th edition, ISBN-13: 978-0-13-703515-1 ISBN-10: 0-13-703515-2.

**@The CO-PO Mapping Matrix**

CO/PO	PO1	PO2	PO3	PO4	PO5	PO6	PO7	PO8	PO9	PO10	PO11	PO12
CO1	2	-	2	-	3	-	-	2	2	2	1	2
CO2	1	-	2	2	3	2	-	2	2	2	1	2
CO3	1	-	2	2	3	2	-	2	2	2	2	2
CO4	1	-	2	-	3	-	-	2	2	2	2	2
CO5	1	-	2	-	3	-	-	2	2	2	2	2
CO6	1	-	2	-	3	-	-	2	2	2	2	2

**Savitribai Phule Pune University**  
**Third Year of Engineering (2019 Course)**  
**310259: Audit Course 6**


[Home](#)

In addition to credits, it is recommended that there should be audit course, in preferably in each semester starting from second year in order to supplement students' knowledge and skills. Student will be awarded the bachelor's degree if he/she earns specified total credit [1] and clears all the audit courses specified in the curriculum. The student will be awarded grade as AP on successful completion of audit course. The student may opt for one of the audit courses per semester, starting in second year first semester. Though not mandatory, such a selection of the audit courses helps the learner to explore the subject of interest in greater detail resulting in achieving the very objective of audit course's inclusion. List of options offered is provided. Each student has to choose one audit course from the list per semester. Evaluation of audit course will be done at institute level itself. Method of conduction and method of assessment for audit courses are suggested.

#### Criteria

The student registered for audit course shall be awarded the grade AP (Audit Course Pass) and shall be included such AP grade in the Semester grade report for that course, provided student has the minimum attendance as prescribed by the Savitribai Phule Pune University and satisfactory performance and secured a passing grade in that audit course. No grade points are associated with this 'AP' grade and performance in these courses is not accounted in the calculation of the performance indices SGPA and CGPA. Evaluation of audit course will be done at institute level itself [1]

#### Guidelines for Conduction and Assessment (Any one or more of following but not limited to):

- |   |   |
|---|---|
| <ul style="list-style-type: none"> <li>Lectures/ Guest Lectures</li> <li>Visits (Social/Field) and reports</li> <li>Demonstrations</li> </ul> | <ul style="list-style-type: none"> <li>Surveys</li> <li>Mini-Project</li> <li>Hands on experience on focused topic</li> </ul> |
|---|---|

#### Course Guidelines for Assessment (Any one or more of following but not limited to):

- Written Test
- Demonstrations/ Practical Test
- Presentations, IPR/Publication and Report

#### Audit Course 6 Options

Audit Course Code	Audit Course Title
310259(A)	Digital and Social Media Marketing
310259(B)	Sustainable Energy Systems
310259(C)	Leadership and Personality Development
310259(D)	Foreign Language (one of Japanese/Spanish/French/German). Course contents for <b>Japanese (Module 4)</b> are provided. For other languages institute may design suitably.
310259(E)	Learn New Skills - Software Development Using Agility Approach

**Note:** It is permitted to opt one of the audit courses listed at SPPU website too, if not opted earlier.  
<http://collegecirculars.unipune.ac.in/sites/documents/Syllabus%202017/Forms/AllItems.aspx>  
[http://www.unipune.ac.in/university\\_files/syllabi.htm](http://www.unipune.ac.in/university_files/syllabi.htm)

**Savitribai Phule Pune University**  
**Third Year of Engineering (2019 Course)**  
**Audit Course 6**  
**310259(A): Digital and Social Media Marketing**


[Home](#)

**Prerequisites:** Internet Technologies

**Course Objectives:**

- To understand the importance of digital marketing
- To understand the social media and marketing

To understand the effective marketing strategies and ways

**Course Outcomes:**

On completion of the course, learners will be able to

**CO1:** Understand the fundamentals and importance of digital marketing

**CO2:** Use the power of social media for business marketing

**CO3:** Analyze the effectiveness of digital marketing and social media over traditional process

**Course Contents**

1. A Framework for Digital Marketing
2. Domain Names, Email, and Hosting
3. Yes, You need a Website
4. The Three Components of a Modern Website: Mobile, Fast, and Accessible
5. Lock It Down: Digital Privacy, Data Security, and the Law
6. Social Media
7. Email Marketing
8. Online Advertising

**Reference Books :**

1. Avery Swartz, “See You on the Internet: building your small business with Digital Marketing”, ISBN 978-1-989603-08-6.
2. Social Media Marketing Workbook (2021): How to Use Social Media for Business (2021 Social Media Marketing 1).

**@The CO-PO Mapping Matrix**

CO\PO	PO1	PO2	PO3	PO4	PO5	PO6	PO7	PO8	PO9	PO10	PO11	PO12
<b>CO1</b>	1	1	-	1	-	1	-	1	-	-	-	-
<b>CO2</b>	-	1	2	-	1	-	-	-	-	-	1	-
<b>CO3</b>	2	-	2	2	1	-	1	-	-	-	-	-



**Savitribai Phule Pune University**  
**Third Year of Engineering (2019 Course)**  
**Audit Course 6**  
**310259(B): Sustainable Energy Systems**


[Home](#)

**Prerequisites:** General awareness of environment and natural resources of energy

**Course Objectives:**

- To understand the importance of sustainable energy systems development
- To create awareness about renewable energy sources and technologies
- To learn about adequate inputs on a variety of issues in harnessing renewable energy
- To recognize current and possible future role of renewable energy sources

**Course Outcomes:**

On completion of the course, learners will be able to

**CO1:** Comprehend the importance of Sustainable Energy Systems

**CO2:** Correlate the human population growth and its trend to the natural resource degradation and develop the awareness about his/her role towards Sustainable Energy Systems protection

**CO3:** Identify different types of natural resource pollution and control measures

**CO4:** Correlate the exploitation and utilization of conventional and non-conventional resources

**Course Contents**

1. **Wind Energy:** Power in the Wind, Types of Wind Power Plants (WPPs), Components of WPPs, Working of WPPs, Siting of WPPs, Grid integration issues of WPPs.
2. **Solar Pv and Thermal Systems:** Solar Radiation, Radiation Measurement, Solar Thermal Power Plant, Central Receiver Power Plants, Solar Ponds, Thermal Energy storage system with PCM, Solar Photovoltaic systems: Basic Principle of SPV conversion, Types of PV Systems, Types of Solar Cells, Photovoltaic cell concepts: Cell, module, array, PV Module I-V Characteristics, Efficiency and Quality of the Cell, series and parallel connections, maximum power point tracking, Applications.
3. **Other Energy Sources:** Tidal Energy: Energy from the tides, Barrage and Non Barrage Tidal power systems. Wave Energy: Energy from waves, wave power devices. Ocean Thermal Energy Conversion (OTEC), Hydrogen Production and Storage. Fuel cell: Principle of working, various types, construction and applications. Energy Storage System, Hybrid Energy Systems.

**Reference Books :**

1. Joshua Earnest, Tore Wizeliu, "Wind Power Plants and Project Development", PHI Learning Pvt.Ltd, New Delhi, 2011.
2. D.P.Kothari, K.C Singal, Rakesh Ranjan, "Renewable Energy Sources and Emerging Technologies", PHI Learning Pvt .Ltd, New Delhi, 2013.
3. A.K.Mukerjee and Nivedita Thakur, "Photovoltaic Systems: Analysis and Design", PHI Learning Private Limited, New Delhi, 2011

**@The CO-PO Mapping Matrix**

CO\PO	PO1	PO2	PO3	PO4	PO5	PO6	PO7	PO8	PO9	PO10	PO 11	PO12
<b>CO1</b>	-	-	-	-	-	-	1	-	-	-	-	-
<b>CO2</b>	-	-	-	-	-	-	2	-	-	-	-	1
<b>CO3</b>	-	-	-	-	-	-	1	-	-	-	-	-
<b>CO4</b>	-	-	-	-	-	2	2	-	-	-	-	2

**Savitribai Phule Pune University**  
**Third Year of Engineering (2019 Course)**

**Audit Course 6**

**310259(C): Leadership and Personality Development**

[Home](#)

**Prerequisites:** General awareness of communication and relationship.

**Course Objectives:**

- To understand the importance of communication
- To create awareness about teamwork and people skills
- To know thyself
- To recognize current and possible future of new-age thinking

**Course Outcomes:**

On completion of the course, learners will be able to

**CO1:** Express effectively through communication and improve listening skills

**CO3:** Develop effective team leadership abilities.

**CO4:** Explore self-motivation and practicing creative/new age thinking.

**CO5:** Operate effectively in heterogeneous teams through the knowledge of team work, people skills and leadership qualities.

**Course Contents**

**1. Communication :**

Listening Skills, Communication - 7 C's, Vision and Charisma, Planning and Organizing - Complex Tasks and Ideas --> Actionable Tasks, Presentation Skills.

**2. Teamwork and People Skills :**

Talent Picking skills, Strong networking and Employee engagement, Coach and Mentor the team, Influencing, Delegate and Empower, Generous, open communicator, Patience and Clarity of Mind, Inspire and Motivate, Ensure Team Cohesion, Empathy, Trust and Reliability.

**3. New-age Thinking :**

Strategic Thinking, Critical and Lateral Thinking, Problem Solving Skills, Flexibility, Change Management – VUCA.

**4. Self-Awareness :**

What is Self? – Real, Ideal and Social Self, Concepts related to Self - Self Concept, Self-Presentation, Self-Regulation and Impression Management, Definition and Causes of Prejudice, Relationship between Prejudice, Discrimination and Exclusion, Application – Attitudinal Change and Reducing Prejudices, Self Esteem and Self Awareness, SWOT – JOHARI, Self Esteem Quiz, Introduce Your Partner, Self Introduction - How to sell yourself?-appearance, voice modulation, verbal(simple language), Motivation and Optimism, Positive Emotions and Success.

**Reference Books :**

1. Paul Sloane, "The Leader's Guide to Lateral Thinking Skills Unlocking the Creativity and Innovation in You and Your Team", 2006
2. Ronald Bennett, Elaine Millam, "Leadership for engineers : the magic of mindset"
3. Urmila Rai and S.M. Rai, "Business Communication", Himalay Publication House
4. Baron R, Byrne D, Branscombe N, BharadwajG ( 2009), "Social Psychology, Indian adaptation", Pearson , New Delhi
5. Baumgartner S.R, Crothers M.K. (2009) "Positive Psychology", Pearson Education.

**@The CO-PO Mapping Matrix**

COP O	PO1	PO2	PO3	PO4	PO5	PO6	PO7	PO8	PO9	PO10	PO11	PO12
CO1	1	-	-	-	-	2	-	1	1	3	-	2
CO2	-	-	-	-	-	-	-	1	-	2	1	2
CO3	-	-	-	-	-	1	-	-	2	1	-	1
CO4	-	-	-	-	-	-	-	1	-	-	2	1

**Savitribai Phule Pune University**  
**Third Year of Engineering (2019 Course)**

**Audit Course 6**

**310259(D): Foreign Language ( Japanese ) Module 4**


[Home](#)

**Prerequisites:** We recommend that candidates should have previously completed AC3-V(210251) , AC4-V (210260) and AC-5(310250)

**Course Objectives:**

- To open up more doors and job opportunities
- To introduce to Japanese society, culture and entertainment

**Course Outcomes:**

On completion of the course, learner will be able to

**CO1:** Have the ability to communicate confidently and clearly in the Japanese language

**CO2:** Understand the nature of Japanese script

**CO3:** Get introduced to reading, writing and listening skills

**CO4:** Develop interest to pursue further study, work and leisure

**Course Contents**

1. Introduction to types of adjectives (i and na)
2. Formation of adjectives (according to tense / negative / affirmative)
3. Introduction to more particles
4. Making sentences using various particles / verbs / adjectives
5. Topic based vocabulary (Places / Train travel related / Technical Katakana words)
6. More verb forms (te form, ta form, nai form, root verb etc.)
7. Question words
8. Further 25 Kanjis
9. Scenario based conversation practice / skits / role plays (At the market, At the hospital etc.)

**Reference Books :**

1. Minna No Nihongo, “JapaneseforEveryone”,ElementaryMainTextbook1-1(IndianEdition),GoyalPublishers and Distributors Pvt.Ltd.
2. <http://www.tcs.com>([http://www.tcs.com/news\\_events/press\\_releases/Pages/TCS-Inaugurates-Japan-centric-Delivery-Center-Pune.aspx](http://www.tcs.com/news_events/press_releases/Pages/TCS-Inaugurates-Japan-centric-Delivery-Center-Pune.aspx))
3. Kazuko Karasawa, Mikiko Shibuya, “Nihongo Challenge N4 N5 Kannji Tomoko Kigami”, ISBN-10 4872177576,Ask Publishing Co.,Ltd.

**@The CO-PO Mapping Matrix**

COP O	PO1	PO2	PO3	PO4	PO5	PO6	PO7	PO8	PO9	PO 10	PO 11	PO 12
CO1	-	-	-	-	-	-	-	-	1	3	1	1
CO2	-	-	-	-	1	-	-	-	-	3	1	1
CO3	-	-	-	-	1	-	-	-	-	3	2	2
CO4	-	-	-	-	-	-	-	-	-	1	-	1

## Savitribai Phule Pune University Third Year of Engineering (2019 Course)

### Audit Course 6

#### 310259(E): Learn New Skill- 'Software Development Using Agility Approach'


[Home](#)

**Prerequisites:** Software Engineering (210253)

#### Course Objectives:

- To understand the fundamentals of Dev Ops
- To understand the Agility and ways of Agility
- To understand the software development using Agility approach

#### Course Outcomes:

On completion of the course, learner will be able to

**CO1:** Illustrate the agility and principles

**CO2:** Understand the software development using agile methodology

**CO3:** Apply Dev Ops for the software product development

**CO4:** Develop software products for early delivery through continual feedback and learning

#### Course Contents

1. **THE THREE WAYS** :Agile, continuous delivery and the three ways, The First Way: The Principles of Flow, The Second Way: The Principle of Feedback, The Third Way: The Principles of Continual Learning.
2. **WHERE TO START** :Selecting which value stream to start with, Understanding the work in our value stream..., How to design our organization and architecture, How to get great outcomes by integrating operations into the daily work for development.
3. **THE FIRST WAY: THE TECHNICAL PRACTICES OF FLOW** : Create the foundations of our deployment pipeline, Enable fast and reliable automated testing, Enable and practice continuous integration, Automate and enable low-risk releases, Architect for low-risk releases.
4. **THE SECOND WAY: THE TECHNICAL PRACTICES OF FEEDBACK** :Create telemetry to enable seeing and solving problems, Analyze telemetry to better anticipate problems, Enable feedback so development and operation can safely deploy code, Integrate hypothesis-driven development and A/B testing into our daily work, Create review and coordination processes to increase quality of our current work.
5. **THE THRID WAY: THE TECHNICAL PRACTICES OF CONTINUAL LEARNING** : Enable and inject learning into daily work, Convert local discoveries into global improvements, Reserve time to create organizational learning, Information security as everyone's job, every day, Protecting the deployment pipeline.

#### Reference Books :

1. Gene Kim, Jez Humble, Petrick Debois, "The Dev Ops Handbook: How to Create World-Class Agility, Reliability, and Security in Technology Organizations"
2. Len Bass, Ingo Weber, Liming Zhu, "Dev Ops: A Software Architect's Perspective " Publisher(s): Addison-Wesley Professional, ISBN: 9780134049885

**Note:** This is sample contents for Software Development Using Agility Approach, however the course instructor may design suitable course giving opportunity to the students for learning new skills.

#### @The CO-PO Mapping Matrix

CO\PO	PO1	PO2	PO3	PO4	PO5	PO6	PO7	PO8	PO9	PO 10	PO 11	PO 12
<b>CO1</b>	1	1	2	1	3	1	-	1	-	1	-	-
<b>CO2</b>	-	3	2	2	1	-	-	-	1	1	-	1
<b>CO3</b>	2	3	1	1	-	1	1	-	-	-	-	1
<b>CO4</b>	2	1	1	3	1	-	1	1	-	1	1	1

## Acknowledgement

It is with great pleasure and honor that I share the curriculum for Third Year of Computer Engineering (2019 Course) on behalf of Board of Studies (BoS), Computer Engineering. We, members of BoS are giving our best to streamline the processes and curricula design at both UG and PG programs.

It is always the strenuous task to balance the curriculum with the blend of core courses, current developments and courses to understand social and human values. By considering all the aspects with adequate prudence the contents are designed satisfying most of the necessities as per AICTE guidelines and to make the graduate competent enough as far as employability is concerned. I sincerely thank all the minds and hands who work adroitly to materialize these tasks. I really appreciate everyone's contribution and suggestions in finalizing the contents.

Success is sweet. But it's sweeter when it's achieved thorough co-ordination, cooperation and collaboration. I am overwhelmed and I feel very fortunate to be working with such a fabulous team- the Members of Board of Studies, Computer Engineering!

Even in these anxious situation, during the time of this unfortunate pandemic, each and every person, including the course coordinators and their team members, have worked seamlessly to come up with this all-inclusive curriculum for Third Year of Computer Engineering.

Thank you to all of you for delivering such great teamwork. I don't think it would have been possible to achieve the goal without each and every one of your efforts! I would like to express my deep gratitude to **Dr. Pramod D. Patil (Dr. D. Y. Patil Institute of Technology, Pimpri), member BoS, Computer Engineering**, for coordinating the complete activity and getting it to completion in a smooth manner.

I deeply appreciate and thank the managements of various colleges affiliated to SPPU for helping us in this work. These colleges have helped us by arranging sessions for preliminary discussion in the initial stage and at the same time in conducting Faculty Development Programs for various courses of the revised curriculum. All your support is warmly appreciated.

I sincerely appreciate, the hard work put in by the course coordinators and their team members, without your intellectual work and creative mind, and it would have not been possible to complete this draft. You have been a valuable member of our team!

Special thanks are due to Dr. Santosh Kumar Chobe, Dr. Jyoti Rao, Dr. Swati Nikam, Dr. C. R. Jadhav, Dr. S. S. Das, Dr. Rachna Somkunwar, Prof. Rajesh D. Bharati, Prof. Rupesh Mahajan for helping with the formatting and crisp presentation of this draft. I would like to thank you from the core of my heart. Thank you for always being your best selves and contributing to the work.

I am thankful to Prof. Abhijit D. Jadhav, Dr. D. Y. Patil Institute of Technology, Pimpri for the time he has spent in critically reading the draft and giving the final touches. I appreciate his initiative and thank him for his time, patience and hard work!

Thank you all, for not only your good work but also for all the support you have given each other throughout the drafting process, that's what makes the team stronger! You took the meaning of teamwork to a whole new level.

Thank you for all your efforts!

Professor (Mrs.) Dr. Varsha H. Patil, Chairman, and  
Members- Dr. Shirish Sane, Dr. Sunil Bhirud, Dr. Manik Dhore, Dr. Pramod Patil, Dr. Girish Khilari, Dr. Sachin Lodha, Dr. Parikshit Mahalle, Dr. Venkatesharan, Dr. Geetanjali Kale, Dr. Suhasini Itkar, Dr. R. V. Patil and Dr. P. M. Yawalkar.

**Board of Studies (BoS), Computer Engineering, Faculty of Science and Technology,  
Savitribai Phule Pune University.**

## Task Force at Curriculum Design

### 1. Advisors, the Team of Board of Studies-

Dr. Varsha Patil (Chairman), Dr. Shirish Sane, Dr. Sunil Bhirud, Dr. Manik Dhore, Dr. Pramod Patil, Dr. Rajesh Prasad, Dr. Girish Khilari, Dr. Sachin Lodha, Dr. Parikshit Mahalle, Dr. Venkatesharan, Dr. Geetanjali Kale, Dr. Suhasini Itkar, Dr. R. V. Patil and Dr. P. M. Yawalkar.

### 2. Team Leader- Dr. Pramod D. Patil, Dr. D. Y. Patil Institute of Technology, Pimpri

### 3. Teams, Course Design-


[Home](#)

Name of Course	Team Coordinator	Team Members	
<b>Database Management Systems</b>	Dr. Anuradha Thakare	Dr. Sarika Nitin Zaware Dr. S. B. Tambe Prof. Ranjit M. Gawande	Prof. Rahul Patil Prof. Prashant Ahire Dr. Sharmila Wagh
<b>Theory of Computation</b>	Dr. Sunil Dhore	Dr. Santosh Chobe Dr. Jyoti Rao Dr. G.R.Shinde Mr. Tushar Samnerkar (Industry)	Dr. Vaishali Tidake Prof. Anita Shinde Mr. Vivek Kulkarni (Industry)
<b>Systems Programming and Operating Systems</b>	Dr. Manisha Bhende	Dr. R.A. Satao Prof. Rupesh Mahajan Prof. Mrs.B.Mahalakshmi Prof. Mrs. Neelam Patil	Dr. V. S. Pawar Prof. S. R. Pandit Prof. Mrs. Dhanashree Patel
<b>Computer Networks and Security</b>	Dr. P. B. Kumbharkar	Dr. Aparna A. Junnarkar Dr. A.V. Dhumane Dr. Vinod V. Kimbahune	Prof. D. B. Gothwal Dr. M. L. Dhore
<b>Elective I: Internet of Things and Embedded Systems</b>	Dr. A. B. Pawar	Dr. Sandeep Chaware Dr. M.S. Chaudhari Dr. M.P. Wankhade	Mr. Rajnikant (Industry) Mr. Mahesh Aher (Industry)
<b>Elective I: Human Computer Interface</b>	Dr. S. D. Babar	Prof. Mrs. G. J. Chhajed Prof. D.D. Sapkal Prof. Mrs. Jayshree R. Pansare Mr. Mukesh Jain (Industry) Prof. Mrs. Shailaja N. Lohar	Prof. S. A. Thanekar Dr. Deepak Dharrao Dr. Ganesh Bhutkar Mr. Himmat Sankhala (Industry)
<b>Elective I: Distributed System</b>	Dr. Amar Buchade	Prof. Rajesh Bharati Dr. Suresh V. Limkar Mr. Pratik Dixit (Industry)	Dr. Swati A. Bhavsar Dr. Sonali Patil Dr. Rachna Somkunwar Mr. Vijay Bahiraji (Industry)
<b>Elective I: Software Project Management</b>	Dr. Sachin Sakhare	Dr. R. L. Paikrao Prof. Santosh Sambare Prof. Pimpalkar S.P.	Prof. Shinde Sushma S Prof. Mrs. Vina M Lomte Mr. Prashant Pund (Industry) Mr. Shekhar Dhupkar (Industry)
<b>Database Management System Laboratory</b>	Prof. Rahul Patil	Prof. Rajesh Bharati	Nitin Ghadage (Industry)
<b>Computer Networks and Security Laboratory</b>	Dr. Vinod V. Kimbahune	Dr. P. B. Kumbharkar Dr. Aparna A. Junnarkar Dr. A.V. Dhumane	Prof. D. B. Gothwal Dr. M. L. Dhore
<b>Laboratory Practice I</b>	Dr. Amol Potgantwar	Dr. Manisha Bhende Dr. M.P. Wankhade Mrs. Shailaja N. Lohar	Dr. Sonali Patil Prof. Santosh Sambare
<b>Seminar</b>	Dr. Swati A. Bhavsar	Mr. Rushikesh Jadhav (Industry) Mr. Krishna Auti (Industry)	Dr. (Mrs.) Nuzhat F. Shaikh Mr. Ranjit M. Gawande



<b>Audit Course 5</b>	Dr. Kishor Wagh	Dr. S. S. Das Dr. D. V. Patil	Dr. Sandeep Patil Dr. Bendre Mr. B. B. Gite
<b>Data Science and Big Data Analytics</b>	Dr. Sheetal Sonawane	Dr. H. K. Khanuja Prof. Devidas S. Thosar Dr. S. K. Shinde Mr. Anand Bhalerao (Industry) Mr. Amod Vaidya (Industry)	Dr. B. D. Phulpagar Dr. K. V. Metre Mr. Atul Bengeri (Industry) Mr. Summer Patil (Industry) Mr. Sanjeev Kumar (Industry)
<b>Web Technology</b>	Prof. Abhijit D. Jadhav	Prof. Jayvant Devare	Mr. Avinash Patil (Industry) Mr. Saikrishna Mamidishetty (Industry)
<b>Artificial Intelligence</b>	Dr. J. R. Prasad	Dr. Gayatri M. Bhandari Dr. V. P. Vikhe Dr. Snehal Mohan Kamalapur	Dr. K Rajeswari Dr. Mrs. Madhuri Potey
<b>Elective II: Information Security</b>	Dr. Swati Nikam	Dr. Pathan Mohd Shafi Dr. Mininath Nighot Dr. Ms. K.C. Nalavade	Dr. Lomte Archana C. Dr. Amol Potgantwar Mr. Akshay Kokil (Industry)
<b>Elective II: Augmented and Virtual Reality</b>	Dr. (Mrs.) Nuzhat F. Shaikh	Prof. Sagar Balasaheb Shinde Prof. Shweta Ashish Koparde	Prof. Sanjay Agrawal Prof. Priyanka More Mr. Soumya Ranjan (Industry) Mr. Ravi Kiran (Industry)
<b>Elective II: Cloud Computing</b>	Dr. S. K. Sonkar	Prof. Abhijit D. Jadhav Dr. Pankaj Agarkar Dr. N. M. Ranjan	Dr. A. S. Rumale Prof. Thombre B. H. Mr. Ashok Pomnar (Industry) Mr. Santosh Ugale (Industry)
<b>Elective II: Software Modeling and Architectures</b>	Dr. M. A. Pradhan	Prof. Mrs. Dipalee Divakar Rane Prof. Jyoti Kulkarni	Dr. Neeta Deshpande Prof. Nareshkumar Mustary Dr. Aarti D K
<b>Internship</b>	Dr. Gitanjali V. Kale	Mr. Arun Kadekodi - (Industry) Mr. Nilesh Deshmukh - (Industry) Prof. Pradnya Kulkarni	Prof. Dheeraj Agrawal Prof. Pranjali Joshi
<b>Data Science and Big Data Analytics Laboratory</b>	Dr. H. K. Khanuja	Dr. Sheetal Sonawane Prof. Devidas S. Thosar Dr. S. K. Shinde Mr. Anand Bhalerao (Industry) Mr. Amod Vaidya (Industry)	Dr. B. D. Phulpagar Dr. K. V. Metre Mr. Atul Bengeri (Industry) Mr. Summer Patil (Industry) Mr. Sanjeev Kumar (Industry)
<b>Web Technology Laboratory</b>	Prof. Abhijit D. Jadhav	Mr. Avinash Patil (Industry)	Mr. Saikrishna Mamidishetty (Industry)
<b>Laboratory Practice II</b>	Dr. Snehal Mohan Kamalapur	Dr. K Rajeswari Dr. Pathan Mohd Shafi Dr. Shaikh Nuzhat Faiz	Dr. N. M. Ranjan Dr. M. A. Pradhan
<b>Audit Course 6</b>	Dr. Sangve Sunil M.	Dr. S. S. Das	Prof. Abhijit D. Jadhav

[Back to Table of Contents](#)