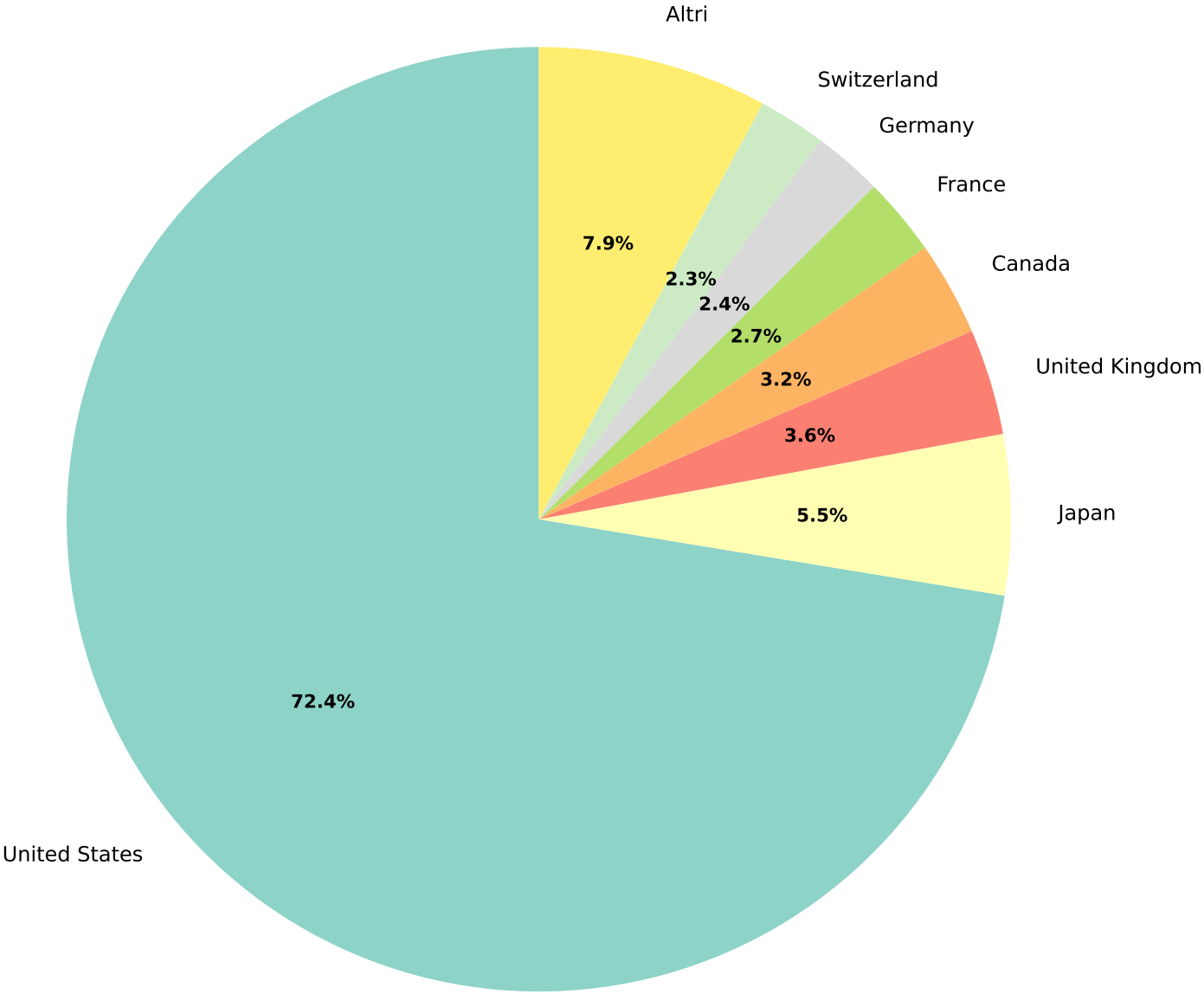
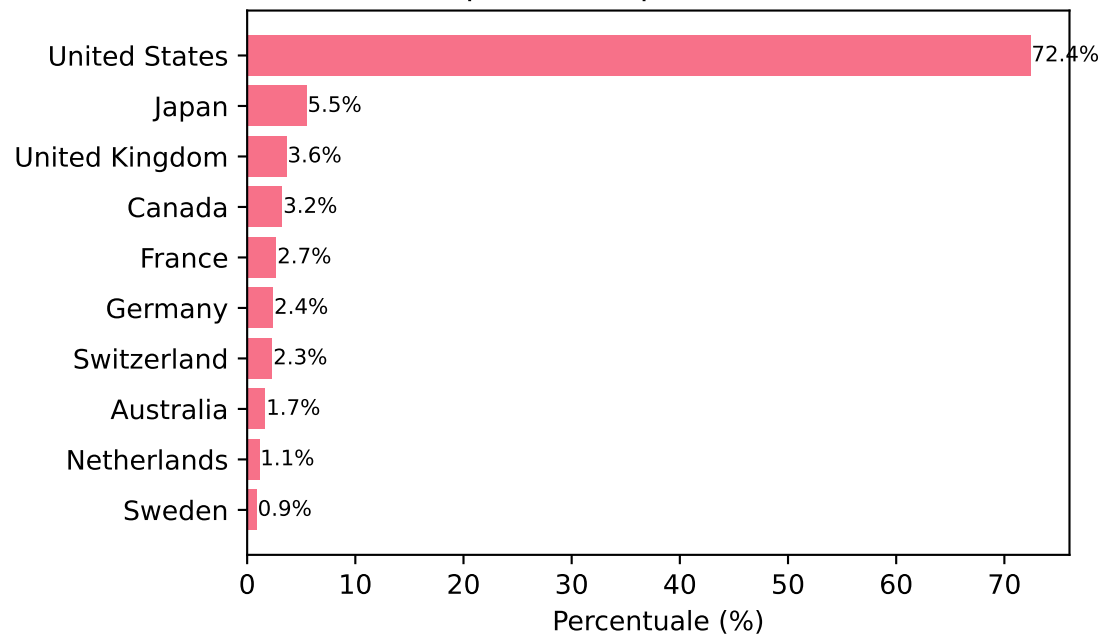


Allocazione Geografica ETF

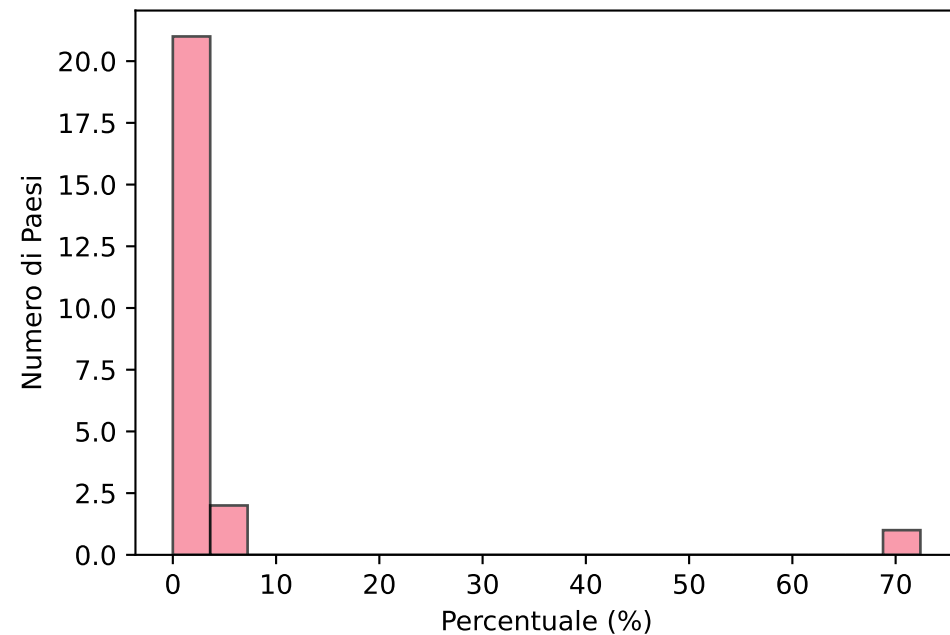


Paese	Peso Totale	Percentuale
Dettaglio Allocazione per Paese		
United States	72.35	72.40%
Japan	5.48	5.48%
United Kingdom	3.63	3.63%
Canada	3.23	3.23%
France	2.68	2.68%
Germany	2.39	2.39%
Switzerland	2.31	2.31%
Australia	1.66	1.66%
Netherlands	1.11	1.11%
Sweden	0.87	0.87%
Spain	0.86	0.86%
Italy	0.80	0.80%
Hong Kong	0.55	0.55%
Denmark	0.44	0.44%
Singapore	0.41	0.41%
Ireland	0.26	0.26%
Finland	0.25	0.25%
Belgium	0.22	0.22%
Israel	0.20	0.20%
Norway	0.15	0.15%
Austria	0.04	0.04%
New Zealand	0.02	0.02%
Portugal	0.02	0.02%
European Union	0.00	0.00%
TOTALE	99.93	99.98%

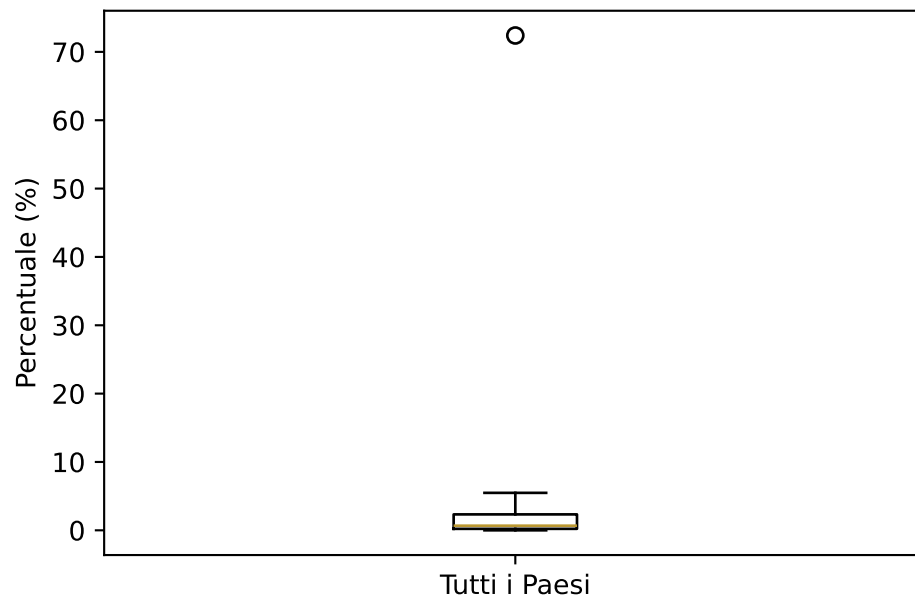
Top 10 Paesi per Allocazione



Distribuzione delle Allocazioni



Box Plot delle Allocazioni



STATISTICHE RIASSUNTIVE

Totale holdings: 1260
Numero di paesi: 24

CONCENTRAZIONE:

Top 3 paesi: 81.51%
Top 5 paesi: 87.42%
Top 10 paesi: 95.76%

DISTRIBUZIONE:

Media: 4.17%
Mediana: 0.68%
Dev. Standard: 14.60%

ESTREMI:

Max allocazione: 72.40% (United States)
Min allocazione: 0.00% (European Union)

Report generato: 18/09/2025 20:25