

ATM

ATM Transactions Analysis Dashboard

[Home](#)[Overview](#)[Detail](#)

ATM TRANSACTION ANALYSIS



Home

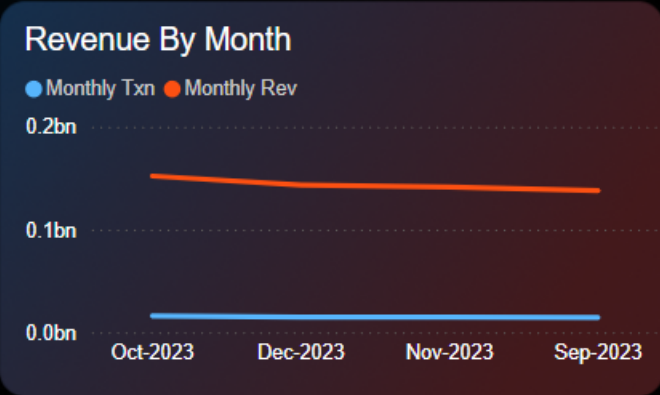
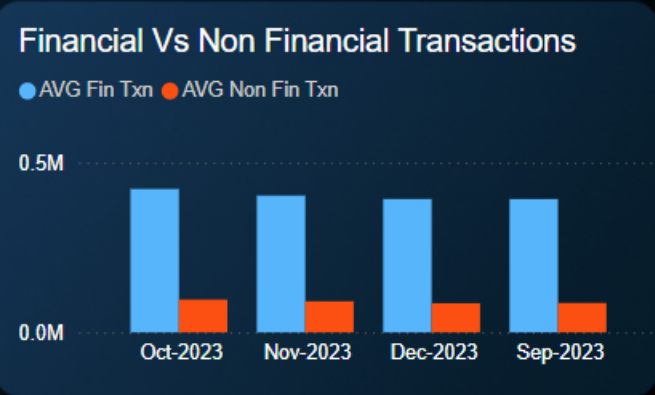
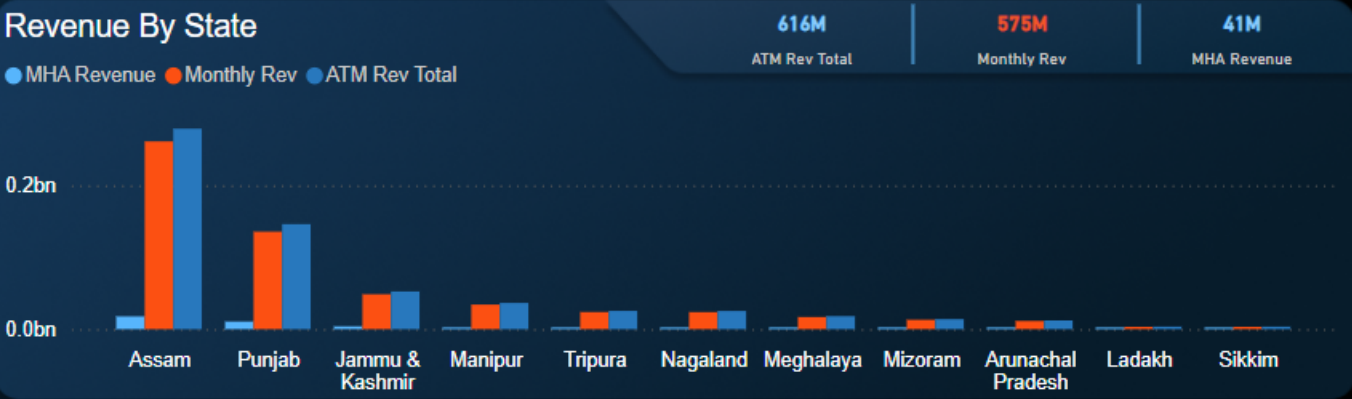
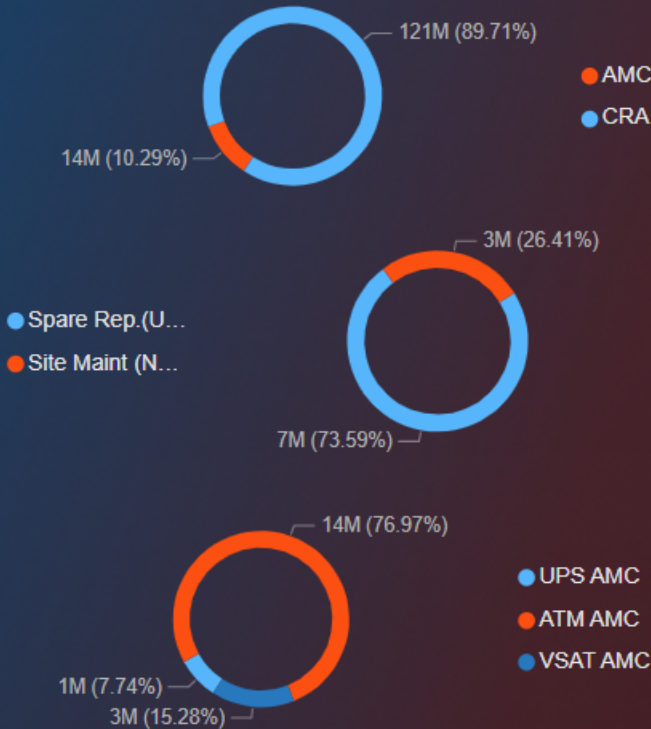
Overview

Detail

Cost Analysis

ATM Cost and Maintenance

Dec Nov Oct Sep



ATM TRANSACTION ANALYSIS



Home

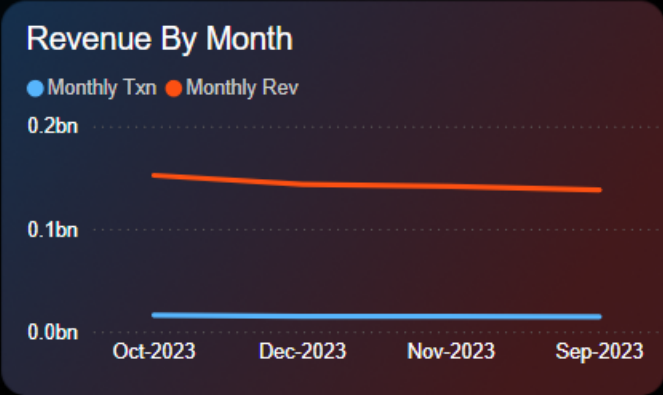
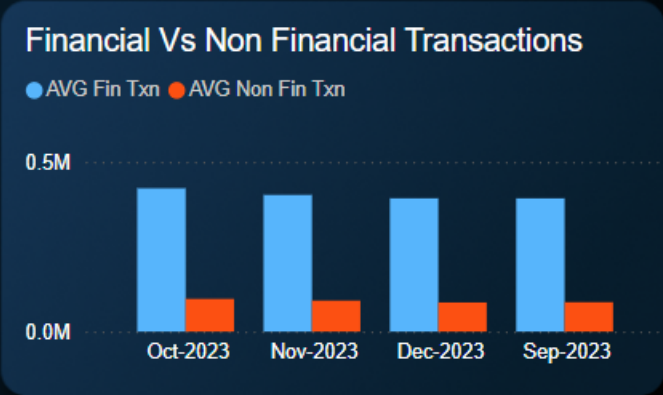
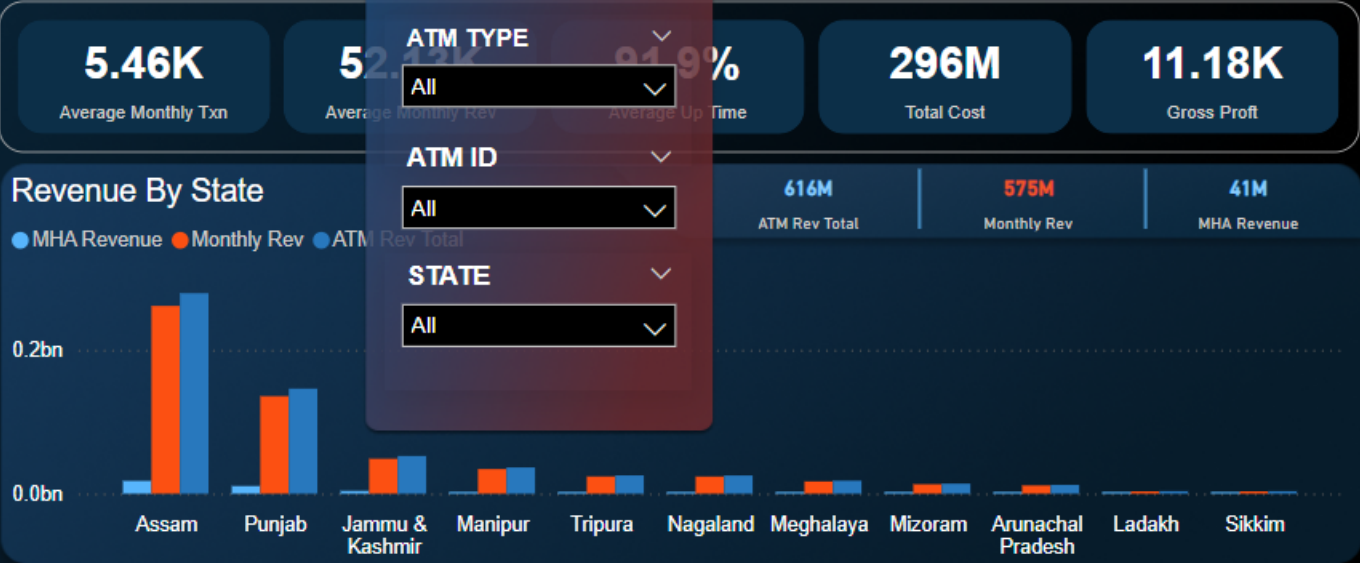
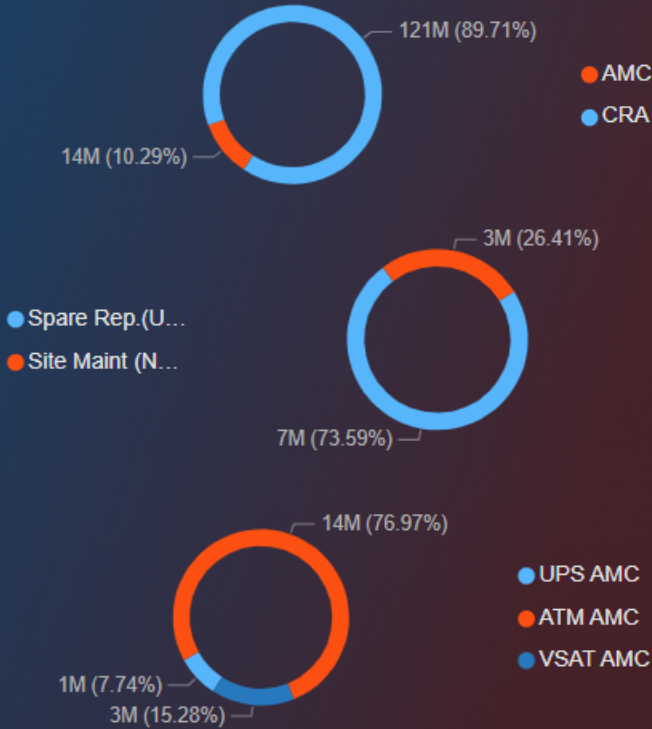
Overview

Detail

Cost Analysis

ATM Cost and Maintenance

Dec Nov Oct Sep



ATM TRANSACTION ANALYSIS

Home

Overview

Detail

Range Analysis

By State and Revenue Performance

Margin Range

	ATM ID
0% 5%	127
10% 15%	186
15% 20%	185
20% 25%	259
25% 30%	294
5% 10%	154
Above 30%	8562
Below 0%	1309
Total	11076

Transaction Range

	ATM ID
50 75	620
75 100	730
Below 50	832
100 125	1048
125 150	1228
150 175	1232
175 200	1260
Above 200	4126
Total	11076

5.46K

Average Monthly Txn

52.13K

Average Monthly Rev

91.9%

Average Up Time

296M

Total Cost

11.18K

Gross Profit

Detail Analysis

By State and Revenue Performance

Revenue Performance	Monthly Rev	Monthly Txn	Gross Profit	Up Time (%)	AVG Total TXN	EBILL
10K 20K	14332.38	1695.38	6038.31	89.2%	55.63	1995.64
Arunachal Pradesh	14345.81	1720.04	8023.93	80.5%	56.33	2546.37
Assam	14928.85	1508.59	6570.14	88.9%	49.54	2244.86
Jammu & Kashmir	13708.38	1602.79	6284.06	89.3%	52.60	1717.03
Ladakh	13724.50	1585.87	10355.10	93.8%	51.97	2255.24
Manipur	13756.14	1479.71	15386.29	74.4%	48.71	2804.00
Meghalaya	11967.67	1717.67	12714.67	58.3%	56.00	
Mizoram	12829.00	1051.00	4051.00	100.0%	34.00	
Nagaland	14768.25	1327.25	13676.00	68.8%	43.00	1461.50
Punjab	15181.71	2045.60	3660.59	92.5%	67.14	2241.56
Sikkim	14343.93	1864.47	3004.77	83.3%	61.13	2169.43
Tripura	17300.11	2134.44	3690.33	97.8%	69.78	2519.00
20K 25K	20872.19	2354.91	4530.88	88.7%	77.40	1867.75
25K 30K	25441.20	2848.77	6117.07	88.7%	93.50	2050.08
30K 35K	30262.56	3366.38	10042.54	90.6%	110.51	2075.56
35K 40K	35038.83	3827.50	13920.93	92.2%	125.56	2141.60
40K 50K	41965.05	4483.47	19581.15	91.6%	147.18	2186.55
Above 50K	67510.94	6970.74	43282.00	93.3%	228.42	2280.54
Below 10K	5529.36	686.30	12220.46	82.6%	22.48	2214.69
Total	52128.69	5457.22	30920.86	91.9%	178.89	2214.45