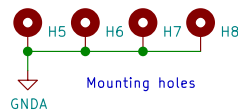
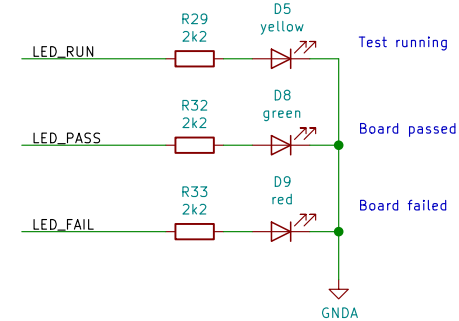
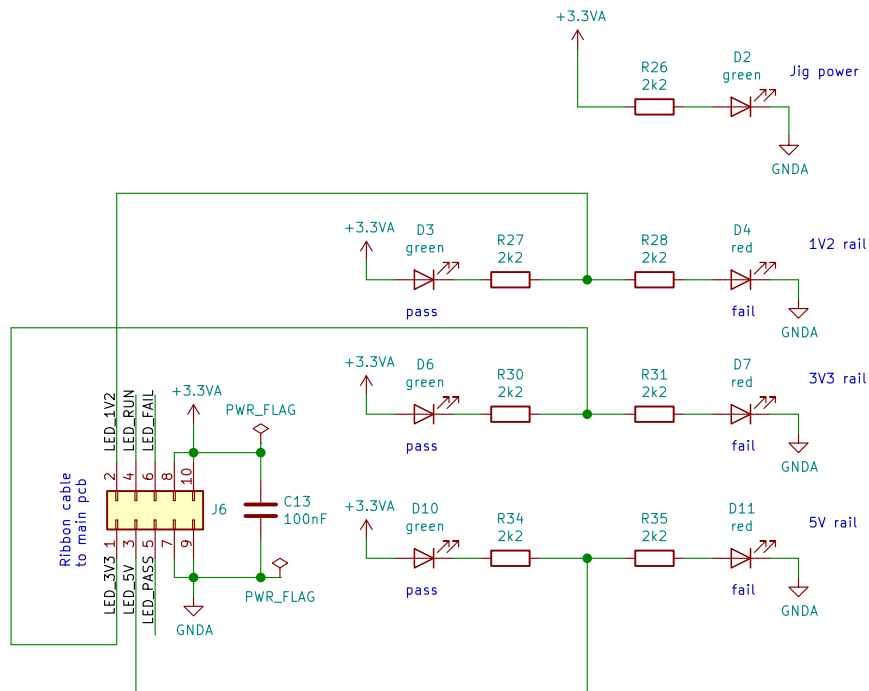


Separate pcb for the LEDs for better visibility
Use GNDA and 3.3VA to not connect any nets with the main pcb



Test Jig for Glasgow revC1
by Electronic Eel

License 0BSD or Apache 2.0



Sheet: /led-board/
File: led-board.sch

Title:

Size: A4

Date:

KiCad E.D.A. kicad 5.1.2-1.fc29

Rev:

Id: 2/3

