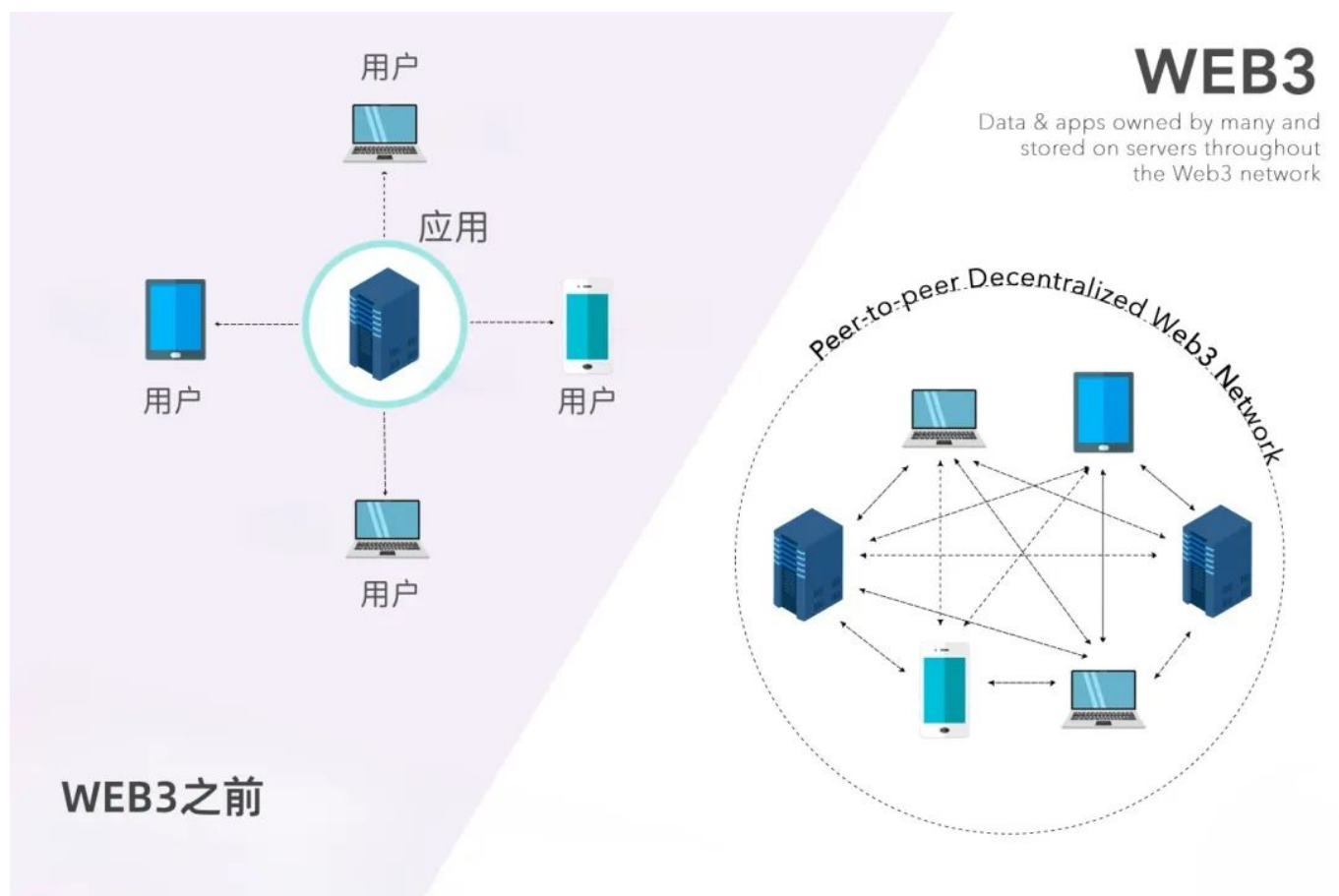


# D0 新手村第二期 - 先导课

## Web3是什么



[What is Web3 technology \(and why is it important\)? | McKinsey](#)

如土地，只是这里无限，不受限，且是在线的

---

## 行情 - 为什么要关注它

澳大利亚2023 GDP: [List of countries by GDP \(nominal\) - Wikipedia](#)

Web3 市场总值: [Cryptocurrency Prices, Charts And Market Capitalizations | CoinMarketCap](#)

再算一下增长率 (2.5% vs +70.7%)

钱去哪里了

[Cryptocurrency Prices, Charts, and Crypto Market Cap | CoinGecko](#)




















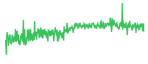




















---

本次学习聚集点

## Top Crypto Categories By Market Cap

View the largest cryptocurrency categories based on market capitalization. The top categories are FTX Holdings, Layer 1 (L1), and Smart Contract Platform. Compared to the previous day, the market cap of FTX Holdings has decreased by **-0.2%** while Layer 1 (L1) has decreased by **-0.2%**.

Click on a cryptocurrency category to view cryptocurrencies listed within the category and their price performance. Note: Some cryptocurrencies may overlap across multiple categories.

<div><div>Cryptocurrencies</div><div>Highlights</div><div>Chains</div><div>Categories</div><div>Camelot Launchpad</div><div>Gambling</div><div>Artificial Intelligence (AI)</div></div>									
#	Category	Top Gainers	1h	24h	7d	Market Capitalization	24h Volume	# of coins	Last 7 Days
1	FTX Holdings	  	-0.3%	-0.2%	2.6%	\$1,358,363,149,340	\$87,065,541,431	31	
2	Layer 1 (L1)	  	-0.5%	-0.2%	3.7%	\$1,306,815,971,180	\$52,934,656,550	88	
3	Smart Contract Platform	  	-0.5%	0.9%	9.3%	\$502,430,147,027	\$31,011,513,189	155	
4	Alleged SEC Securities	  	-0.8%	5.2%	29.8%	\$169,178,204,327	\$14,119,002,670	47	
5	Stablecoins	  	-0.1%	0.3%	0.7%	\$131,918,329,850	\$61,084,842,597	96	
6	Decentralized Finance (DeFi)	  	-0.6%	1.6%	7.8%	\$78,085,659,822	\$5,637,164,147	459	
7	Exchange-based Tokens	  	-0.5%	8.9%	17.8%	\$76,317,644,447	\$4,200,293,906	134	
8	Centralized Exchange (CEX)	  	-0.4%	9.6%	17.4%	\$61,875,013,556	\$2,104,771,646	45	
9	NFT	  	-0.4%	3.4%	13.8%	\$28,794,686,253	\$3,959,338,457	373	
10	Liquid Staking Tokens	  	-0.4%	-1.0%	3.3%	\$25,776,660,650	\$110,539,667	85	

# 本次学习不涉及点

## 交易 ❌🙅

## XFi (SocialFi, GameFi...) ❌🙅

## Mining ❌🙅

## 投研 ❌🙅

## 隐私&安全 ❌🙅

## Coding ❌🙅

# 你将获得

信息检索能力

运用技术能力

互助社区

---

## Web3 里有什么工作

[web3 jobs - Google 搜索](#)

[Notion – The all-in-one workspace for your notes, tasks, wikis, and databases.](#)

---

## 跟女性的关系

土地无限，但是人有限，规则有限

[How to Unravel the Lack of Gender Diversity in Web3 | BCG](#)

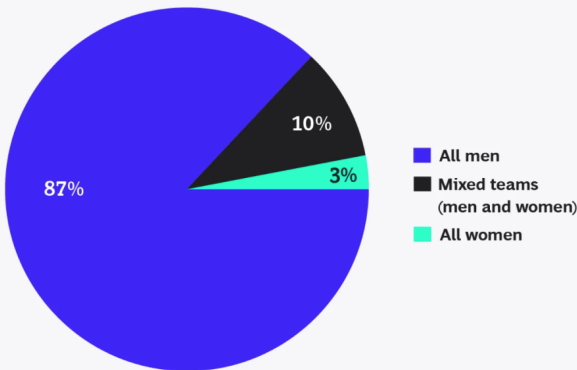
[From Glass Ceiling To Digital Frontier: Women In Web3 And AI Are Essential](#)

[This is why women are being shut out of Web3 - Maddyneess UK](#)

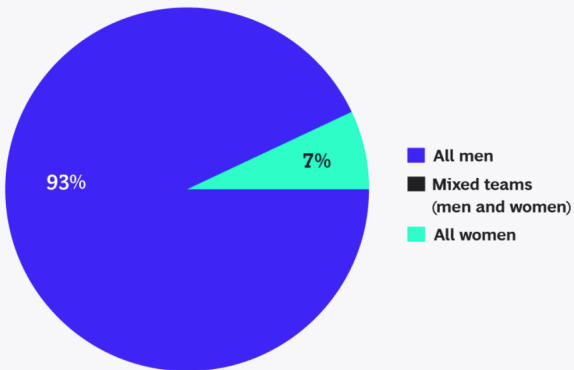
# The Future of Web3 Needs Women

FOUNDING TEAMS

Only 13% of Web3 founding teams include a woman, and only 7% of founders are women



Founding teams



Founders

Sources: Crunchbase (2022); BCG analysis.  
Note: Crunchbase examined startups worldwide. Founding teams (n = 2,388); founders (n = 5,170). Totals may not always sum to 100% due to rounding.

## Q&A