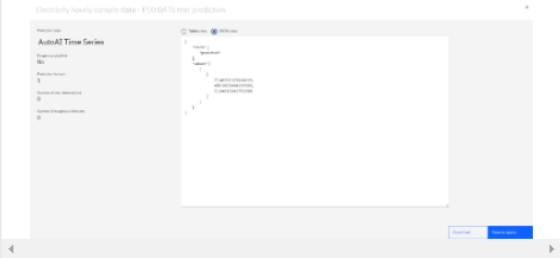


PROMPT

Please upload an image of your modified input result showing the results in the output pane after passing the provided input values in the input pane.

5. Result page



RUBRIC

The uploaded result values should match with the values in the below screenshot.



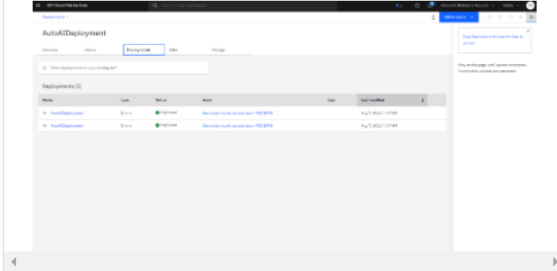
- ☐ 0 points  
No image uploaded or the image uploaded is the sample provided above.
- ☐ 1 point  
An image is uploaded but does not show the correct results in the output pane.
- ☒ 2 points  
The image shows the correct results in the output pane.



#### PROMPT

Please upload the image "**deployedmodel.jpg**" as instructed in Hands-on Assignment Part 2 Task 6 showing your deployed model.

#### 4. Deployed model



#### RUBRIC

The uploaded image shows the deployed model as illustrated in the image below.

Deployments (1)			
Name	Type	Status	Asset
AutoML Deployment	Online	Deployed	Electricity hourly sample data - PS Ensemble

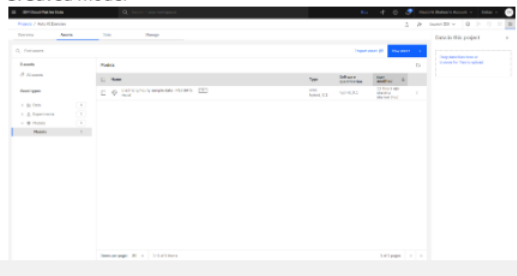
- ☐ 0 points  
No image uploaded or the image uploaded is the sample provided above.
- ☐ 1 point  
An image is uploaded but does not include the deployed model.
- ☒ 2 points  
The screenshot includes the deployed model.



#### PROMPT

Please upload the image "savedmodel.jpg" as instructed in Hands-on Assignment Part 2 Task 5 showing your saved model.

#### 3. Saved model



#### RUBRIC

The uploaded image shows the saved AI model as illustrated in the image below.



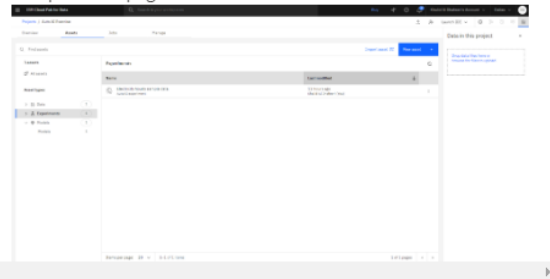
- ☐ 0 points  
No image uploaded or the image uploaded is the sample provided above.
- ☐ 1 point  
An image is uploaded but does not include his saved model.
- ☒ 2 points  
The screenshot includes the saved model.



### PROMPT

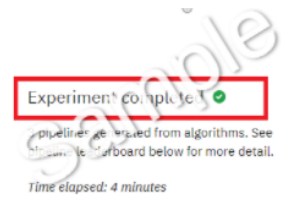
Please upload the image "**experimentcompleted.jpg**" as instructed in Hands-on Assignment Part 2 Task 3 showing that the experiment ran successfully.

### 2. Experiment page



### RUBRIC

The uploaded image shows the Auto AI experiment marked completed as illustrated in the image below.



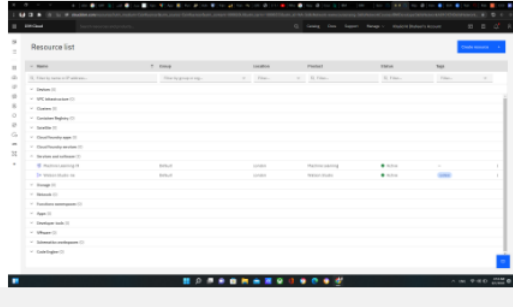
- ☐ 0 points  
No image uploaded or the image uploaded is the sample provided above.
- ☐ 1 point  
A screenshot is provided but it shows the experiment is not completed.
- ☒ 2 points  
AutoAI Experiment screenshot shows completed in the uploaded image.



### PROMPT

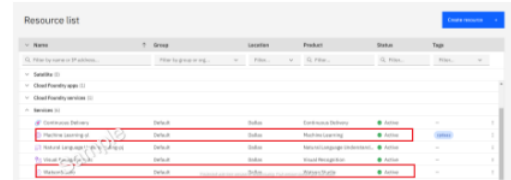
Please upload the image "resourcepage.jpg" as instructed in Hands-on Assignment Part 1 Task 4 showing that the Watson Studio & Machine Learning service is active under Services.

#### 1. Resource page



### RUBRIC

The uploaded image shows Watson Studio & Machine Learning service under services as illustrated in the image below.



**TIP:** If the screenshot appears small and is hard to read, try zooming in by pressing "Ctrl" and "+" keys together (Mac: "Command" and "+"), or Right-click on the image and "View Image" (Firefox) or "Open Image in new Tab" (Chrome).

- ☐ 0 points  
No image uploaded or the image uploaded is the sample provided above.
- ☐ 1 point  
An image is uploaded but does not include both the services.
- ☒ 2 points  
The screenshot includes both the services.

