

# Credit card Transaction Report

Week Start Date

All

Q4

Q3

Q2

Q1

Med

Low

High

Revenue

55M

Total Interest

8M

Amount

45M

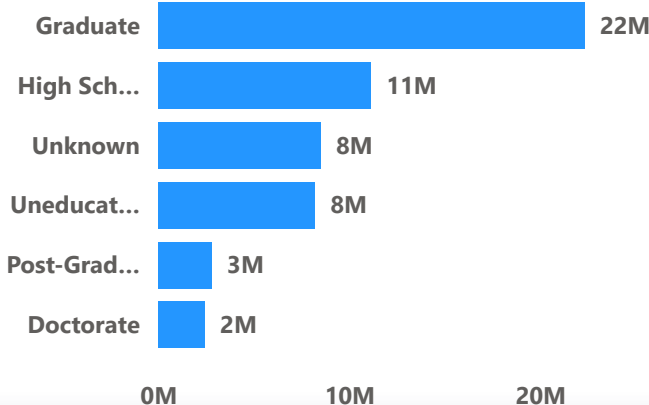
Count

656K

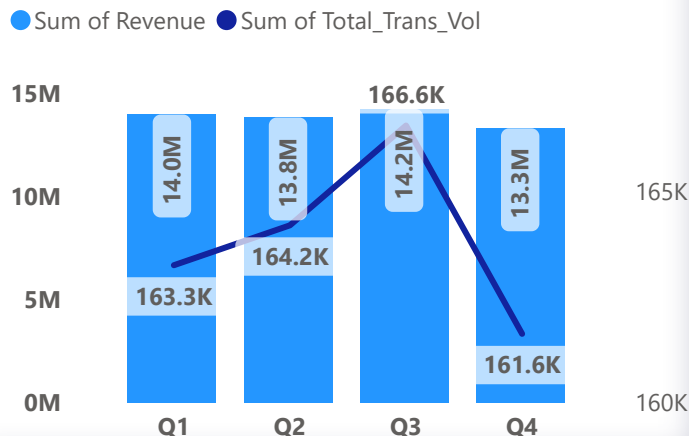
F

M

Revenue by Education\_Level

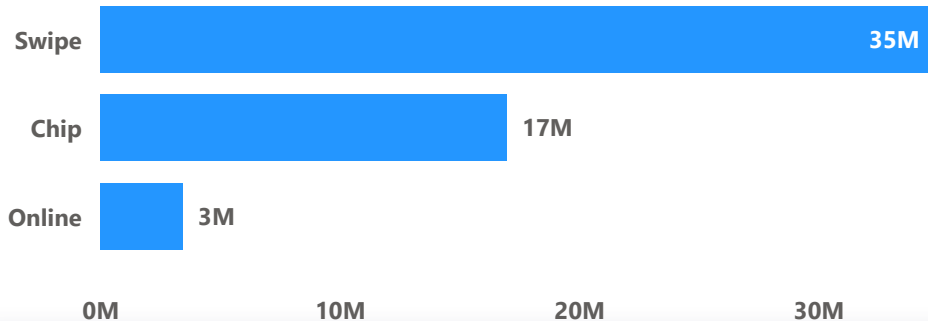


QTR Revenue and total trans count

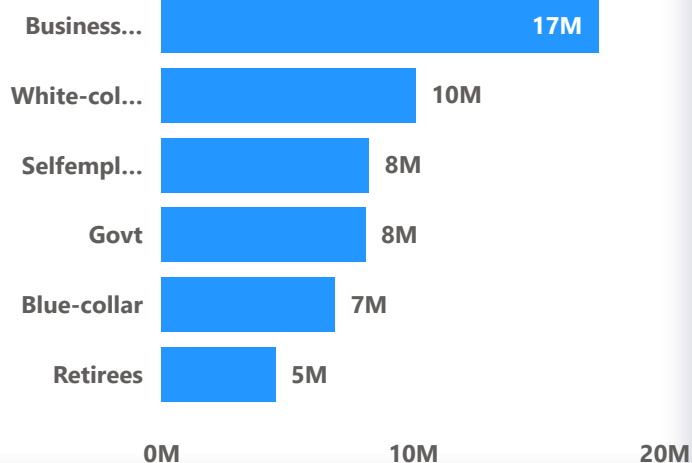


Card_Category	Sum of Revenue	Sum of Total_Trans_Amt	Sum of Interest_Earned
Blue	46139398	36957875	64,95,887.74
Gold	2454072	2024078	3,73,784.16
Platinum	1135608	953314	1,61,629.05
Silver	5586332	4586746	8,12,081.28
Total	55315410	44522013	78,43,382.23

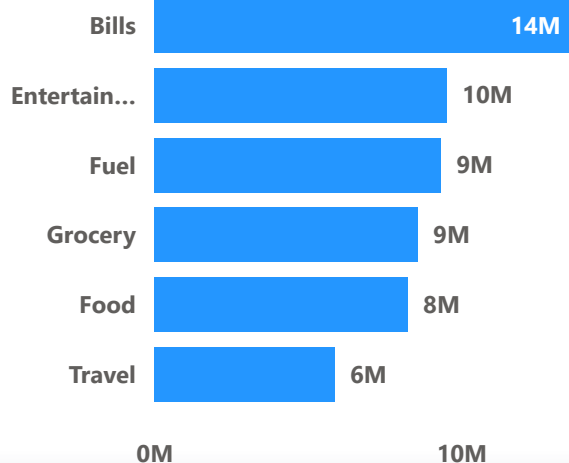
Revenue by Customer\_Job




Revenue by Customer\_Job



Revenue by Exp Type



Revenue by Customer\_Job



# Credit card Customer Report

Week Start Date

All

Q4

Q3

Q2

Q1

Swipe

Online

Chip

Revenue

55M

Total Interest

8M

Income

576M

CSS

3.19

F

M

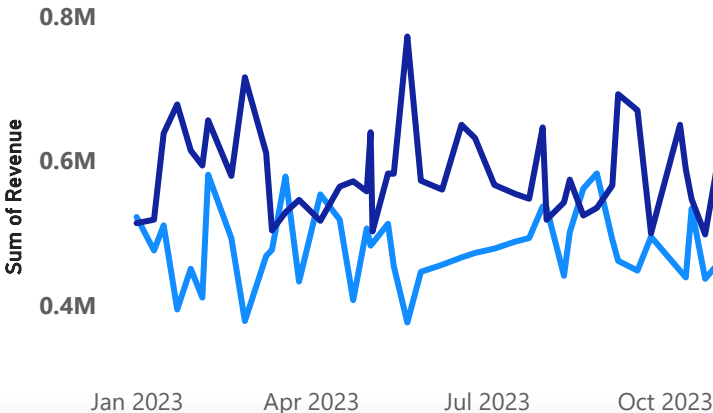
Silver

Blue

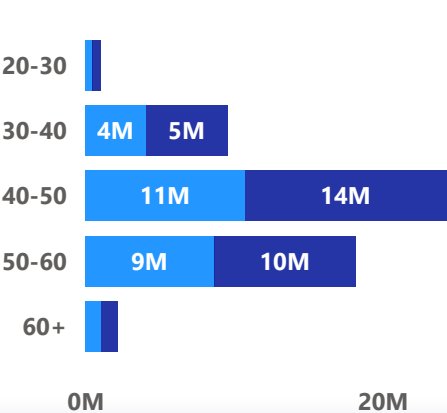
Gold

Platinum

Revenue by Week

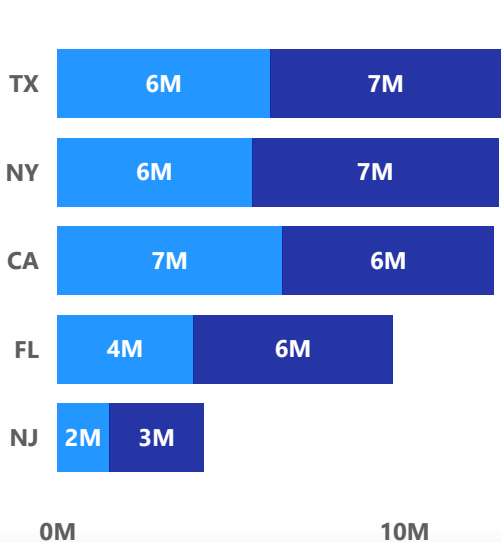


Revenue by Age Group

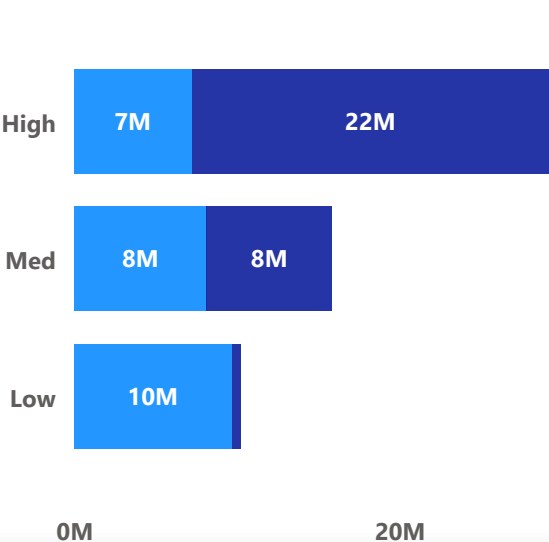


Customer_Job	Revenue	Total_Trans_Amt	Interest_Earned
Blue-collar	6904279	5488838	9,52,800.57
Businessman	17387832	14285412	25,39,390.31
Govt	8111701	6507875	11,60,016.37
Retirees	4535184	3623120	6,30,359.24
Selfemployeed	8261758	6395026	11,19,741.81
White-collar	10114656	8221742	14,41,073.93
Total	55315410	44522013	78,43,382.23

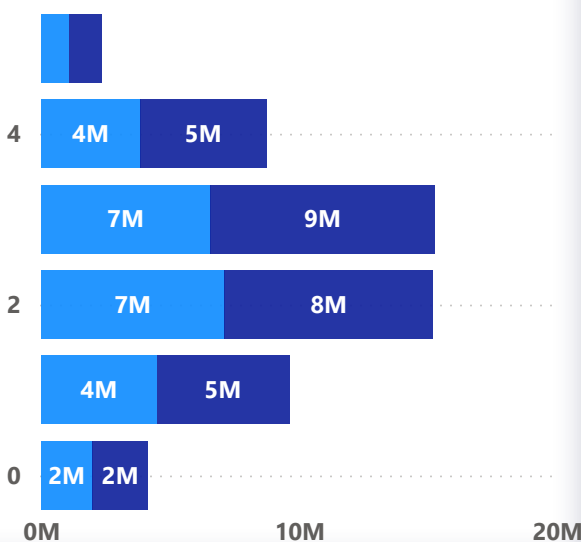
Top 5 States



Revenue by Income Group



Revenue by Dependent



Revenue by Education

