

# Employee Attrition Analysis

Attrition by gender

Gender

Female

Male

Gender

Female

Male

Employee Count

4,410

Attrition count

711

Attrition rate

16.12%

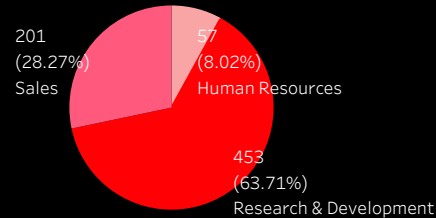
Active employees

3,699

Avg. Age

37

Department wise attrition



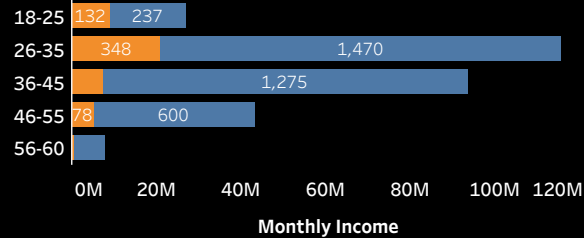
Income by age group

Age(group)

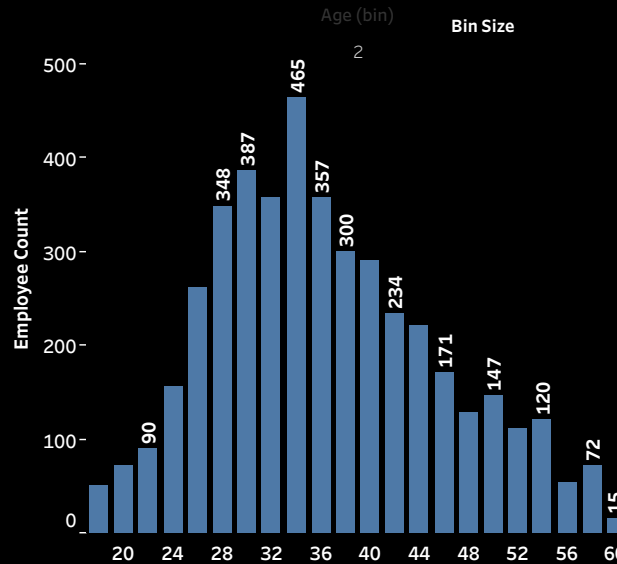
Attrition

No

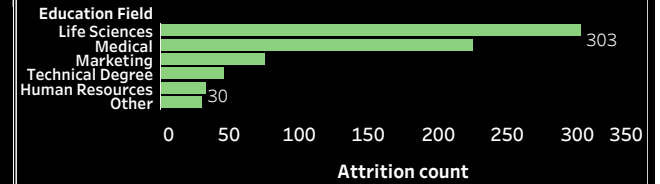
Yes



No of employee by age group



Education field wise attrition



Job Satisfaction Rating

Job Role	Null	Job Satisfaction				Grand T..
		1	2	3	4	
Healthcare ..	3	84	66	114	126	393
Human Res..	1	24	18	47	66	156
Laboratory ..	2	158	147	246	224	777
Manager	1	59	54	99	93	306
Manufactur..	4	72	87	133	139	435
Research Di..	1	32	51	75	81	240
Research Sc..	3	176	189	252	256	876
Sales Execu..	4	186	198	285	305	978
Sales Repre..	1	69	30	72	77	249
Grand Total	20	860	840	1,323	1,367	4,410