

# Backend Reindex



**Backend Reindex**

**Version : 1.0.0**

## 👉 Comaptibility:

- ❖ Magento version : 2.3x, 2.4.x
- ❖ Module version : 1.0.0
- ❖ Supported browser : Chrome, Microsoft edge, FireFox

Backend Reindex

## 👉 How To Install Backend Reindex ?

### Install using composer :

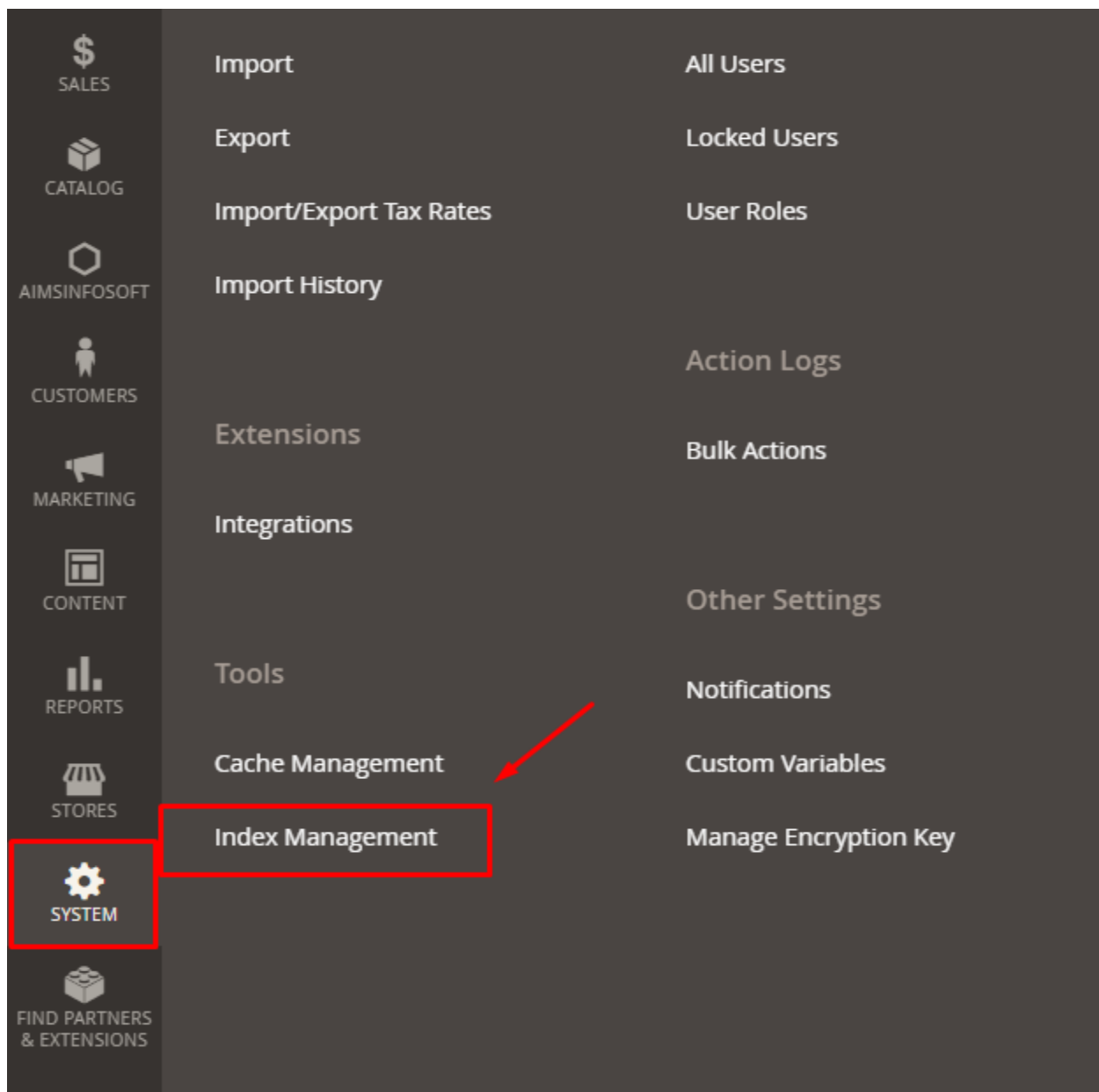
1. Composer require aimsinfosoft/backendreindex
2. Php bin/magento setup:upgrade
3. Php bin/magento setup:di:compile
4. Php bin/magento setup:static-content:deploy -f

### Install Manually :

1. Download Extension from the [Here](#)
2. Add zip file in app/code folder and extract it and run below commands
3. Php bin/magento setup:upgrade
4. Php bin/magento setup:di:compile
5. Php bin/magento setup:static-content:deploy -f

## 👉 How Backend Reindex works?

- 1) From the admin backend, go to System >> Index Management



## 2) Reindex one indexer:

- At the Action box, click on Reindex Data to reindex each indexer separately.

Index Management

Actions 11 records found

	Indexer	Description	Mode	Status	Schedule Status	Updated	Action
<input type="checkbox"/>	Design Config Grid	Rebuild design config grid index	UPDATE ON SAVE	READY		Jan 13, 2023, 3:07:29 PM	<a href="#">Reindex Data</a>
<input type="checkbox"/>	Customer Grid	Rebuild Customer grid index	UPDATE ON SAVE	READY		Jan 13, 2023, 3:07:29 PM	<a href="#">Reindex Data</a>
<input type="checkbox"/>	Category Products	Indexed category/products association	UPDATE ON SAVE	READY		Jan 13, 2023, 3:07:29 PM	<a href="#">Reindex Data</a>
<input type="checkbox"/>	Product Categories	Indexed product/categories association	UPDATE ON SAVE	READY		Jan 13, 2023, 3:07:29 PM	<a href="#">Reindex Data</a>
<input type="checkbox"/>	Catalog Rule Product	Indexed rule/product association	UPDATE ON SAVE	READY		Jan 13, 2023, 3:07:29 PM	<a href="#">Reindex Data</a>
<input type="checkbox"/>	Product EAV	Index product EAV	UPDATE ON SAVE	READY		Jan 13, 2023, 3:07:29 PM	<a href="#">Reindex Data</a>
<input type="checkbox"/>	Stock	Index stock	UPDATE ON SAVE	READY		Jan 13, 2023, 3:07:30 PM	<a href="#">Reindex Data</a>

## 3) Reindex some indexers :

- Click to select the indexers you need to reindex
- Select Reindex Data
- Click Submit

Index Management

Reindex Data Submit 11 records found (3 selected)

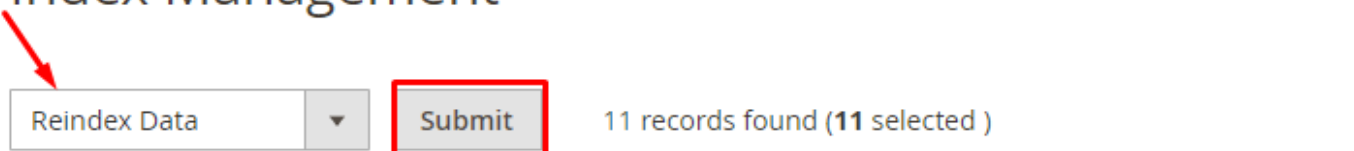
	Indexer	Description	Mode
<input checked="" type="checkbox"/>	Design Config Grid	Rebuild design config grid index	UPDATE ON SAVE
<input type="checkbox"/>	Customer Grid	Rebuild Customer grid index	UPDATE ON SAVE
<input checked="" type="checkbox"/>	Category Products	Indexed category/products association	UPDATE ON SAVE
<input checked="" type="checkbox"/>	Product Categories	Indexed product/categories association	UPDATE ON SAVE

#### 4) Reindex all the indexers :

- Click on Mass Actions box, choose Select All
- Select Reindex Data
- Click Submit

### Backend Reindex

#### Index Management

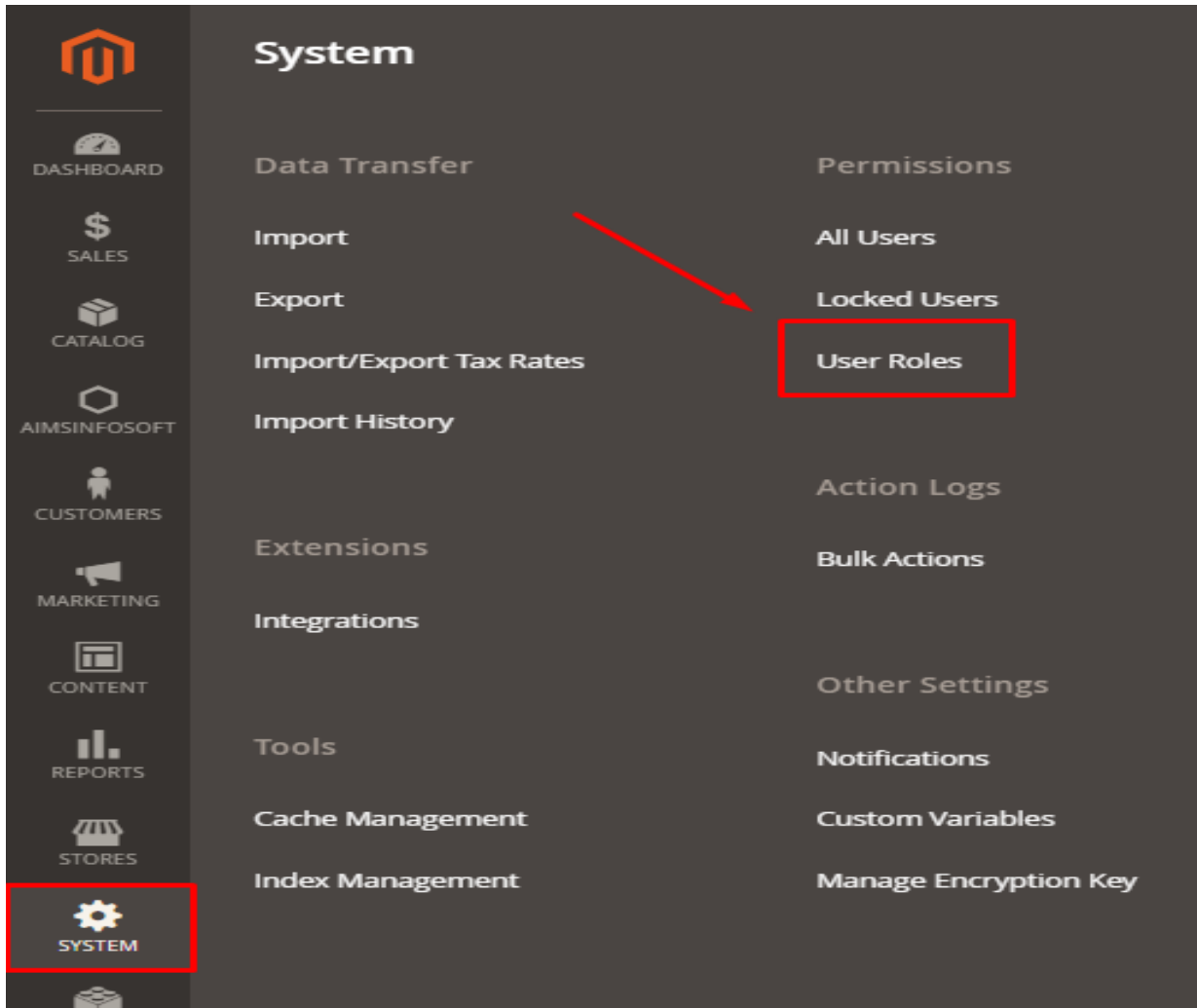


Reindex Data ▼ Submit 11 records found (11 selected )

✓ ▲	Indexer	Description	Mode
Mass Actions	Design Config Grid	Rebuild design config grid index	UPDATE ON SAVE
Select All	Customer Grid	Rebuild Customer grid index	UPDATE ON SAVE
Unselect All	Products	Indexed category/products association	UPDATE ON SAVE
Select Visible			
Unselect Visible			
✓	Product Categories	Indexed product/categories association	UPDATE ON SAVE

#### ❖ User roles with reindex

- Step 1 : Go to Admin > System > User Role



- Step 2 : Add a new role resource

→ Fill in role information at Role Information section



## New Role

🔍 🔔 👤 test ▾

← Back

Reset

Save Role

### ROLE INFORMATION

Role Info ✎

Role Resources

#### Role Information

Role Name \* admin

#### Current User Identity Verification

Your Password \* .....

→ Select index management role at Role Resources section, then click on Save Role

▶ ☐ Cache Management

▶ ☐ Backups

▶ ☒ Index Management

☒ Reindex Data

☐ Change indexer mode

☐ Invalidate index


▶ ☐ Permissions

- Step 3 : Set role users for admin accounts, then click on Save Role to finish.

**ROLE INFORMATION**

Role Info

Role Resources



**Role Users** 

### Role Users

Search

Reset Filter

5 records found

<input type="checkbox"/>	User ID 	User Name	First Name
Any 	<input type="text"/>	<input type="text"/>	<input type="text"/>
<input checked="" type="checkbox"/>	1	admin	admin
<input checked="" type="checkbox"/>	2	test	test

If you any query or question than please contact us [sales@aimsinfosoft.com](mailto:sales@aimsinfosoft.com) .