

LOK SABHA ANALYSIS 2019

Education: Null, 5th Pass, 8th Pass, Total Electors, Winner, Top e, Top n, Party: AAM, AAP, ABGP, <|>

Sheet 1

Sheet 2

Sheet 3

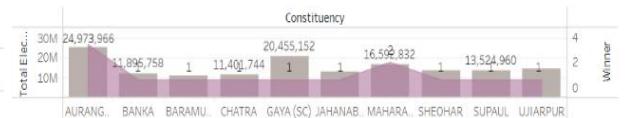
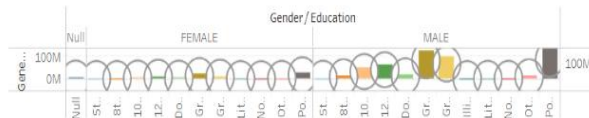
Total winners
539

Total Criminal Cases
2,018

Total Votes
594,240,703

Sheet 4

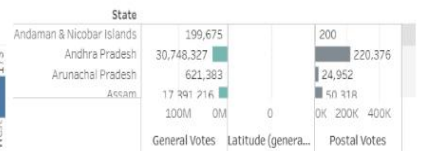
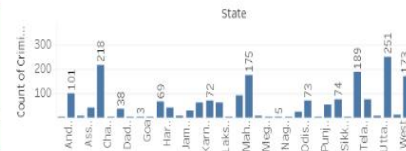
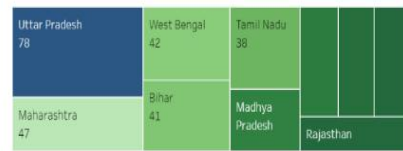
Sheet 8



Sheet 5

Sheet 7

Sheet 6



Sheet 9

Sheet 11

Sheet 10



Education							
Category	Graduat	e Profe..	Illiterate	Literate	Available	Not Others	Post Gra duate
Null							
GENERAL	7	103	73	1	1	0	14
SC	5	18	12	0	1	0	1
ST	3	11	14	0	0	0	2

Story 1

Total Winner	Total Criminal Cases	Total Votes	General Votes divided by the	Total Electors & Total	Total Political votes in each	Total

Total winners
539

Story 1

Total Winner	Total Criminal Cases	Total Votes	General Votes divided by the	Total Electors & Total	Total Political votes in each	Total

Total Criminal Cases
2,018

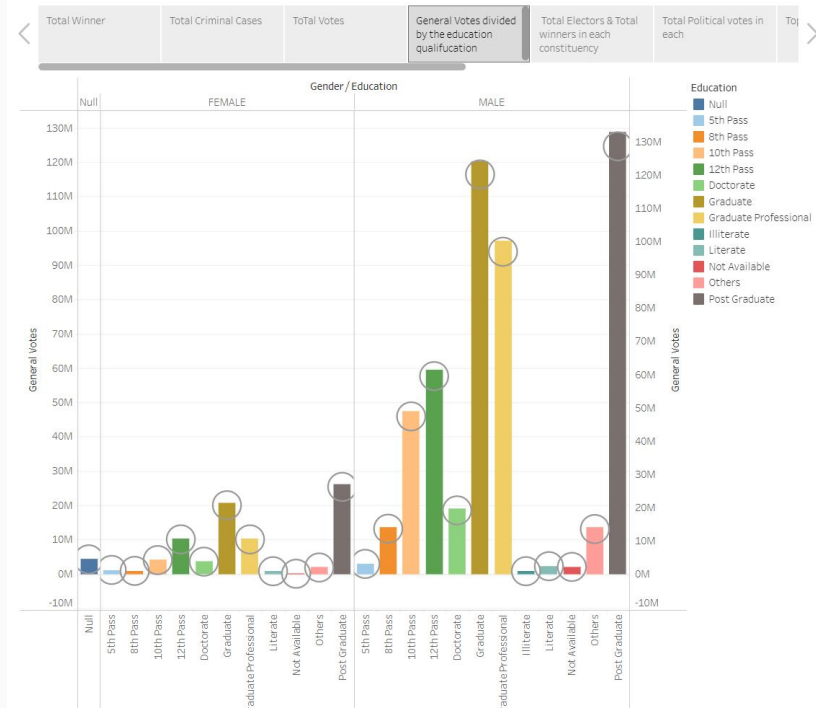
Story 1

Total Winner	Total Criminal Cases	Total Votes	General Votes divided by the	Total Electors & Total	Total Political votes in each	Total

Total Votes

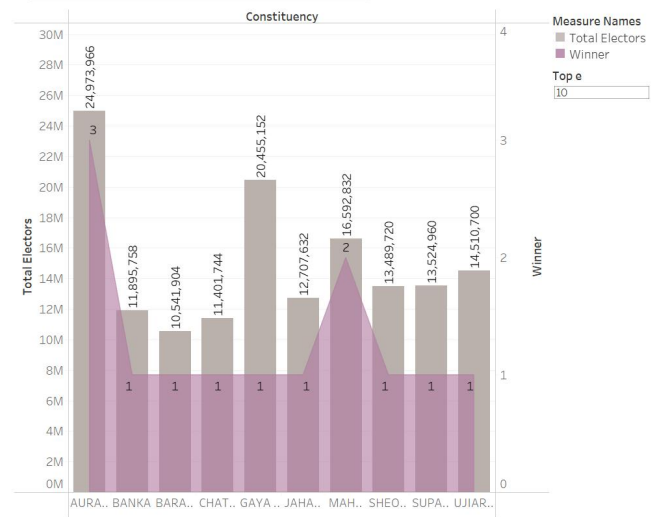
594,240,703

Story 1



Story 1

< Total Winner Total Criminal Cases ToTal Votes General Votes divided by the **Total Electors & Total** Total Political votes in each To st >

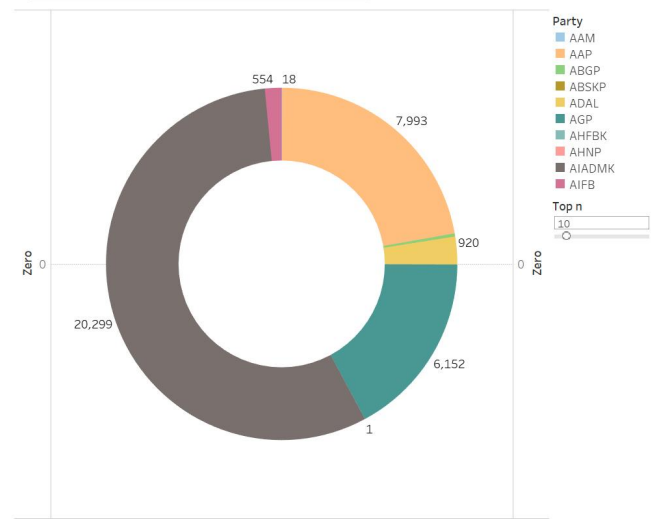


Sheet 1 Sheet 2 Sheet 3 Sheet 4 Sheet 5 Sheet 6 Sheet 7 Sheet 8 Sheet 9 Sheet 10 Sheet 11 Dashboard 1 **Story 1**



Story 1

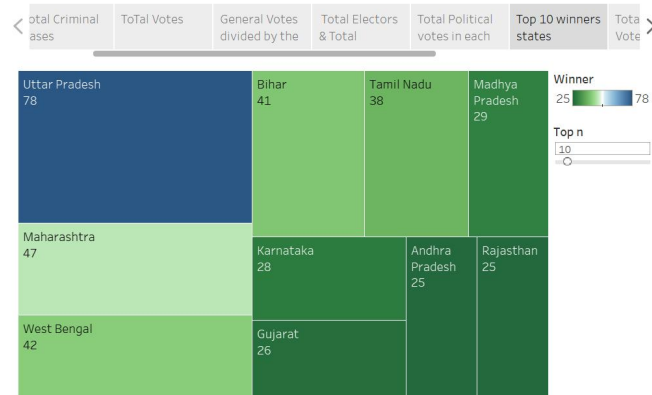
< Total Winner Total Criminal Cases ToTal Votes General Votes divided by the Total Electors & Total Total Political votes in each Tc st >



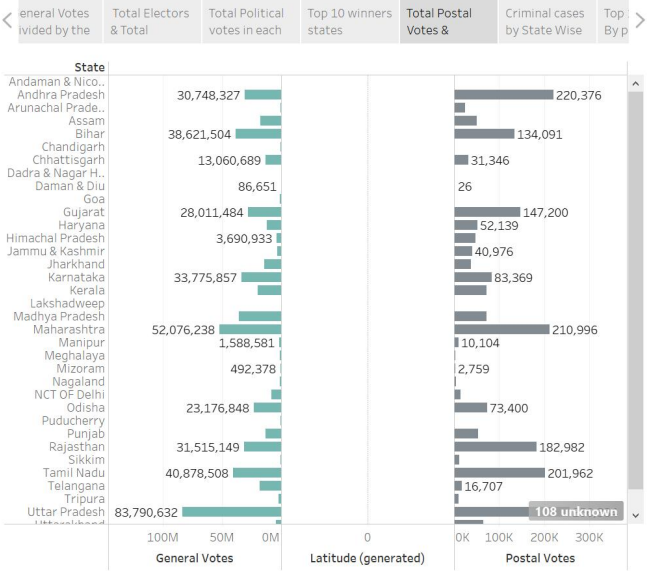
Sheet 1 Sheet 2 Sheet 3 Sheet 4 Sheet 5 Sheet 6 Sheet 7 Sheet 8 Sheet 9 Sheet 10 Sheet 11 Dashboard 1 Story 1



Story 1

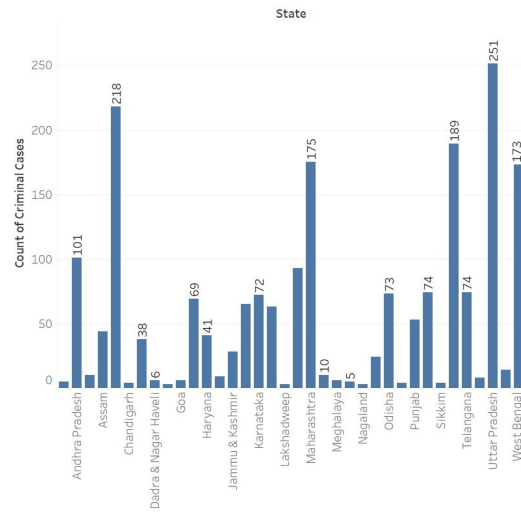


Story 1



Story 1

< General Votes
Divided by the
Total Electors
& Total
Total Political
votes in each
Top 10 winners
states
Total Postal
Votes &
Criminal cases
by State Wise
Top
By p >

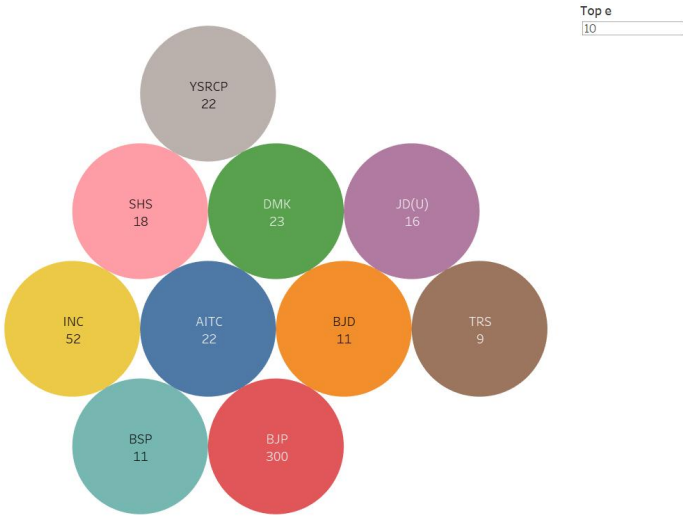


Sheet 1 Sheet 2 Sheet 3 Sheet 4 Sheet 5 Sheet 6 Sheet 7 Sheet 8 Sheet 9 Sheet 10 Sheet 11 Dashboard 1 Story 1



Story 1

<	Total Electors Total	Total Political votes in each	Top 10 winners states	Total Postal Votes &	Criminal cases by State Wise	Top 10 winners By party wise	Win Cate	>
---	-------------------------	----------------------------------	--------------------------	-------------------------	---------------------------------	---------------------------------	-------------	---



Story 1

< s Total Political Top 10 winners Total Postal Criminal cases Top 10 winners Winner By
votes in each states Votes & by State Wise By party wise Category &

		Education											
Category	Null	5th..	8th..	10th..	12th..	Doct..	Grad..	Grad..	Illite..	Liter..	Not..	Othe..	Post..
Null	0												
GENERAL		2	8	35	49	17	103	73	1	1	0	14	96
SC		1	3	8	10	6	18	12	0	1	0	1	25
ST		1	1	2	10	0	11	14	0	0		2	14