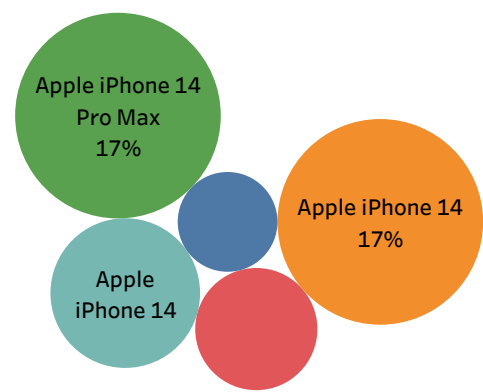
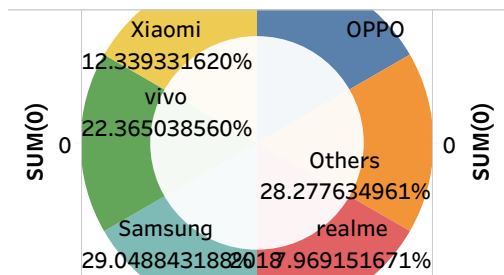


iphone sales generated \$205 billion revenue for Apple in 2022, more than Microsoft's total revenue. It sold 232 million iphone units that ye..

Model-Share



Quarterly-Share



SUM(0) and SUM(0). For pane SUM(0): Color shows details about Brand. The marks are labeled by Brand and % of Total Annual share. For pane SUM(0): The marks are labeled by Year. The data is filtered on Year, which keeps 2018.

Models

- Apple iPhone 13
- Apple iPhone 14
- Apple iPhone 14 Plus
- Apple iPhone 14 Pro
- Apple iPhone 14 Pro Max

Country

- China
- France
- Germany
- India
- Japan
- South Korea

Models

- Apple iPhone 13
- OnePlus Nord CE 2 Lite 5G
- Samsung Galaxy A03 Core
- Samsung Galaxy A14 5G
- vivo Y02

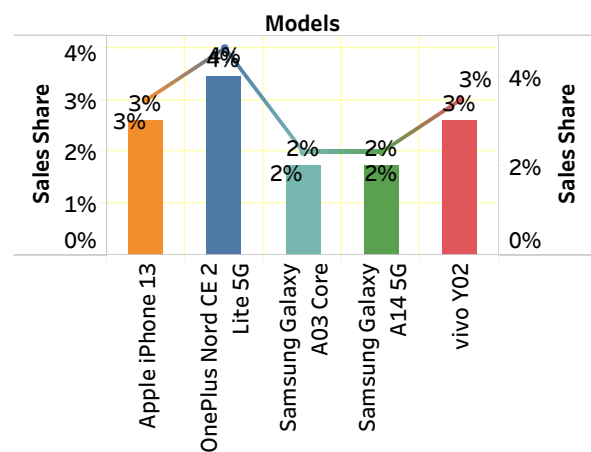
Year

- 2017
- 2018
- 2019
- 2020
- 2021
- 2022

Brand

- OPPO
- Others
- realme
- Samsung
- vivo
- Xiaomi

countrywise best selling price



brand price comparison

