

SALES DASHBOARD

At 30,440.76, Los Angeles had the highest Sum of Profit and was 993.68% higher than Louisville, which had the lowest Sum of Profit at

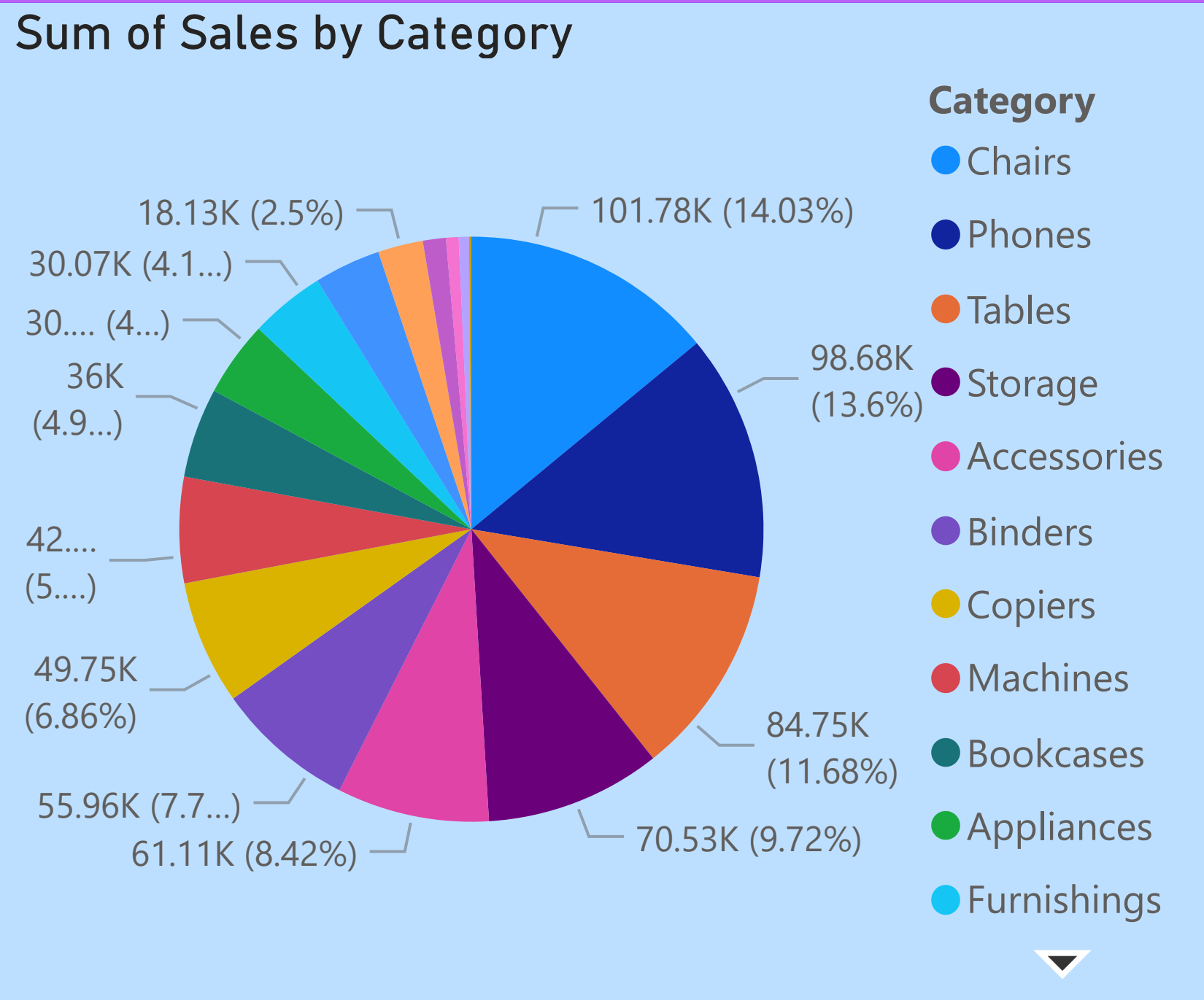
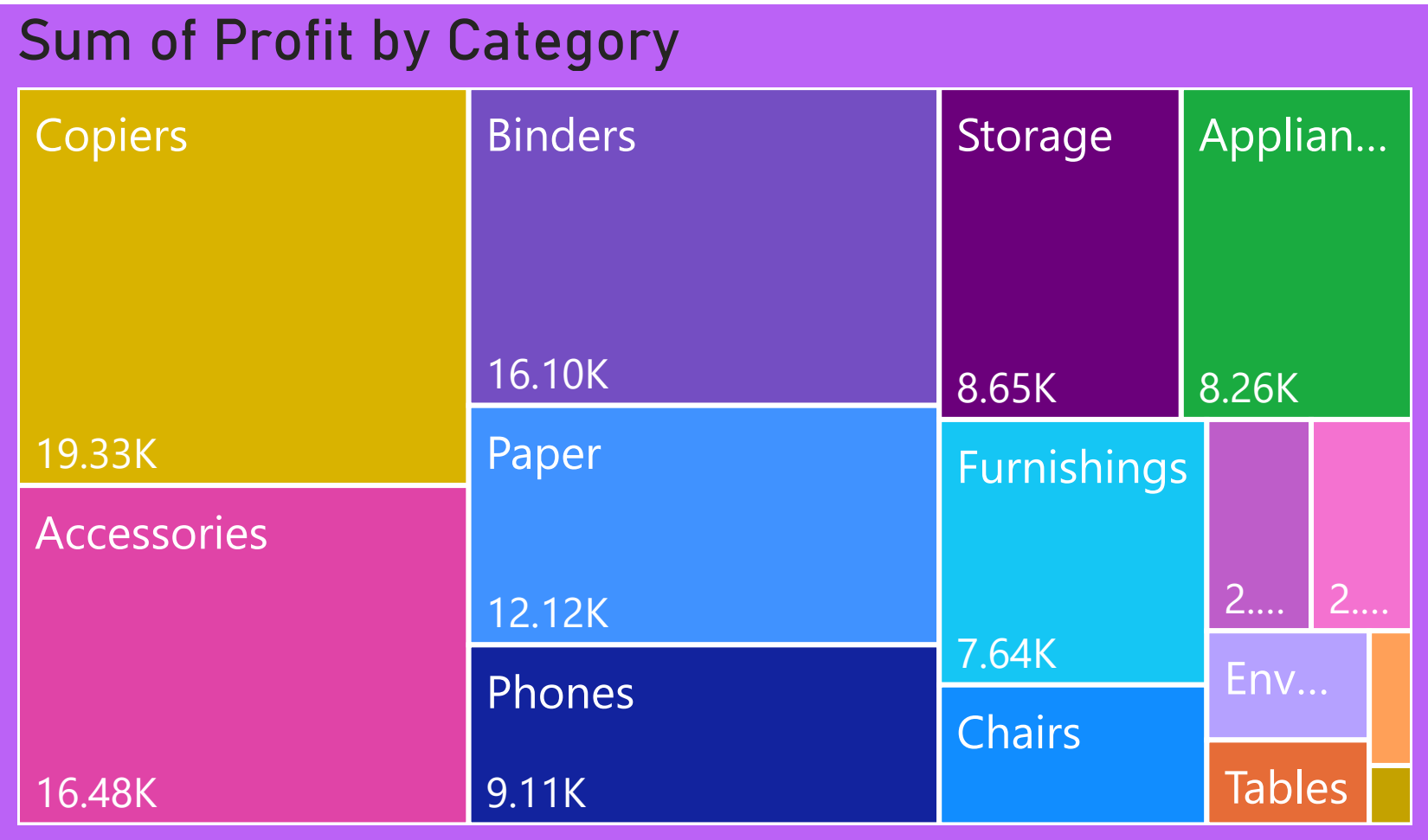
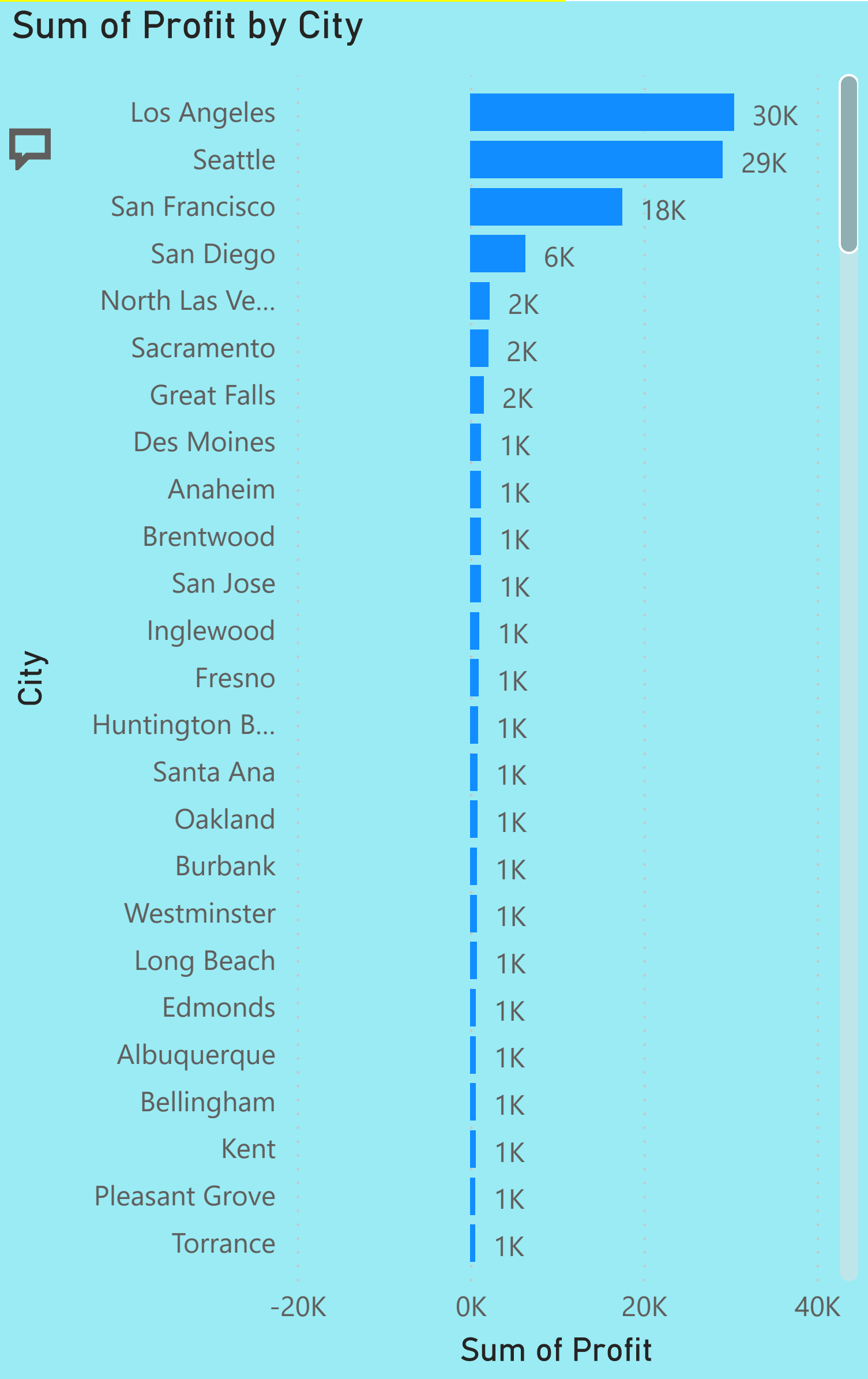
- Category
- Accessories
 - Appliances
 - Art

108.42K

Sum of Profit

725.46K

Sum of Sales



Product Name	Sum of Sales	Sum of Profit
Canon imageCLASS 2200 Advanced Copier	13,999.96	6,719.98
High Speed Automatic Electric Letter Opener	13,100.24	524.01
Global Troy Executive Leather Low-Back Tilter	10,019.60	626.23
Fellowes PB500 Electric Punch Plastic Comb Binding Machine with Manual Bind	8,134.34	3,050.38
GuestStacker Chair with Chrome Finish Legs	8,030.02	803.00
Okidata MB760 Printer	7,834.40	881.37
Bretford Rectangular Conference Table Tops	7,710.67	180.54
LogitechÂ P710e Mobile Speakerphone	7,467.21	1,418.77
Canon PC1060 Personal Laser Copier	6,719.90	2,267.97
Hewlett Packard LaserJet 3310 Copier	6,239.90	2,183.96
SAFCO Arco Folding Chair	5,744.96	646.31
Zebra GX420t Direct Thermal/Thermal Transfer Printer	5,521.88	621.21
Samsung Galaxy Mega 6.3	5,375.87	403.19
Apple iPhone 5	5,198.64	454.88
Tennsco 6- and 18-Compartment Lockers	5,144.30	795.51
Bretford Â"Just In TimeÂ" Height-	5,008.80	-425.75
Total	725,457.82	108,418.45