

# Pizza Sale Analysis

\$818K

Sum of sales

49.6K

Sum of quantity

21K

Number of Orders

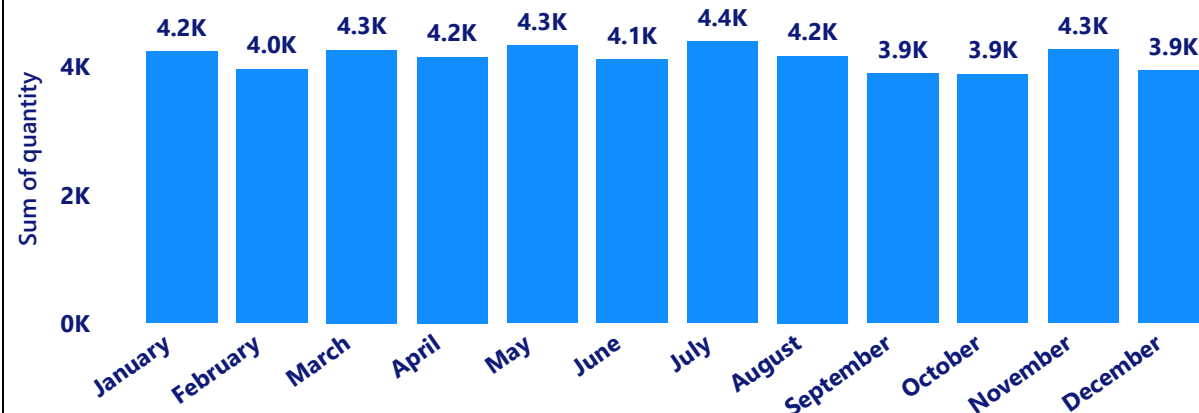
\$38

Avg order value

Week days

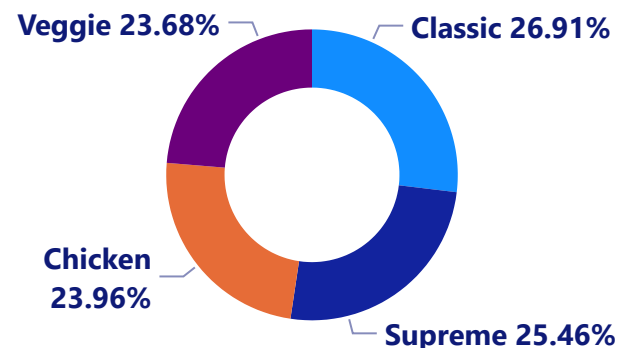
All

## Sum of quantity by Month

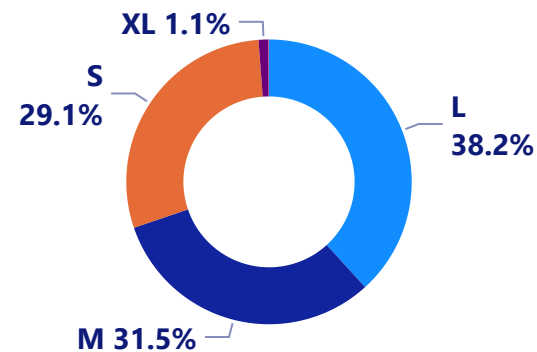


Week days	9	10	11	12	13	14	15	16	17	18	19	20	21	22	23
Friday			192	415	413	221	190	258	344	387	340	319	268	180	11
Monday	1	226	398	331	182	192	247	317	303	235	174	134	53	1	
Saturday	1	85	222	260	225	235	294	325	388	371	328	265	147	12	
Sunday	1	95	210	261	214	222	278	322	324	281	197	147	70	2	
Thursday	3	214	434	438	233	228	289	376	361	270	217	114	60	2	
Tuesday	1	188	421	371	196	191	295	309	301	274	214	131	81		
Wednesday	2	231	420	381	201	210	259	343	335	238	193	139	72		

## Sum of sales by category



## Sum of quantity by size



## Count of order\_id by Week days

