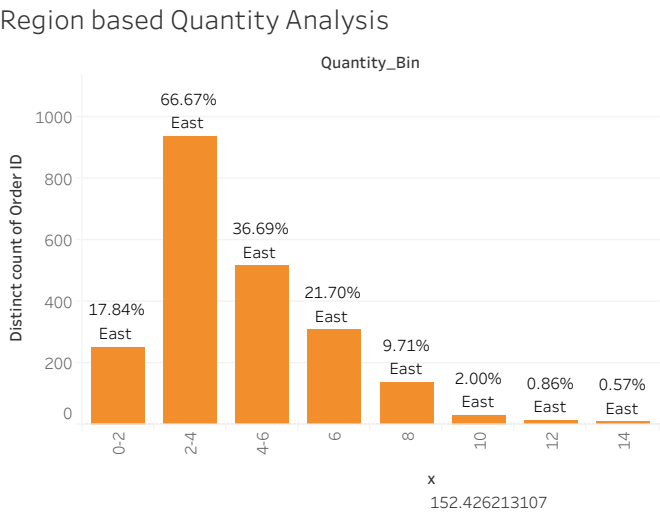
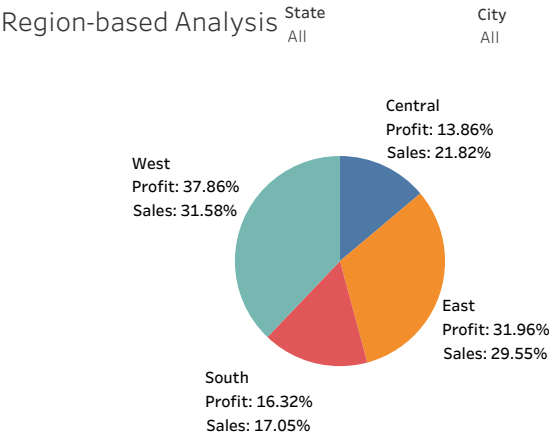
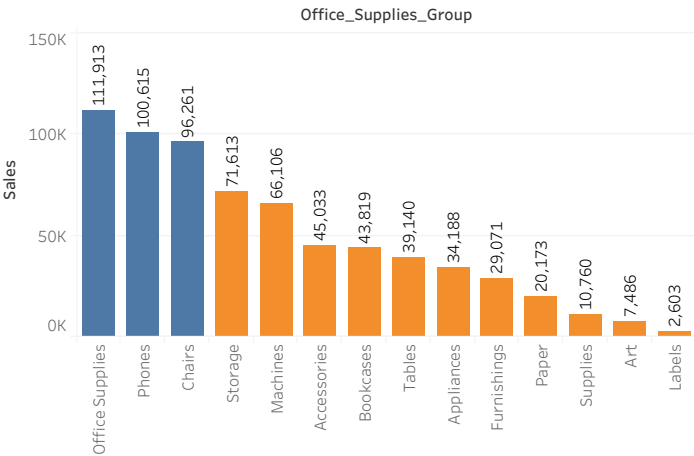


Regional Analy..



Top 3 Sub-categories by Revenue



High Revenue and Low Profit

Customer ID	Sales	Profit
AA-10315	29.5	13.2826
BM-11140	611.028	90.6378
CP-12340	4,164.988	-812.8664
CS-12505	5,016.549	-6,892.3748
GT-14635	1,183.792	-283.3195
JA-15970	4,842.745	-1,007.7976
KL-16555	537.616	-26.3282
LB-16795	1,465.068	380.3695
NF-18385	4,863.55	-2,057.333
PF-19120	7,678.228	543.2819
RB-19795	3,655.112	-562.065
SB-20290	1,368.121	-1,478.5563
SC-20770	3,015.661	-839.2616
SM-20320	837.444	-230.1632