

Clipboard

Cut

Copy

Format painter

Get data

Excel workbook

OneLake data hub

SQL Server Data

Enter data

Dataverse

Recent sources

Transform data

Refresh data

Queries

New visual

Text box

More visuals

Insert

New visual calculation

New measure

Quick measure

Calculations

Sensitivity

Sensitivity

Publish

Share

Copilot

Copilot

Supermarket sales

Electronic accessories

51,750.03
Sum of Sales

Fashion accessories

51,719.90
Sum of Sales

Food and beverages

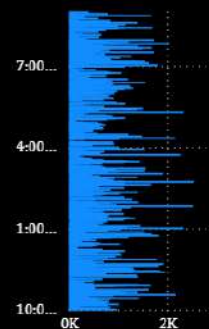
53,471.28
Sum of Sales

Health and beauty

Total by Year, Quarter, Month and Day



Total by Time



322.97K

sum_tot

15.38K

sum_gross

-3.78E-11

Profit_margin

-1.16E-10

Gross_Profit

6.97


avg_rating

307.59K

Sales_total

Unit price and Tax 5% by Product

Sum of Unit price Sum of Tax 5%




Sales

10.17 993.00



Quantity and Tax 5% by Product



Visualizations

Build visual

Filters

Values

Add data fields here

Drill through

Cross-report

Keep all filters

Add drill-through fields here

Data

Page 1

Page 2

+

