

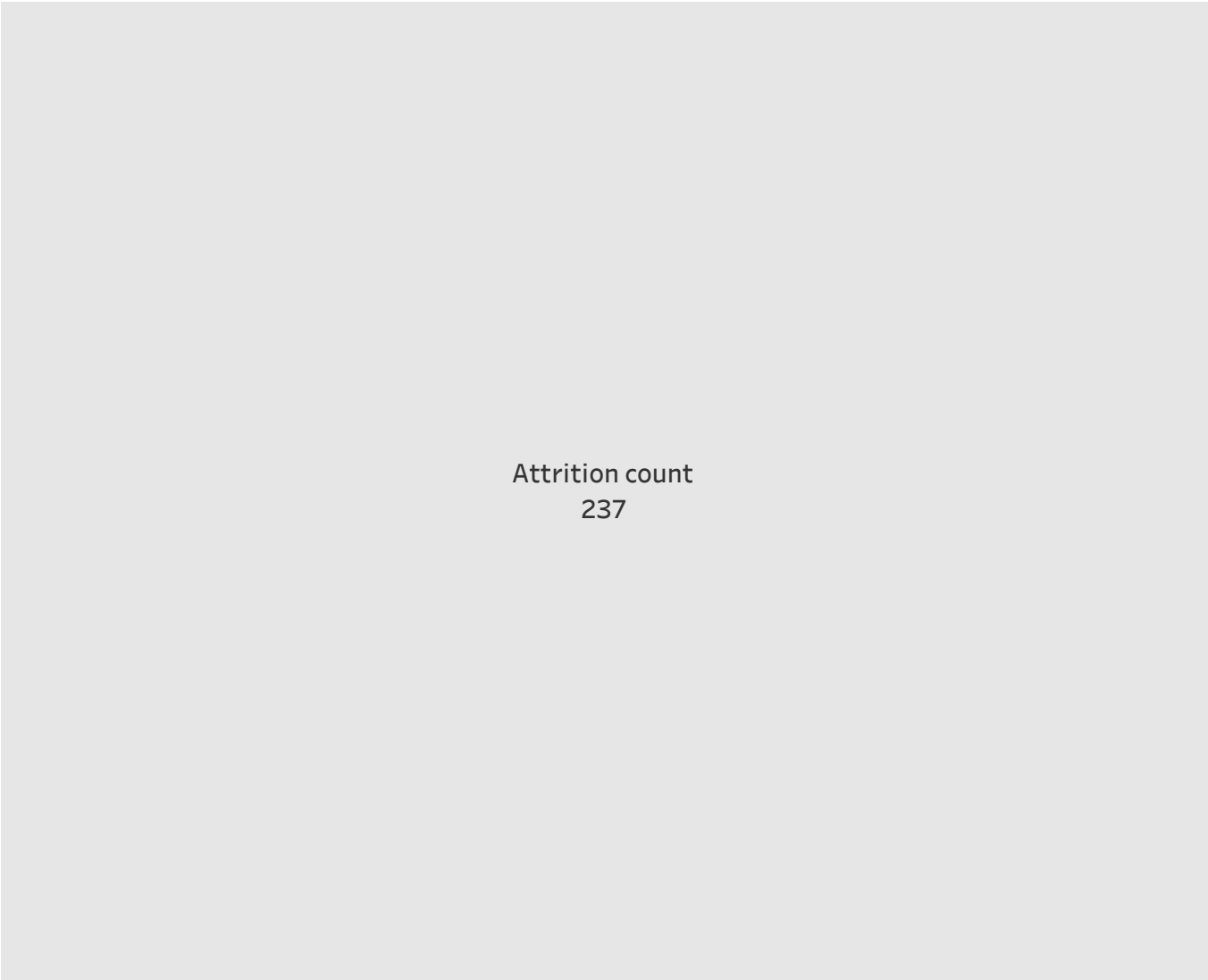
Story 1

| | | | | | | |
|----------------|-----------------|----------------|------------------|-------------|---------------------|------------------------------|
| EMPLOYEE COUNT | ATTRITION COUNT | ATTRITION RATE | ACTIVE EMPLOYEES | AVERAGE AGE | ATTRITION BY GENDER | NO. OF EMPLOYEES BY AGE GR.. |
|----------------|-----------------|----------------|------------------|-------------|---------------------|------------------------------|



Story 1

| | | | | | | |
|----------------|-----------------|----------------|------------------|-------------|---------------------|------------------------------|
| EMPLOYEE COUNT | ATTRITION COUNT | ATTRITION RATE | ACTIVE EMPLOYEES | AVERAGE AGE | ATTRITION BY GENDER | NO. OF EMPLOYEES BY AGE GR.. |
|----------------|-----------------|----------------|------------------|-------------|---------------------|------------------------------|



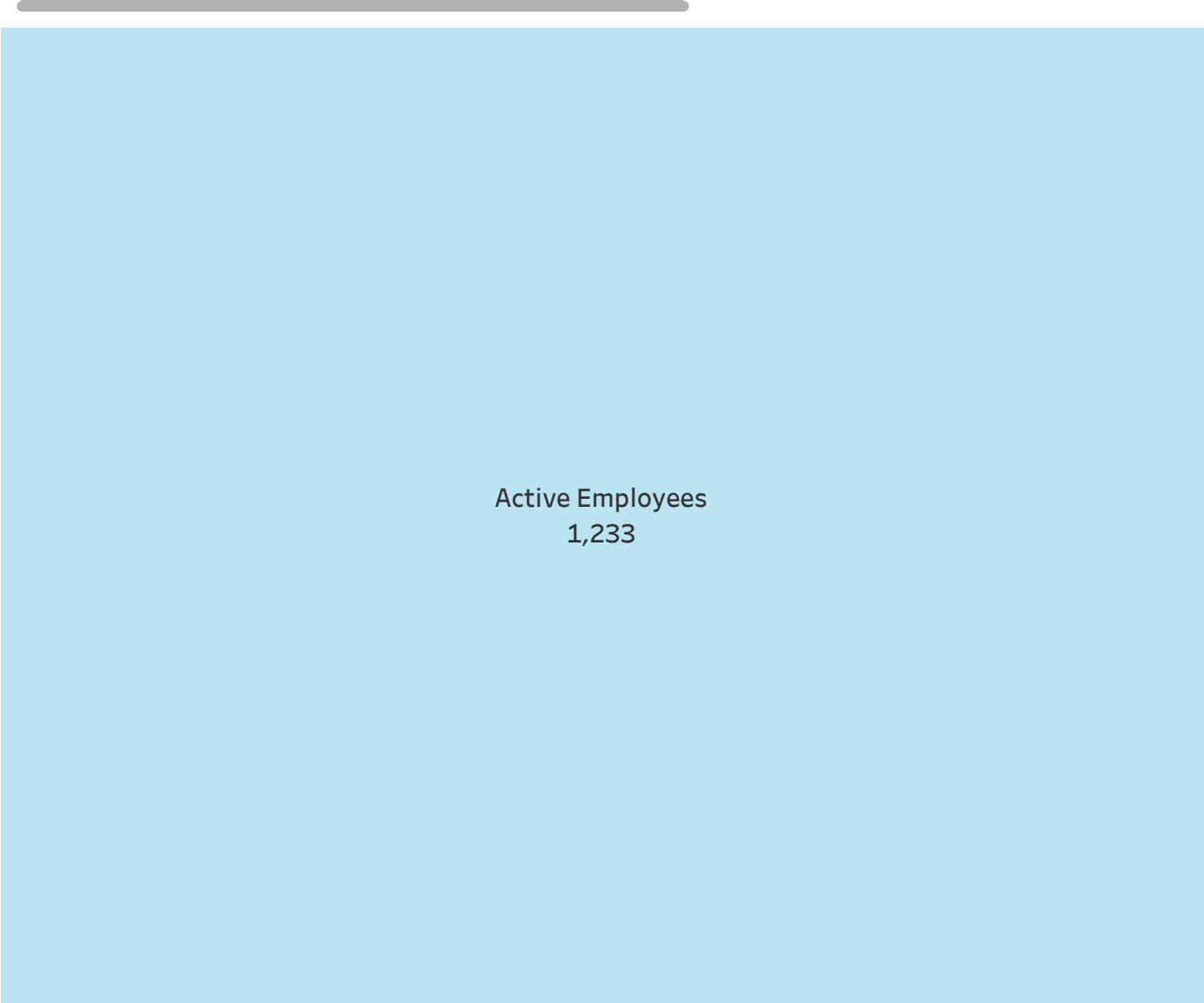
Story 1

| | | | | | | |
|----------------|-----------------|----------------|------------------|-------------|---------------------|------------------------------|
| EMPLOYEE COUNT | ATTRITION COUNT | ATTRITION RATE | ACTIVE EMPLOYEES | AVERAGE AGE | ATTRITION BY GENDER | NO. OF EMPLOYEES BY AGE GR.. |
|----------------|-----------------|----------------|------------------|-------------|---------------------|------------------------------|



Story 1

| | | | | | | |
|-------------------|-----------------|----------------|------------------|-------------|------------------------|----------------------------------|
| EMPLOYEE COUNT | ATTRITION COUNT | ATTRITION RATE | ACTIVE EMPLOYEES | AVERAGE AGE | ATTRITION BY GENDER | NO. OF EMPLOYEES BY AGE GROUP |
|-------------------|-----------------|----------------|------------------|-------------|------------------------|----------------------------------|



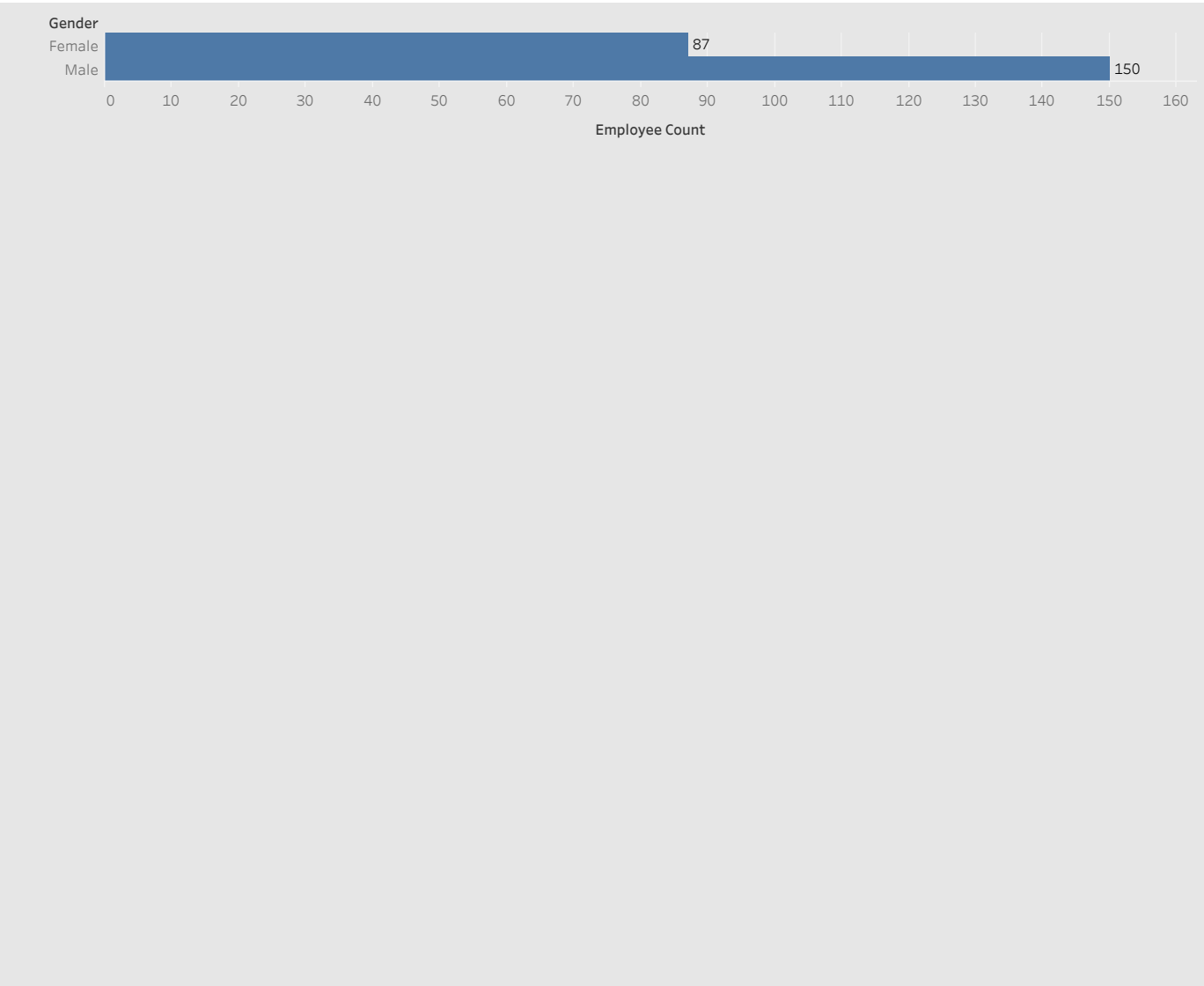
Story 1

| | | | | | | |
|--------------------|----------------|------------------|-------------|------------------------|----------------------------------|------------------------------|
| ATTRITION COUNT | ATTRITION RATE | ACTIVE EMPLOYEES | AVERAGE AGE | ATTRITION BY GENDER | NO. OF EMPLOYEES BY AGE GROUP | DEPARTMENT WISE ATTRITION |
|--------------------|----------------|------------------|-------------|------------------------|----------------------------------|------------------------------|



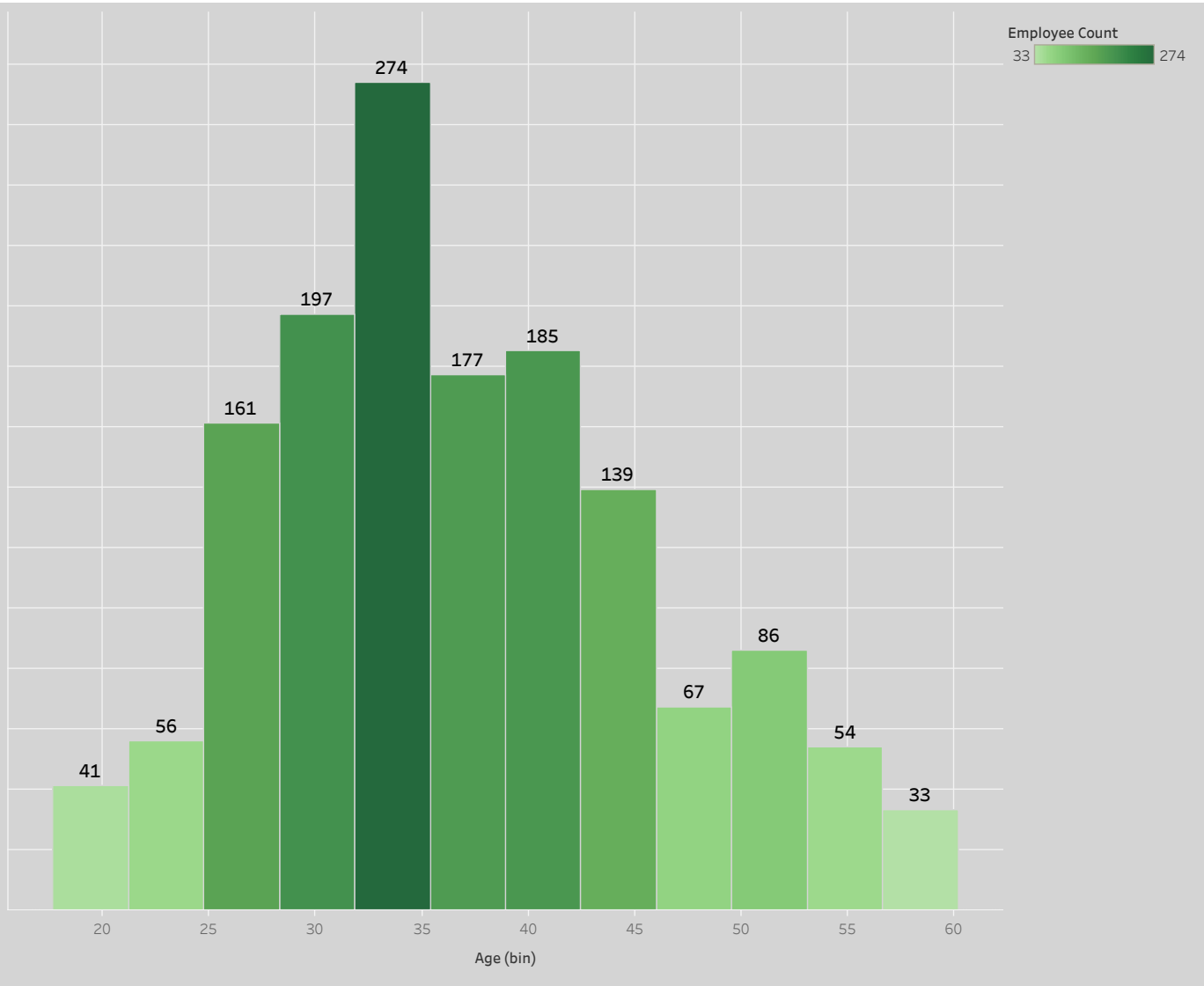
Story 1

| | | | | | | |
|----------------|------------------|-------------|---------------------|-------------------------------|---------------------------|--------------------------------|
| ATTRITION RATE | ACTIVE EMPLOYEES | AVERAGE AGE | ATTRITION BY GENDER | NO. OF EMPLOYEES BY AGE GROUP | DEPARTMENT WISE ATTRITION | EDUCATION FIELD WISE ATTRITION |
|----------------|------------------|-------------|---------------------|-------------------------------|---------------------------|--------------------------------|



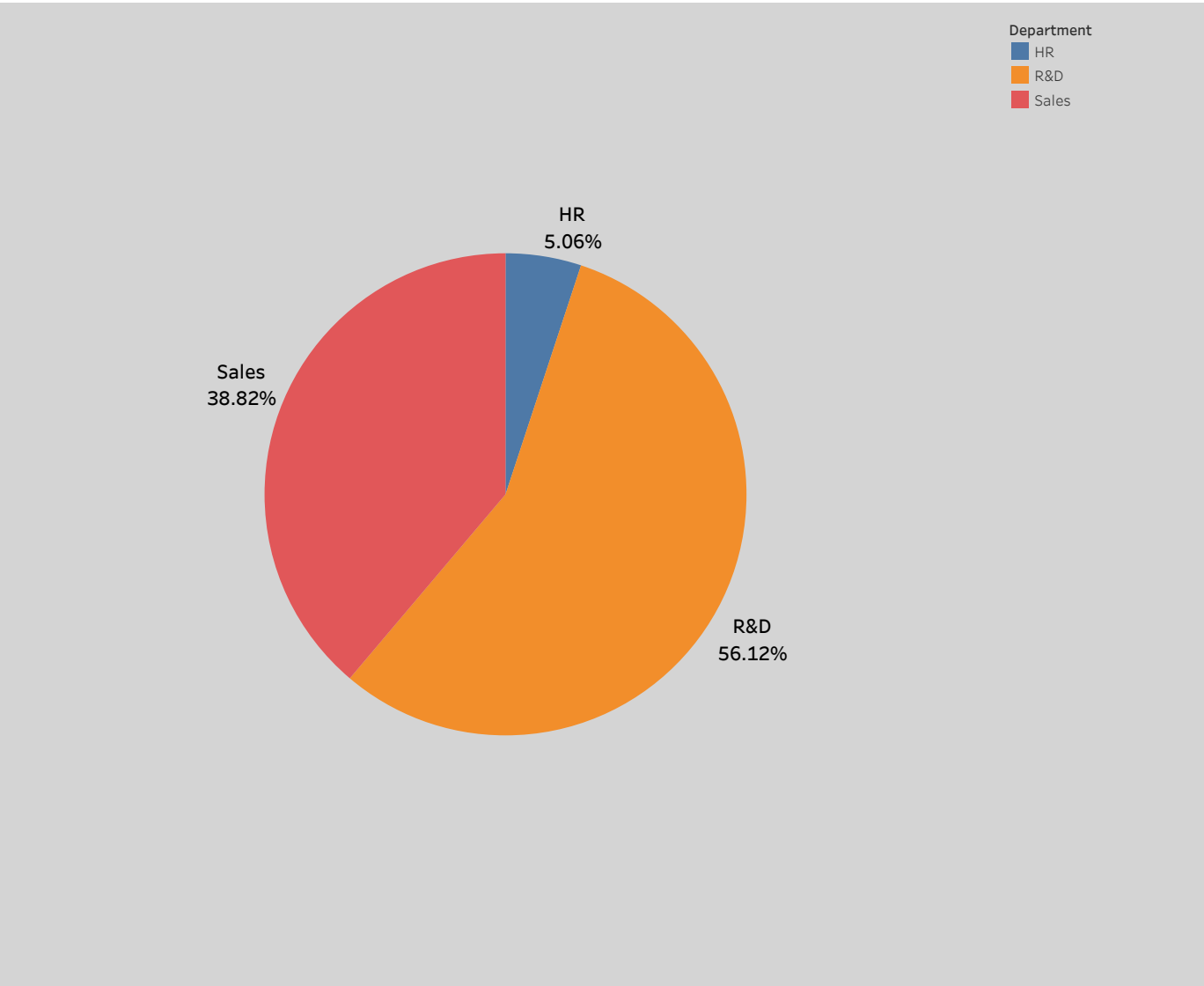
Story 1

| | | | | | | |
|---------------------|-------------|------------------------|----------------------------------|------------------------------|-----------------------------------|---------------------------|
| ACTIVE EMPLOYEES | AVERAGE AGE | ATTRITION BY GENDER | NO. OF EMPLOYEES BY AGE GROUP | DEPARTMENT WISE ATTRITION | EDUCATION FIELD WISE ATTRITION | JOB SATISFACION RATING |
|---------------------|-------------|------------------------|----------------------------------|------------------------------|-----------------------------------|---------------------------|



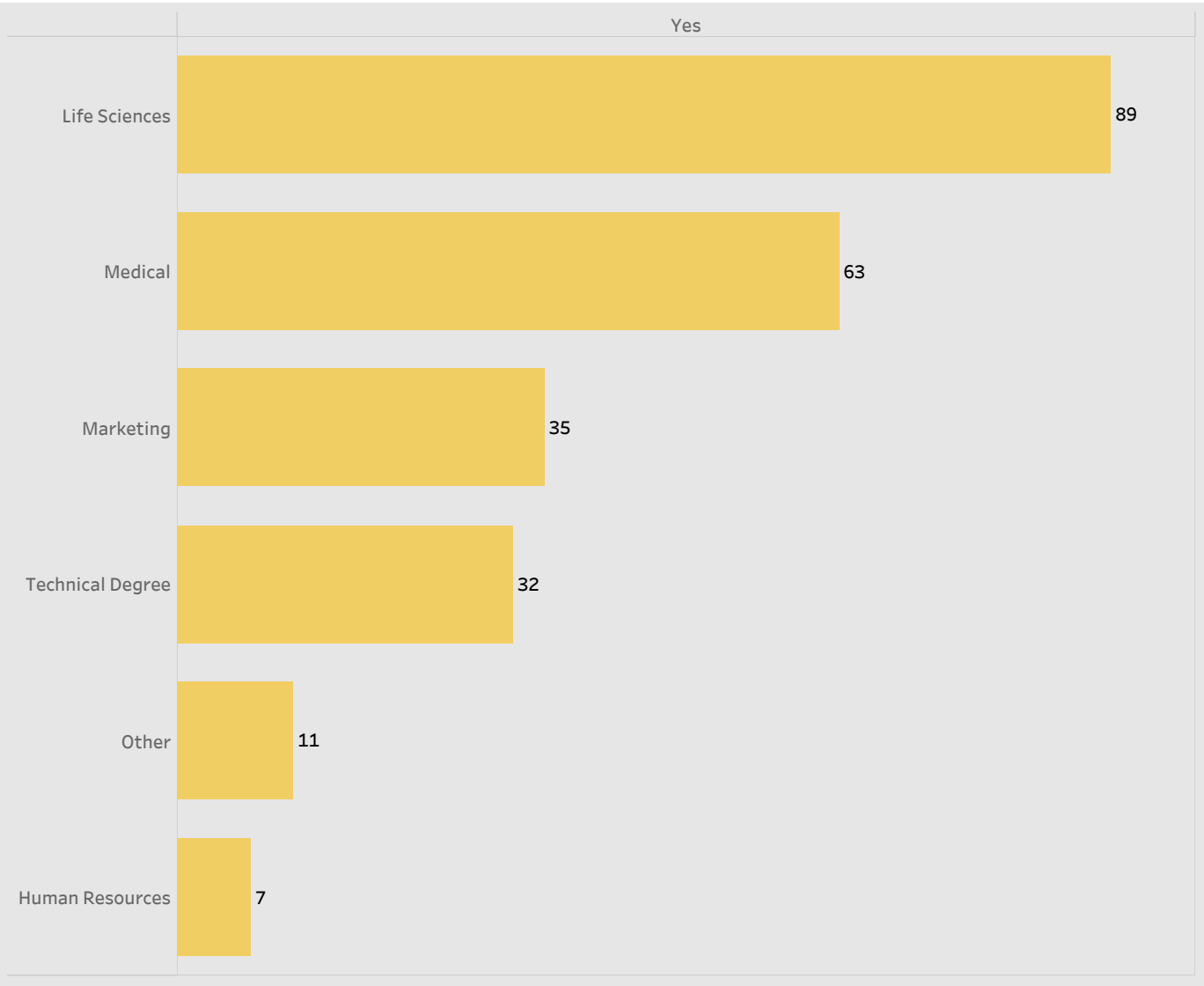
Story 1

| | | | | | | |
|-------------|---------------------|-------------------------------|---------------------------|--------------------------------|------------------------|---|
| AVERAGE AGE | ATTRITION BY GENDER | NO. OF EMPLOYEES BY AGE GROUP | DEPARTMENT WISE ATTRITION | EDUCATION FIELD WISE ATTRITION | JOB SATISFACION RATING | ATTRITION RATE BE GENDER FOR DIFFERENT AGE GR.. |
|-------------|---------------------|-------------------------------|---------------------------|--------------------------------|------------------------|---|



Story 1

| | | | | | | |
|---------------------|-------------------------------|---------------------------|--------------------------------|------------------------|--|---|
| ATTRITION BY GENDER | NO. OF EMPLOYEES BY AGE GROUP | DEPARTMENT WISE ATTRITION | EDUCATION FIELD WISE ATTRITION | JOB SATISFACION RATING | ATTRITION RATE BE GENDER FOR DIFFERENT AGE GRO.. | HR will not be replaced by data analytics, but HR w.. |
|---------------------|-------------------------------|---------------------------|--------------------------------|------------------------|--|---|



Story 1

| | | | | | | |
|---------------------|-------------------------------|---------------------------|--------------------------------|------------------------|--|---|
| ATTRITION BY GENDER | NO. OF EMPLOYEES BY AGE GROUP | DEPARTMENT WISE ATTRITION | EDUCATION FIELD WISE ATTRITION | JOB SATISFACION RATING | ATTRITION RATE BE GENDER FOR DIFFERENT AGE GRO.. | HR will not be replaced by data analytics, but HR who do not use da.. |
|---------------------|-------------------------------|---------------------------|--------------------------------|------------------------|--|---|

| Job Role | Job Satisfaction | | | | | Employee Count |
|---------------------------|------------------|-----|-----|-----|-------------|-----------------------------|
| | 1 | 2 | 3 | 4 | Grand Total | |
| Healthcare Representative | 26 | 19 | 43 | 43 | 131 | <div>10<div></div>112</div> |
| Human Resources | 10 | 16 | 13 | 13 | 52 | |
| Laboratory Technician | 56 | 48 | 75 | 80 | 259 | |
| Manager | 21 | 21 | 27 | 33 | 102 | |
| Manufacturing Director | 26 | 32 | 49 | 38 | 145 | |
| Research Director | 15 | 16 | 27 | 22 | 80 | |
| Research Scientist | 54 | 53 | 90 | 95 | 292 | |
| Sales Executive | 69 | 54 | 91 | 112 | 326 | |
| Sales Representative | 12 | 21 | 27 | 23 | 83 | |
| Grand Total | 289 | 280 | 442 | 459 | 1,470 | |

Story 1

| | | | | | | |
|---------------------|-------------------------------|---------------------------|--------------------------------|------------------------|--|---|
| ATTRITION BY GENDER | NO. OF EMPLOYEES BY AGE GROUP | DEPARTMENT WISE ATTRITION | EDUCATION FIELD WISE ATTRITION | JOB SATISFACION RATING | ATTRITION RATE BE GENDER FOR DIFFERENT AGE GRO.. | HR will not be replaced by data analytics, but HR who do not use da.. |
|---------------------|-------------------------------|---------------------------|--------------------------------|------------------------|--|---|



Story 1

| | | | | | | |
|---------------------|-------------------------------|---------------------------|--------------------------------|------------------------|--|---|
| ATTRITION BY GENDER | NO. OF EMPLOYEES BY AGE GROUP | DEPARTMENT WISE ATTRITION | EDUCATION FIELD WISE ATTRITION | JOB SATISFACION RATING | ATTRITION RATE BE GENDER FOR DIFFERENT AGE GRO.. | HR will not be replaced by data analytics, but HR who do not use da.. |
|---------------------|-------------------------------|---------------------------|--------------------------------|------------------------|--|---|

