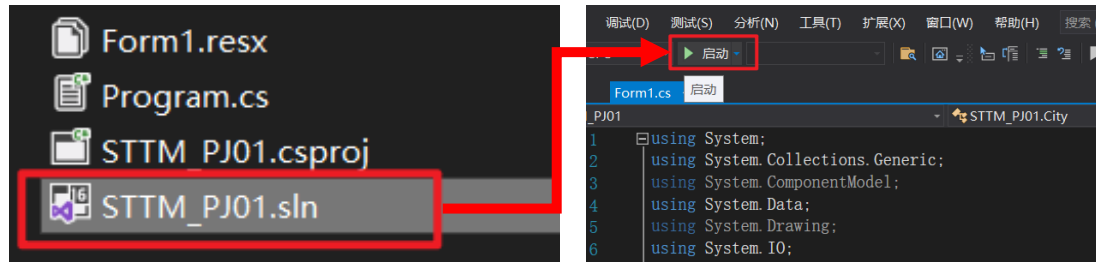
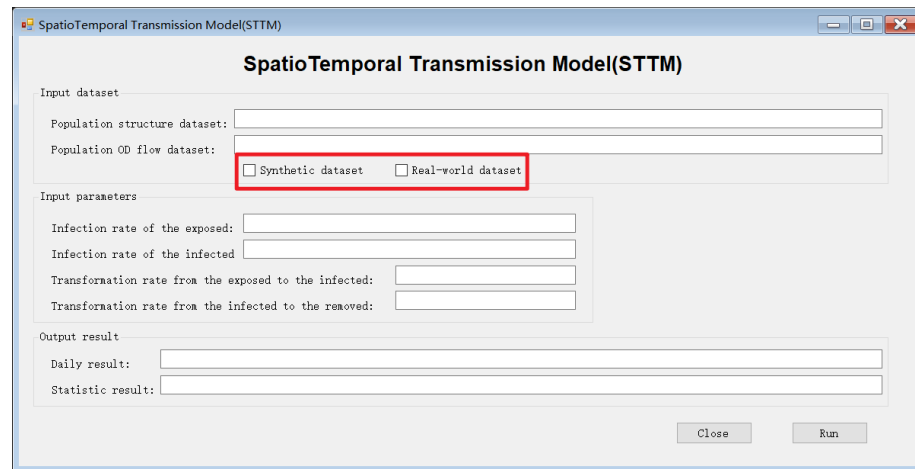


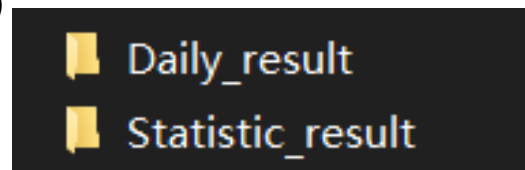
**Step1:**Double click “STTM\_PJ01.sln” and then click on start-up to open the STTM.



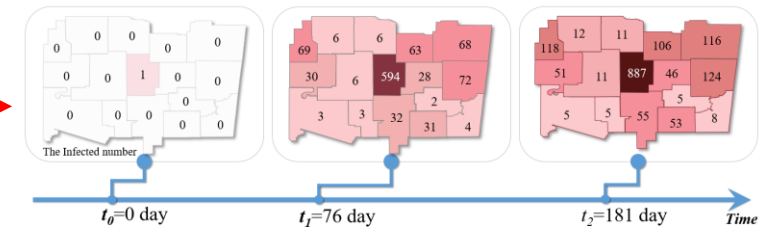
**Step2:**Select different infectious disease transmission scenarios and dataset(Parameters will be automatically configured)



**Step3:**The result data is in  
“ STTM\_program\bin\Debug\\*\RealworldData\Result”  
(\*: “RealworldData” or “SyntheticData”)



**Step3.1:**Select “Synthetic dataset” for simulation and visualize the results



**Step3.2:**Select “Real-world dataset” for simulation and visualize the results

