

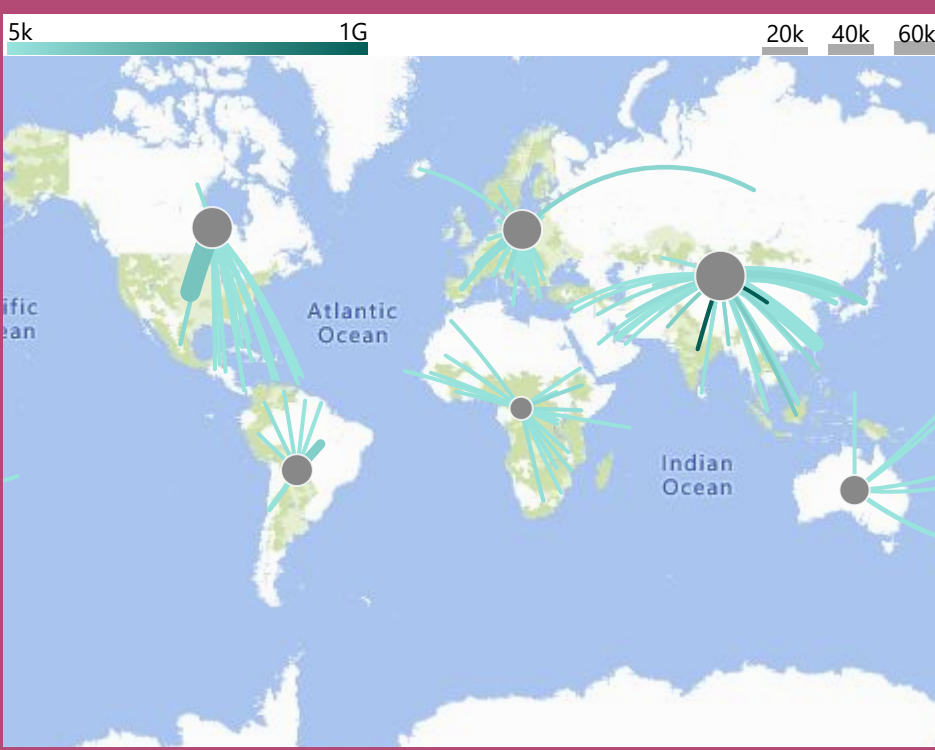
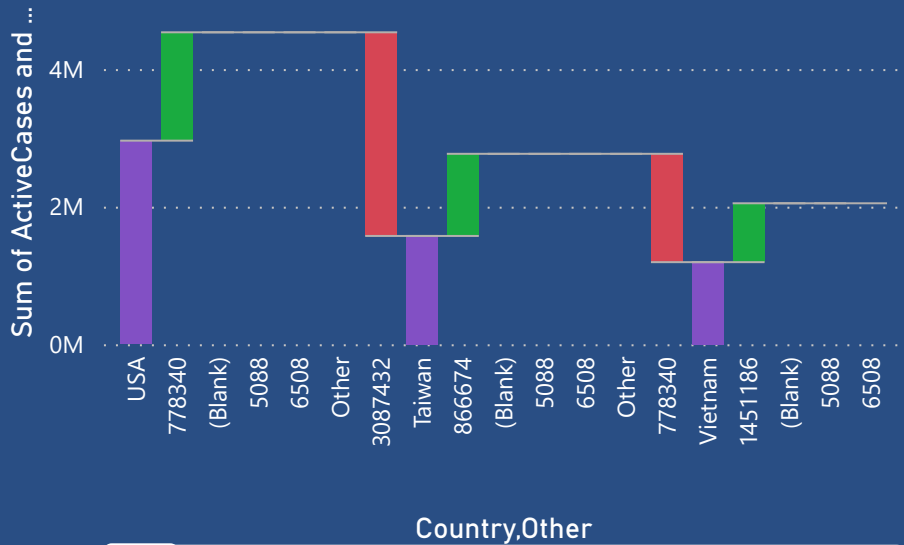
Show Visuals

ANNUAL COVID REPORT

Hide Visuals

Sum of ActiveCases and Sum of NewCases by Country,Other and Tests/1M pop

● Increase ● Decrease ● Total ● Other

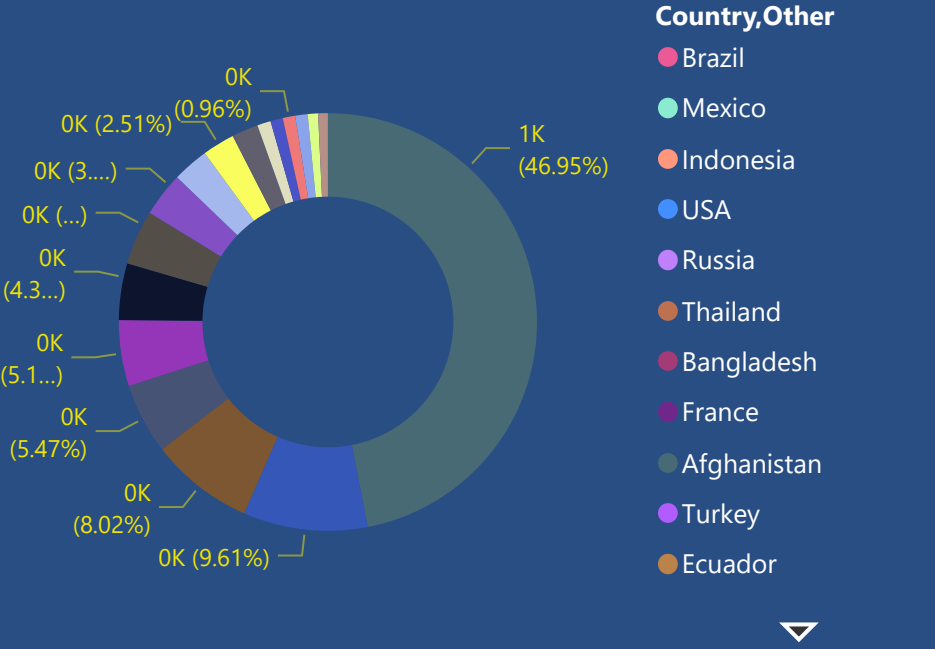


Country,Other	Continent	Sum of Population	Sum of TotalTests
China	Asia	1439323776	160000000
India	Asia	1406050880	851338595
USA	North America	334728783	1033452427
Indonesia	Asia	279076169	98928466
Pakistan	Asia	229125295	28608211
Nigeria	Africa	215945460	5188353
Brazil	South America	215460065	63776166
Bangladesh	Asia	167839231	14140656
Russia	Europe	146054575	273400000
Mexico	North America	131533283	16005640
Japan	Asia	125733370	52924425
Ethiopia	Africa	120428994	4941103
Philippines	Asia	112380961	30258315
Egypt	Africa	106039298	3693367
Vietnam	Asia	99019922	85817972
Other	Other	84786678	84786678
Total		7930186357	6459774700

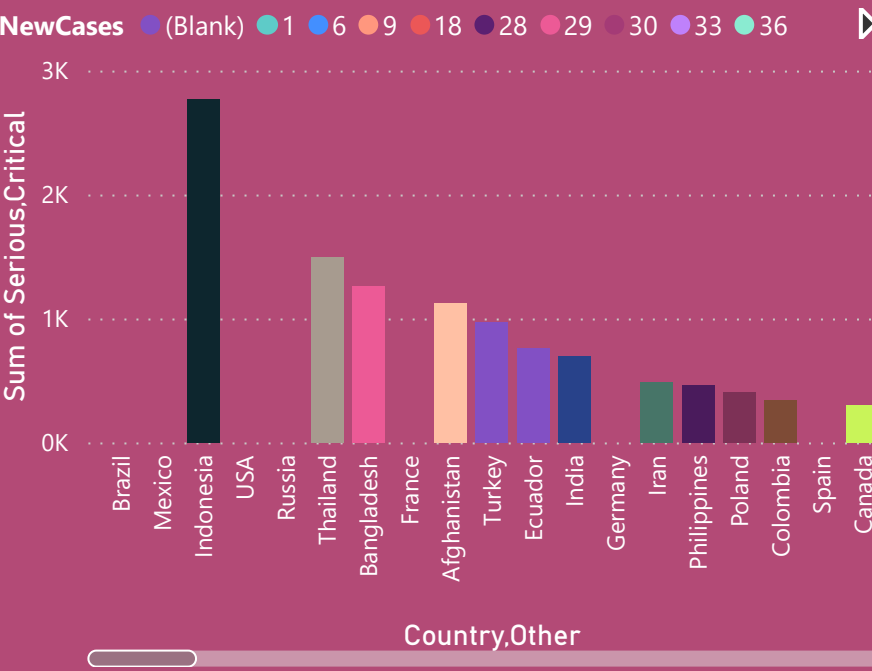
Sum of Population by Country,Other and ActiveCases



Sum of Serious,Critical by Country,Other and TotalCases



Sum of Serious,Critical by Country,Other and NewCases



Sum of TotalCases by Country,Other

9230573	Armenia 422963	Aruba 37975	Australia 7377532	Austria 4262117
---------	----------------	-------------	-------------------	-----------------