

Wholesaler customer Analysis

Measure Names
Detergents Paper
Grocery

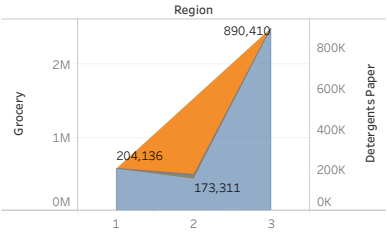
Region
1
2
3

Milk
2,550,357

Grocery(
Kpi)

Grocery
3.498.562

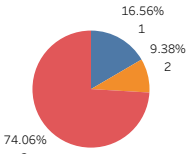
Area And Polygon Region



MILK(kpi)

Milk
2,550,357

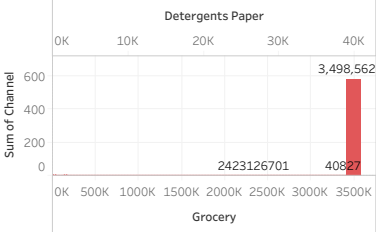
Pie Chart



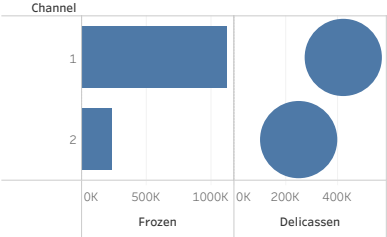
Fresh(Kpi)

Fresh
5,280,131

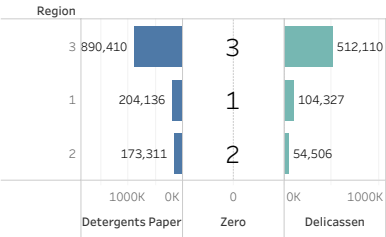
Bar And Area



Lolipop Chart



Butterfly Chart



Arrow Chart

