

CREDIT CARD TRANSACTION REPORT

Low

Med

High

Week Start Date

All

Revenue

55.3M

Amount

44.5M

Interest

7.8M

Count

655.7K

Silver

Blue

Gold

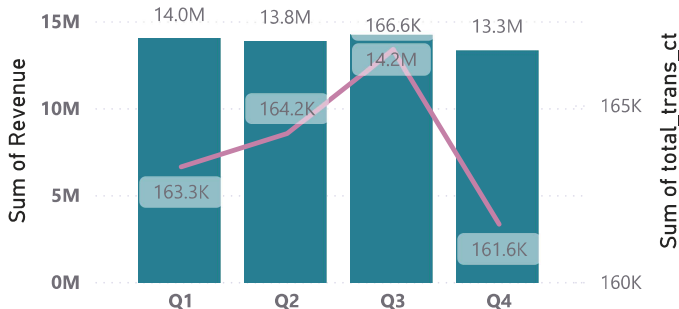
Platinum

F

M

QRT Revenue and Total Transaction

Sum of Revenue Sum of total_trans_ct



Q4

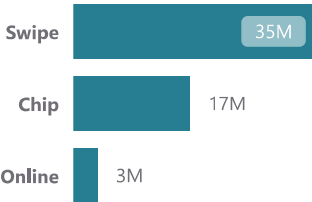
Q3

Q2

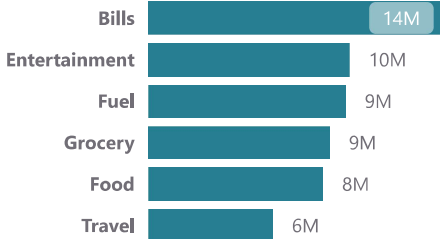
Q1

card_category	Sum of Revenue	Sum of total_trans_amt	Sum of interest_earned
Blue	46139398	36957875	6495888
Silver	5586332	4586746	812081
Gold	2454072	2024078	373784
Platinum	1135608	953314	161629
Total	55315410	44522013	7843382

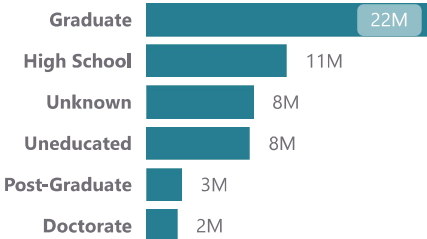
Revenue by used chip



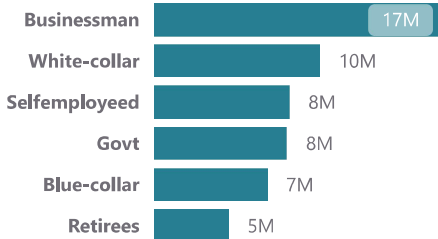
Revenue by Expenditure Type



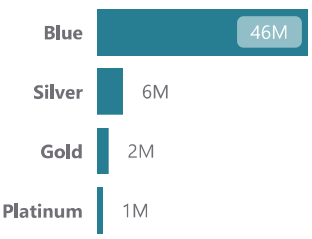
Revenue by Education Type



Revenue by Customer Job



Revenue by Card Type



CREDIT CARD CUSTOMER REPORT

Q4

Q3

Q2

Q1

Week Start Date

All

Revenue

55M

Income

576M

Interest

8M

CCS

3

M

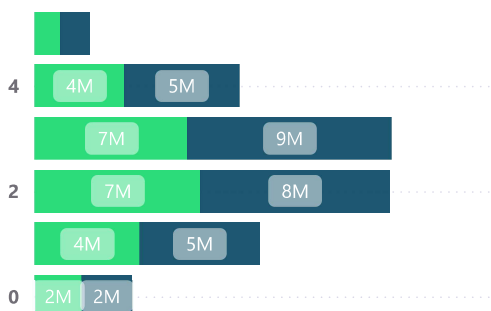
30M

F

25M

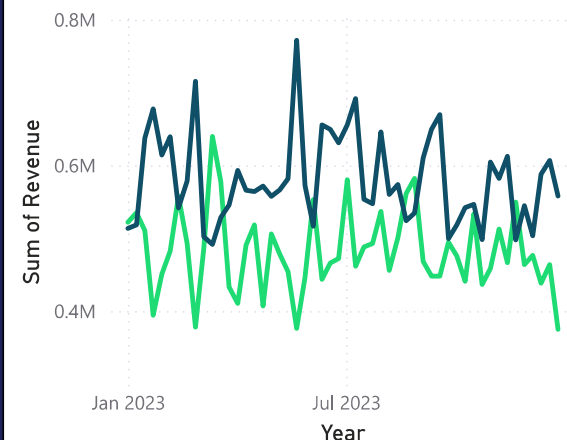
customer_job	Sum of income	Sum of Revenue	Sum of interest_earned
Retirees	48675030	4535184	630359
Blue-collar	72262158	6904279	952801
Selfemployeed	75313288	8261758	1119742
Govt	88773989	8111701	1160016
White-collar	103930055	10114656	1441074
Total	575914439	55315410	7843382

Revenue by Dependent Count

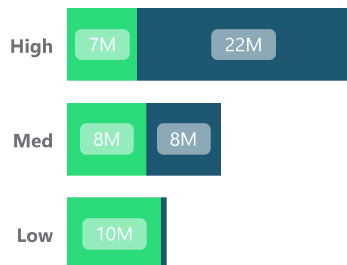


Revenue by Week

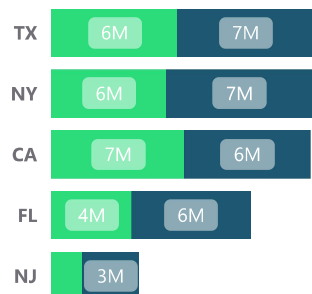
gender ● F ● M



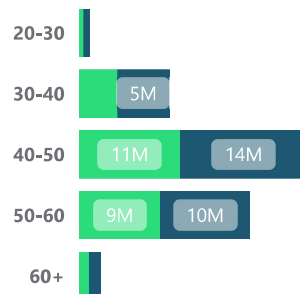
Revenue by Income Group



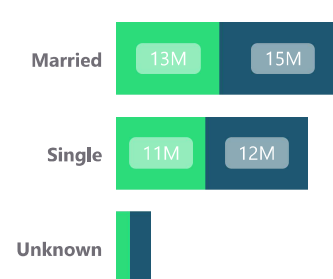
Revenue of Top 5 State



Revenue by Age Group



Revenue by Marital Status



Revenue by Education

