
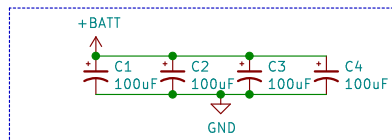


BATTERY DECOUPLING




LOGO L1
Neptune

Sheet: computeSection




File: computeSection.sch

Sheet: PhaseDetection



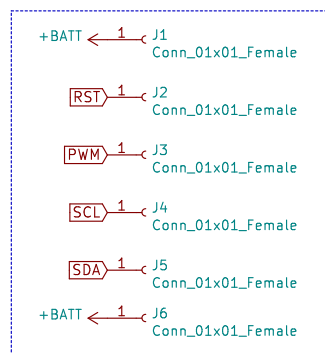
File: PhaseDetection.sch

Sheet: MosfetArray

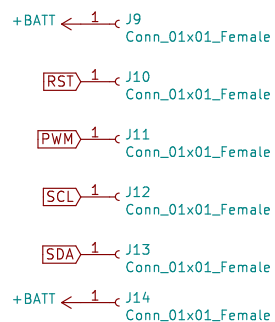


File: MosfetArray.sch

BOARD SMD CONNECTIONS



Small board top connections



Sheet: /
File: NeptuneESC.sch

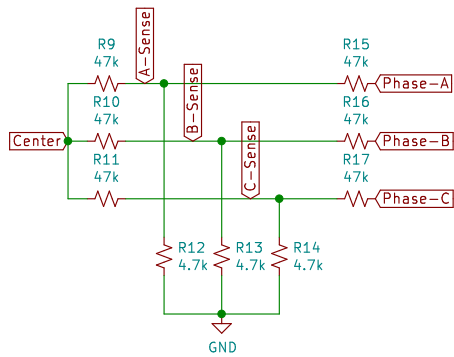
Title:

Size: A4
KiCad E.D.A. kicad (5.1.6)-1

Date:

Rev:
Id: 1/4

Phase detection section



Sheet: /PhaseDetection/ File: PhaseDetection.sch		
Title:		
Size: A4	Date:	Rev:
KiCad E.D.A. kicad (5.1.6)-1		Id: 3/4

