

**simcapture®**

GLASS

UX + dev  
B-Line Medical

# GLASS

## first time use flow

- user unplugs + puts on GLASS (*Head Wake Up* is on)
- user opens **simcapture**<sup>®</sup> app
- user follows on-screen instructions to configure and connect GLASS to desired **simcapture**<sup>®</sup>

4:20

“ok glass”



**simcapture<sup>®</sup>**

ready to be  
configured

tap to begin

**simcapture®**

ready to be



Configure

“ok glass, scan this”

**simcapture<sup>®</sup>**

ready to be



Settings

tap to configure

**simcapture®**

ready to be

**×** Quit

tap to begin



Scan QR code  
to configure for  
**simcapture®**

Put your device on and look at the QR  
code to sync. In a few seconds, your  
device will be ready to record.





# Configuring..



configuration successful



+



Room: 203

IP : 172.16.254.1

configured

ready to record

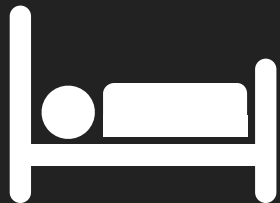


Room: 203

IP : 172.16.254.1

connecting..

waiting to begin recording




Room: 203

IP : 172.16.254.1

connected

streaming live



Cancel


Room: 203

IP : 172.16.254.1

streaming live

Room: 203

IP : 172.16.254.1



connected  
Settings

streaming live

# flow when GLASS is already configured

- user unplugs + puts on GLASS (*Head Wake Up* is on)
- user opens **simcapture**<sup>®</sup> app
- GLASS automatically tries to connect to desired **simcapture**<sup>®</sup>



4:20

“ok glass”



Room: 203

IP : 172.16.254.1

connecting..

waiting to begin recording

may not be needed

# Connecting..



Room: 203

IP : 172.16.254.1

unable to connect

tap to check status and retry

Room: 203

IP : 172.16.254.1




Unable to connect  
Connection

tap to check status  
check your settings, then tap to retry



glass



wifi



**simcapture<sup>®</sup>**

**disconnected** from wifi



glass



wifi



**simcapture<sup>®</sup>**

**disconnected** from **simcapture<sup>®</sup>**



Room: 203

IP : 172.16.254.1



Retry

check your settings, then tap to retry





Cancel

Room: 203

IP : 172.16.254.1

check your settings, then tap to retry



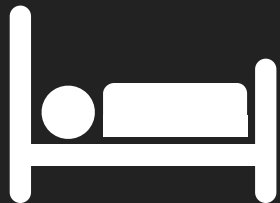
Room: 203

IP : 172.16.254.1

retrying  
connection..

second try

✓ Success



Room: 203

IP : 172.16.254.1

connected

streaming live





Room: 203

IP : 172.16.254.1

session complete

charge glass, or tap to configure new session

Room: 203

IP : 172.16.254.1



Reconnect

record Room: 203 again

charge glass, or tap to configure new session

Room: 203

IP : 172.16.254.1




Configure session complete

“ok glass, scan this”

change glass, or tap to configure new session





unable to  
configure new  
session

battery too low

glass must be recharged

Room: 203

IP : 172.16.254.1



Settings

charge glass, or tap to configure new session



Room: 203

IP : 172.16.254.1

**X** Quit session complete

charge glass, or tap to configure new session

4:42

“ok glass”

40

40

40

three lines of text (64)  
should fit in this  
here 560 x 240 box

40

40

560 x 40

40

40

40

240 x 360

four lines of  
text @ 40-45pts  
should fit in this  
330 x 240 box

330 x 40