

(De)Coding Commentaries on 1. Timothy : Digital Readings



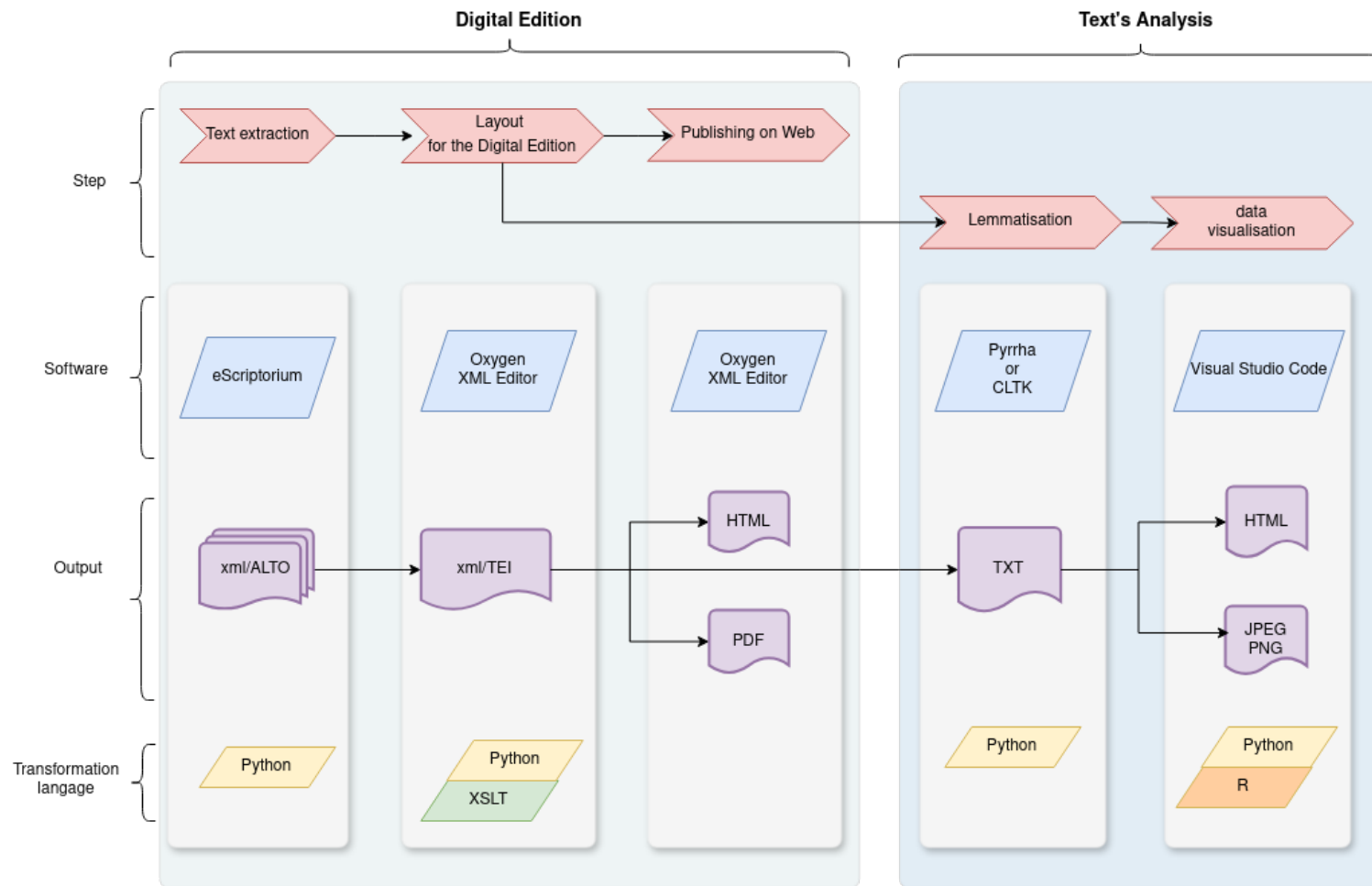
Main issues of digital text analysis :

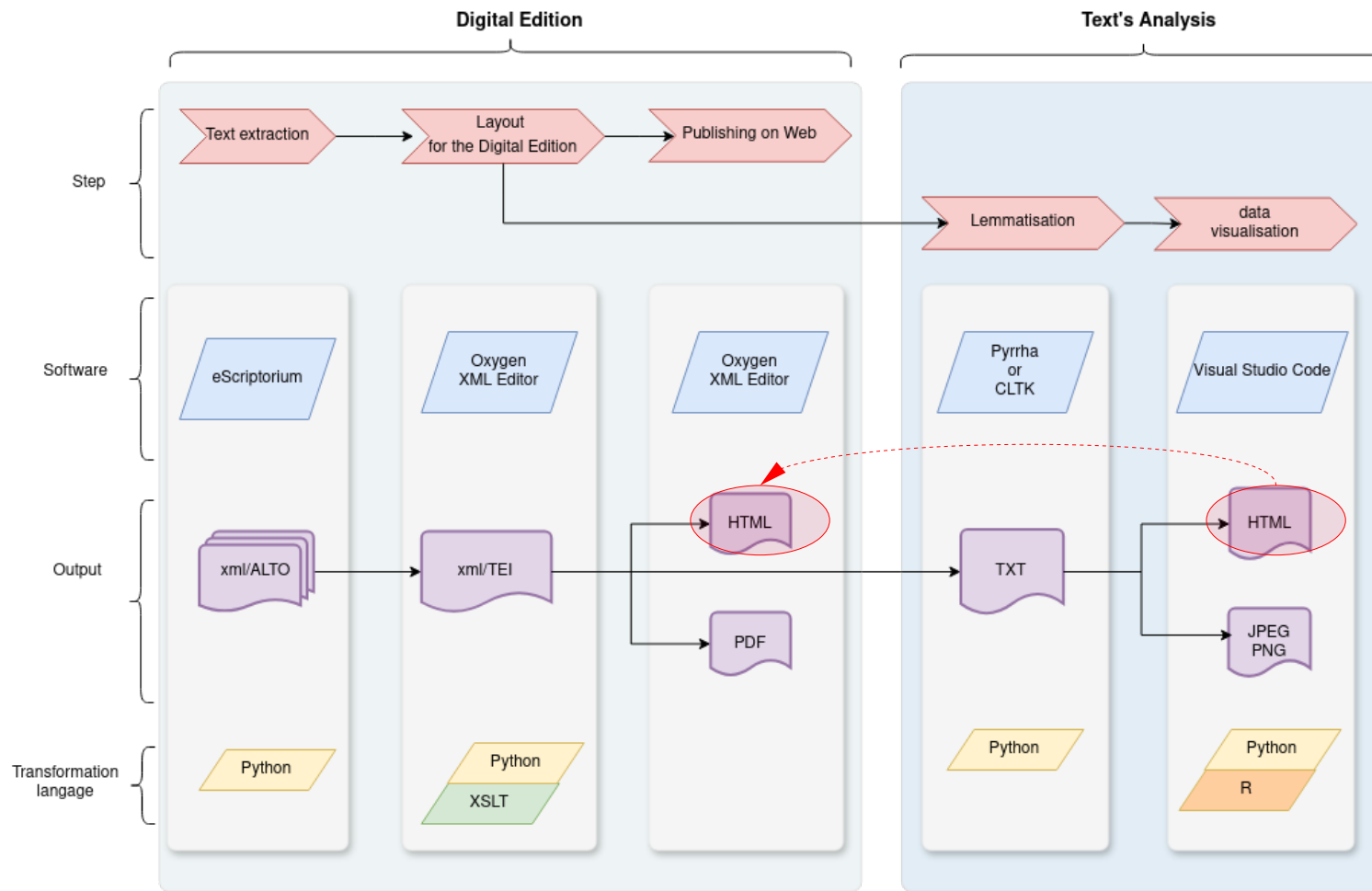
- The accessibility of the text
- The linguistic structure of 16th-century Latin

Main problem for digital analysis of the text :

- The accessibility of the text
- The linguistic structure of 16th-century Latin

auctor \neq author





From Images to Text : eScriptorium



Automatic Transcription

Apply OCR/HTR to images of printed and handwritten documents using shared open models.



Manual transcription

Make use of an ergonomic user interface leveraging modern browser technology to edit segmentations and transcriptions.



Train Models

Create new models or finetune existing ones to improve automatic recognition.

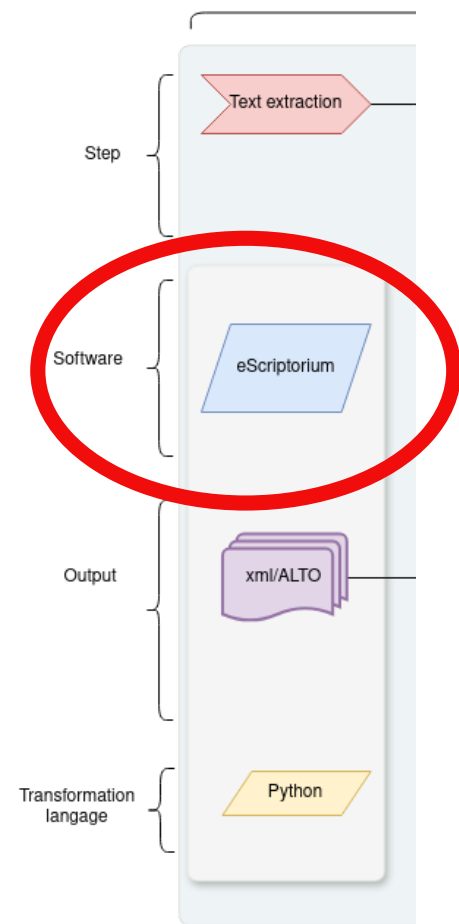


Import/Export

Import and export models and texts transcriptions in a variety of formats. Access data through a full REST API.

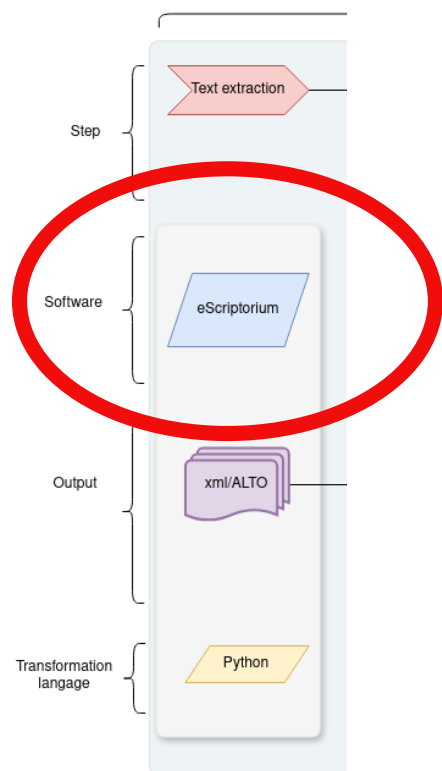


From Images to Text :

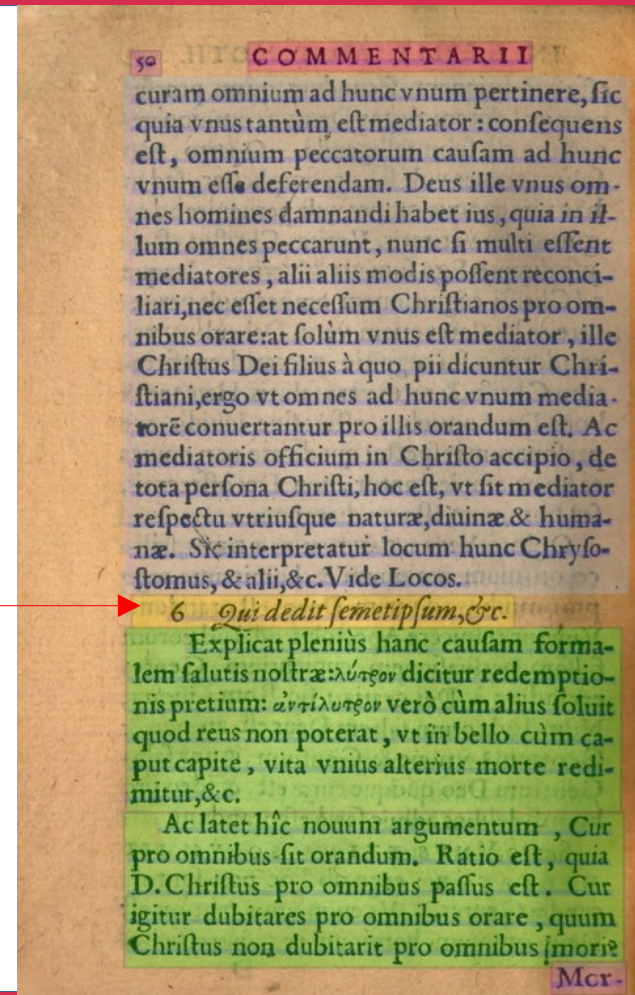


The screenshot displays the eScriptorium web application interface. On the left, a thumbnail of a manuscript page is shown. The main area is divided into two panes. The top pane displays the transcribed text from the manuscript, which is a Latin passage from the 'COMMENTARIUM' of Martin Luther. The bottom pane shows the corresponding XML/ALTO output, where the text is structured with tags like `<p>`, `<sup>`, and `<sub>` to represent the original text's structure. The interface includes a toolbar at the top with various icons for navigation and editing.

From Images to Text : Segmentation

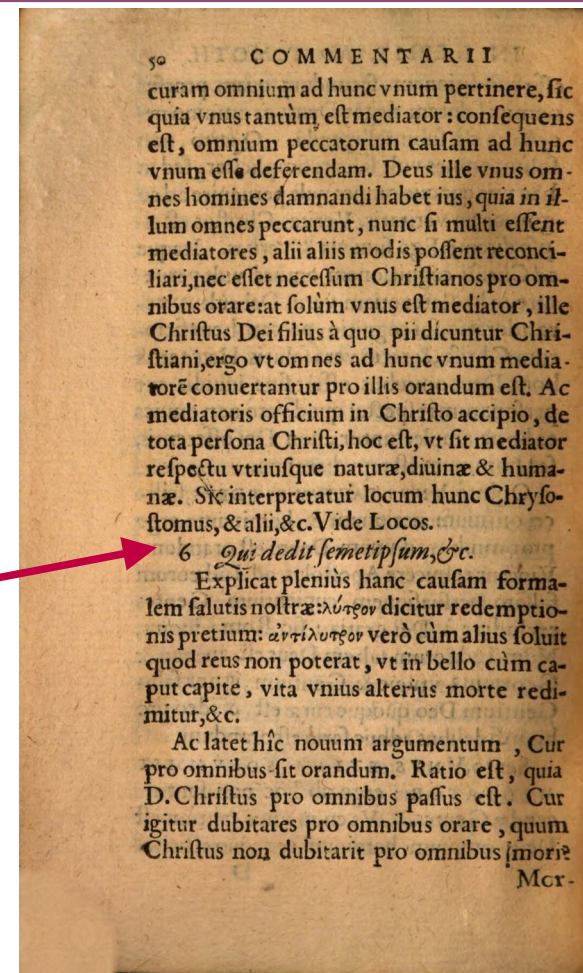
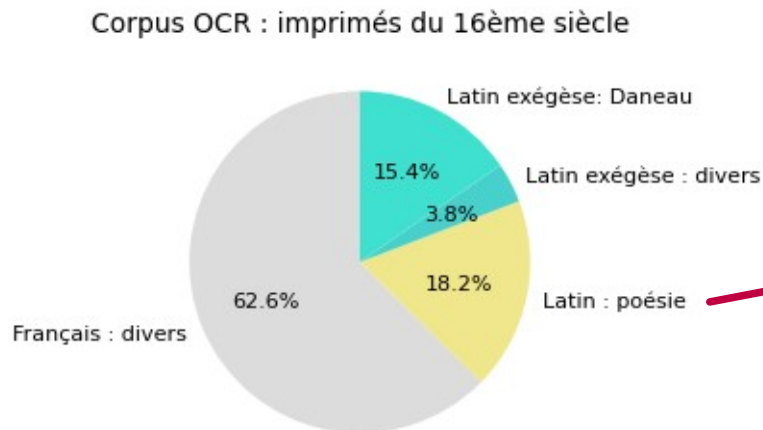


verse

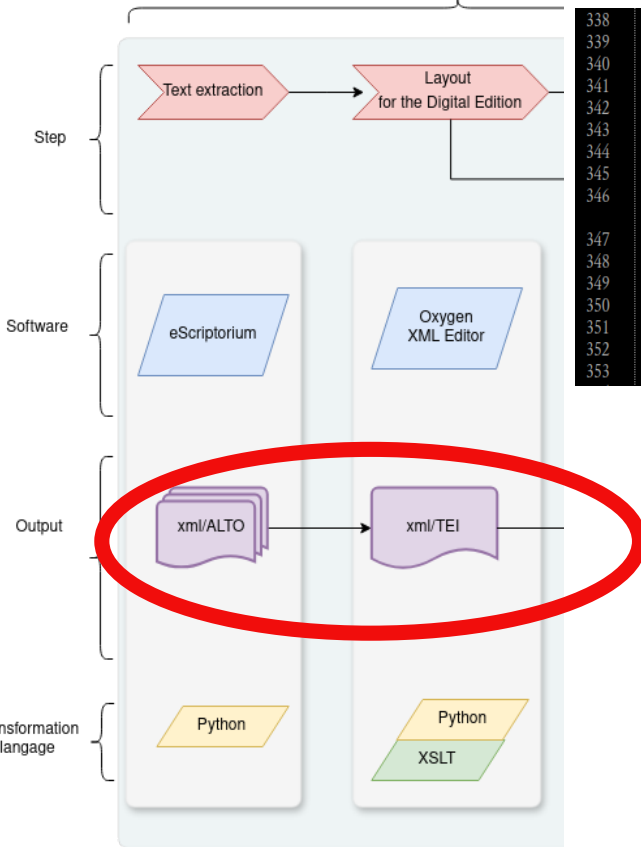


From Images to Text : transcription

OCR for 16th-Century Latin Printed Texts :
Composition of the dataset (version of summer 2024)



Digital Edition



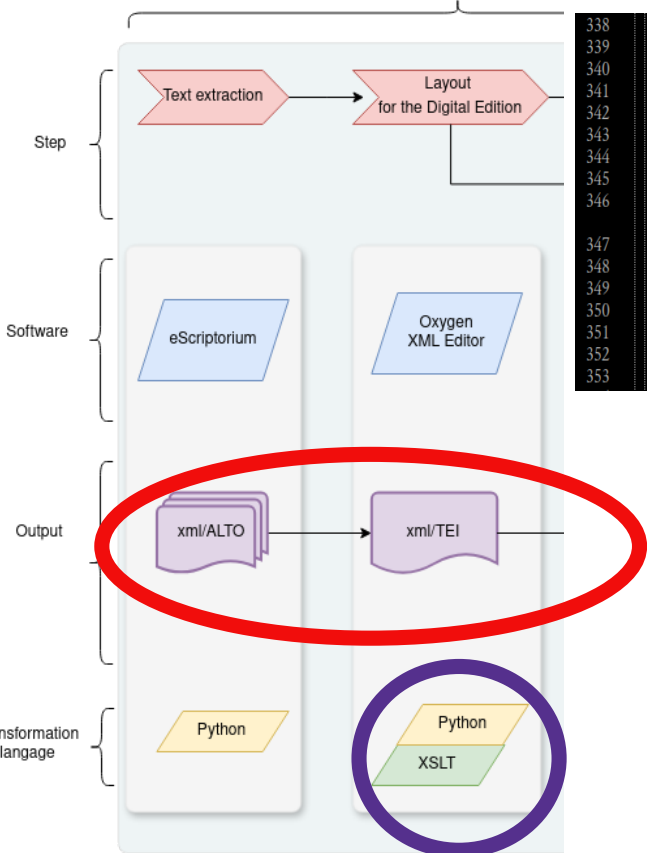
xml/alto

```
338 <Shape><Polygon POINTS="232.772 961.945 853.8 961.945 853.8 1018.18 232.772 1018.18 232.772 961.945"/></Shape>
339 <TextLine ID="line_19"
340 TAGREFS="LT8"
341 BASELINE="291 1000 829 999"
342 HPOS="289"
343 VPOS="963"
344 WIDTH="538"
345 HEIGHT="51">
346 <Shape><Polygon POINTS="714 963 700 963 685 963 670 963 656 963 641 963 626 963 612 963 597 963 582 963 568 963 553 963 538 963 523 963 509 963 494 963 479 963 465 963 450 963 435 963
347 421 963 406 963 391 963 377 963 362 963 347 963 333 963 318 963 303 963 293 963 289 964 290 999 290 1014 826 1011 827 998 824 964 722 963 714 963"/></Shape>
348 <String CONTENT="6 Qui dedit femetipfum, &amp;c."
349 HPOS="289"
350 VPOS="963"
351 WIDTH="538"
352 HEIGHT="51"></String>
353 </TextLine>
</TextBlock>
```

xml/tei

```
<ab corresp="#fbsb10313792_00058_block_2" type="MainZone-Head">
  <lb corresp="#fbsb10313792_00058_line_19_ligne_2"/>
  <choice>
    <orig>6 Qui dedit femetipfum, &amp;c.</orig>
    <reg type="contemporary">6 Qui dedit semetipsum, etc.</reg>
  </choice>
</ab>
```

Digital Edition



xml/alto

```

338 <Shape><Polygon POINTS="232.772 961.945 853.8 961.945 853.8 1018.18 232.772 1018.18 232.772 961.945"/></Shape>
339 <TextLine ID="line_19"
340 TAGREFS="LT8"
341 BASELINE="291 1000 829 999"
342 HPOS="289"
343 VPOS="963"
344 WIDTH="538"
345 HEIGHT="51">
346 <Shape><Polygon POINTS="714 963 700 963 685 963 670 963 656 963 641 963 626 963 612 963 597 963 582 963 568 963 553 963 538 963 523 963 509 963 494 963 479 963 465 963 450 963 435 963
347 421 963 406 963 391 963 377 963 362 963 347 963 333 963 318 963 303 963 293 963 289 964 290 999 290 1014 826 1011 827 998 824 964 722 963 714 963"/></Shape>
348 <String CONTENT="6 Qui dedit femetipfum, &amp;c."
349 HPOS="289"
350 VPOS="963"
351 WIDTH="538"
352 HEIGHT="51"></String>
353 </TextLine>
</TextBlock>
    
```

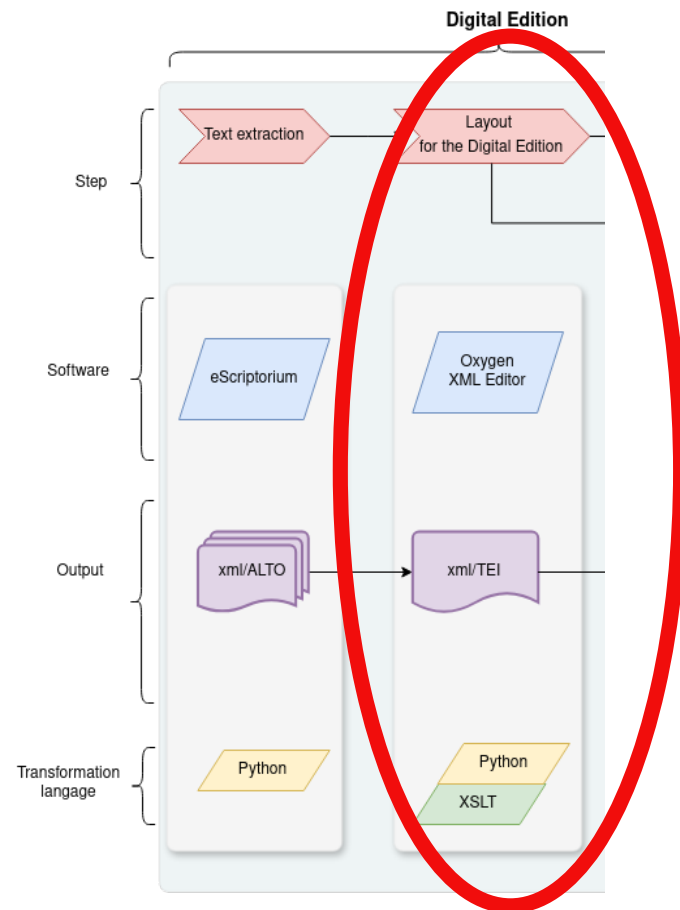
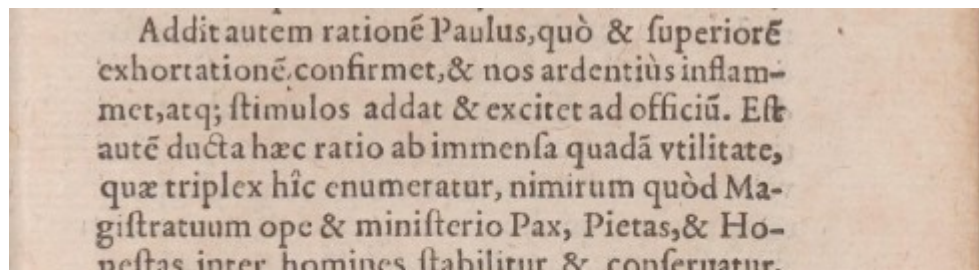
xml/tei

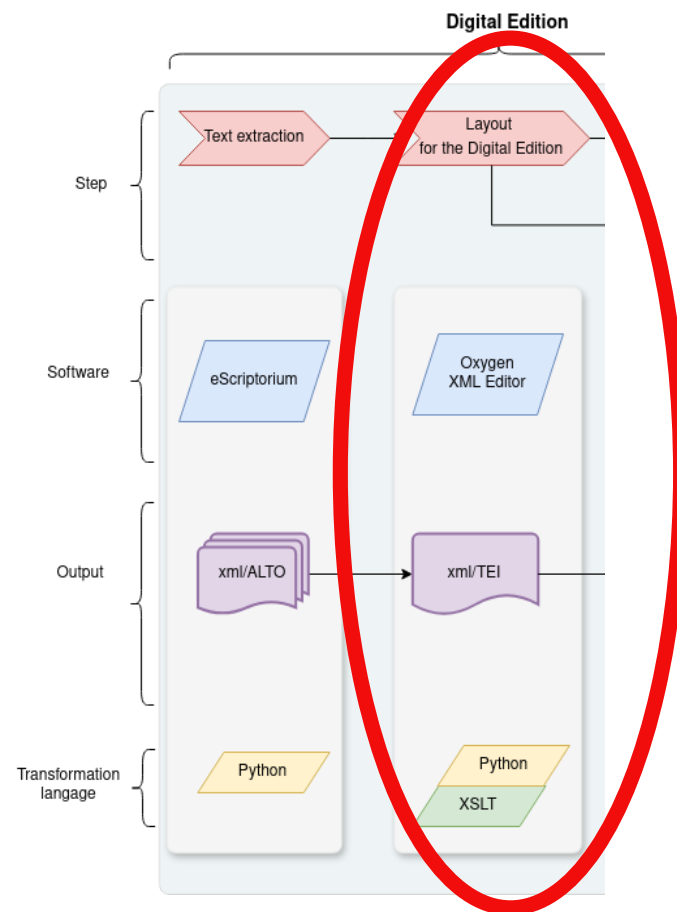
```

<ab corresp="#fbsb10313792_00058_block_2" type="MainZone-Head">
  <lb corresp="#fbsb10313792_00058_line_19_ligne_2"/>
  <choice>
    <orig>6 Qui dedit femetipfum, &amp;c.</orig>
    <reg type="contemporary">6 Qui dedit semetipsum, etc.</reg>
  </choice>
</ab>
    
```

Normalisation :

```
<choice>
  <orig>Addit autem rationē Paulus, quò & superiorē</orig>
  <reg type="contemporary">Addit autem rationem Paulus, quo et superiorem</reg>
</choice>
<lb corresp="#f2012961_eSc_line_9cf7ed46_ligne_8"/>
<choice>
  <orig>exhortationē, confirmet, & nos ardentius inflam-</orig>
  <reg type="contemporary">exhortationem, confirmet, et nos ardentius inflam-</reg>
</choice>
<lb corresp="#f2012961_eSc_line_576853c4_ligne_9"/>
<choice>
  <orig>met, atq; ftimulos addat & excitet ad officiū. Est</orig>
  <reg type="contemporary">met, atque stimulos addat et excitet ad officium. Est</reg>
</choice>
```

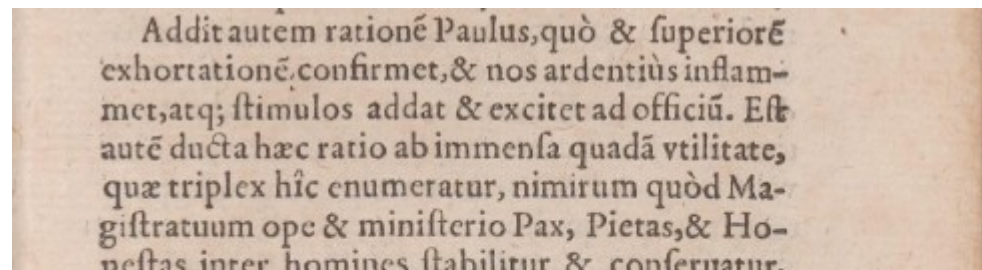




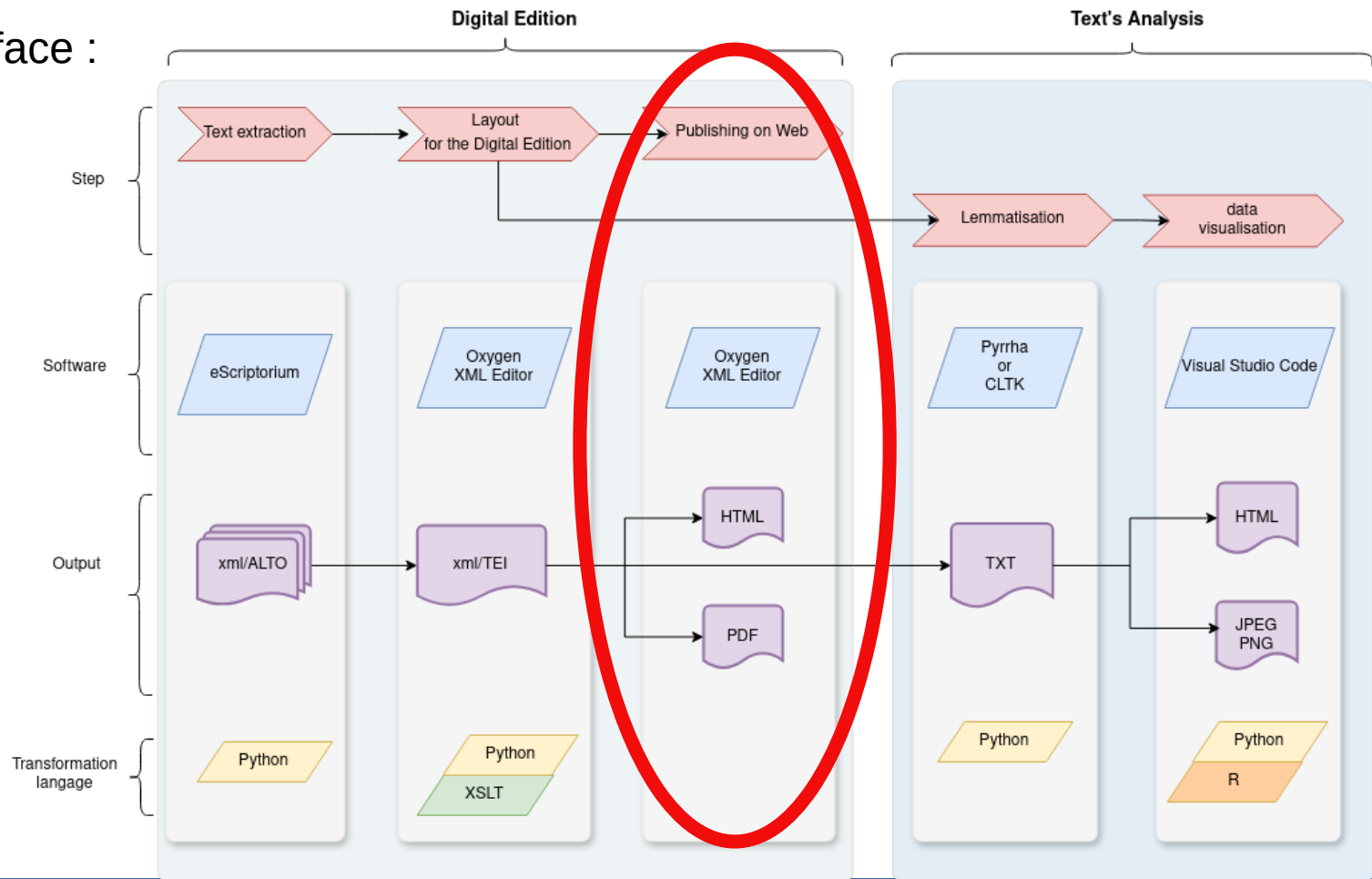
Normalisation :

Python script

```
<choice>
  <orig>Addit autem rationē Paulus, quò & superiorē</orig>
  <reg type="contemporary">Addit autem rationem Paulus, quo et superiorem</reg>
</choice>
<lb corresp="#f2012961_eSc_line_9cf7ed46_ligne_8"/>
<choice>
  <orig>exhortationē, confirmet, & nos ardentius inflam-</orig>
  <reg type="contemporary">exhortationem, confirmet, et nos ardentius inflam-</reg>
</choice>
<lb corresp="#f2012961_eSc_line_576853c4_ligne_9"/>
<choice>
  <orig>met, atq; ftimulos addat & excitet ad officiū. Eft</orig>
  <reg type="contemporary">met, atque stimulos addat et excitet ad officium. Est</reg>
</choice>
```



Web interface :



Web interface :

 Navigation

 XML-TEI  PDF

COMMENTARII IN EPISTOLAS D. PAVLI AD TIMOTHEUM : [ARETIUS, BENEDICTUS], [1580]

COMMENTARII

8

Sexto, quomodo cum seruis agendum,
contra schismaticos, cum diuitibus, capite
sexto, etc.

Tertia pars Epilogi est capite sexto,
versu vicesimo, repetit autem saepe iam ite-
ratam exhortationem vt seductores diligen-
ter caueat, et sanam doctrinam constanter
tueatur.

CAPVT I.

COMPLECTITVR salutatio-
nem, et primum locum institutio-
nis de sana doctrina constanter
tuenda contra corruptelas Legis,
itemque de vero vsu Legis.



8 COMMENTARII

Sexto, quomodo cum seruis agendum,
contra schismaticos, cum diuitibus, capite
sexto, &c.

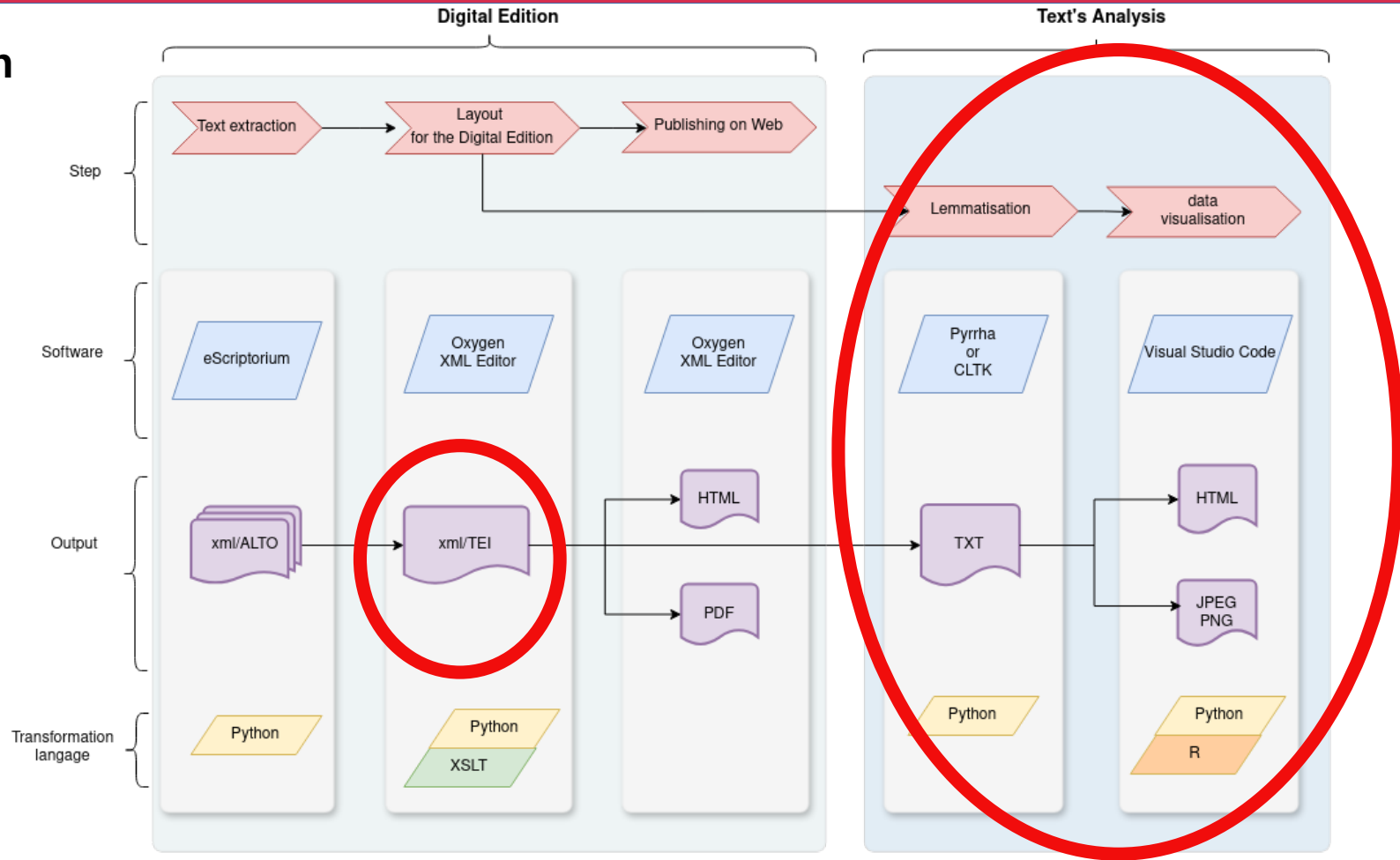
Tertia pars Epilogi est capite sexto,
versu vicesimo, repetit autem saepe iam ite-
ratam exhortationem vt seductores diligen-
ter caueat, & sanam doctrinam constanter
tueatur.

CAPVT I.

COMPLECTITVR salutatio-
nem, & primum locum institutio-
nis de sana doctrina constanter
tuenda contra corruptelas Legis,
itemque de vero vsu Legis.

<https://16thexegesisdh.github.io/ReformingPaul>

Lemmatisation



lemmatization

rosa
rosae → **rosa**
rosarum →
rosis

form/token	lemma	POS
rosae	rosa	NOM

≠

lemmatization



Classic texts from LASLA

<https://dh.chartes.psl.eu/pyrrha/>



software



STANZA model (classical, medieval and modern latin)

<http://cltk.org/>



Python library

lemmatization with Pyrrha

« Duo sunt fidelium officia in publicis coetibus:

audire sanam doctrinam ex verbo Dei,

et cum toto coetu preces ad Dominum fundere. »

form	lemma	POS	morph
Dvo	duo	ADJcar	Case=Nom Numb=Plur Gend=MascNeut
sunt	sum1	VER	Numb=Plur Mood=Ind Tense=Pres Voice=Act Person=3
fidelium	fidelis2	NOMcom	Case=Gen Numb=Plur
officia	officium	NOMcom	Case=Nom Numb=Plur
in	in	PRE	MORPH=empty
publicis	publicus2	ADJqua	Case=Abl Numb=Plur Gend=Com Deg=Pos
coetibus	coetus	NOMcom	Case=Abl Numb=Plur
:	:	PUNC	MORPH=empty

form	lemma	POS	morph
audire	audio	VER	Mood=Inf Tense=Pres Voice=Act
sanam	sanus	ADJqua	Case=Acc Numb=Sing Gend=Fem Deg=Pos
doctrinam	doctrina	NOMcom	Case=Acc Numb=Sing
ex	ex	PRE	MORPH=empty
verbo	uerbum	NOMcom	Case=Abl Numb=Sing
Dei	deus	NOMcom	Case=Gen Numb=Sing
et	et2	CONcoo	MORPH=empty
cum	cum2	PRE	MORPH=empty
toto	totus	PROind	Case=Abl Numb=Sing Gend=MascNeut
coetu	coetus	NOMcom	Case=Abl Numb=Sing
preces	prex	NOMcom	Case=Acc Numb=Plur
ad	ad2	PRE	MORPH=empty
Dominum	dominus	NOMcom	Case=Acc Numb=Sing
fundere	fundo2	VER	Mood=Inf Tense=Pres Voice=Act

Digressiunculam continuat etiam sui muneris annexa mentione.

Pyrrha

Digressiunculam	digressiuncula	NOMcom	Case=Acc Numb=Sing
continuat	continuo1	VER	Numb=Sing Mood=Ind Tense=Pres Voice=Act Person=3
etiam	etiam	ADV	Deg=Pos
sui	sui2	PROpos.ref	Case=Gen Numb=Sing Gend=MascNeut
muneris	munus	NOMcom	Case=Gen Numb=Sing
annexa	annecto	VER	Case=Abl Numb=Sing Gend=Fem Mood=Par Tense=Perf Voice=Pass
mentione	mentio1	NOMcom	Case=Abl Numb=Sing
.	.	PUNC	MORPH=empty

cltk

digressiunulus

continuo

etiam

suus

munus

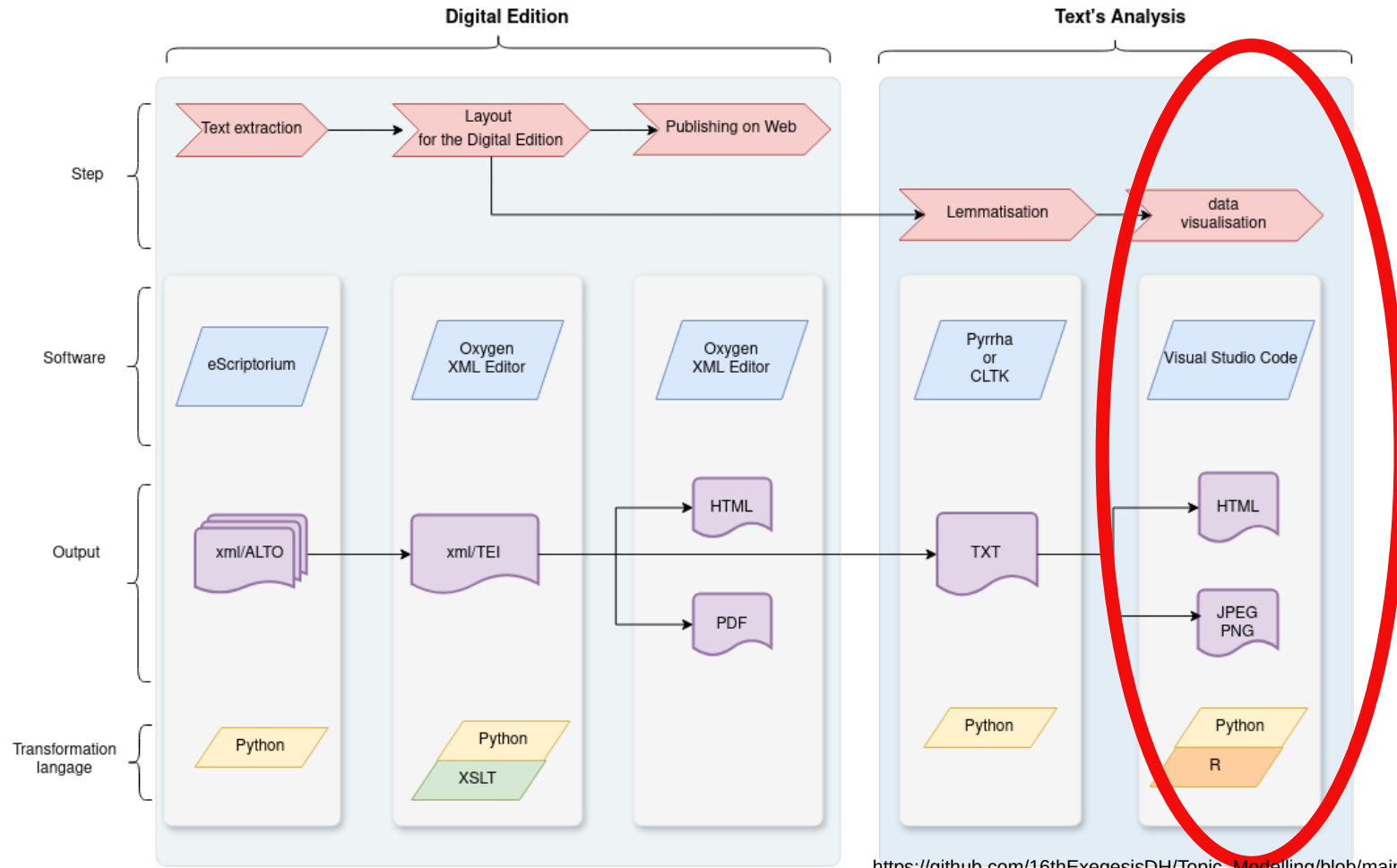
annecto

mentio.

To sum up :

Tool	Ease of Use	Accuracy	Vocabulary Coverage	Annotation Time	Required Skills
Pyrrha	✓ Intuitive	✓ Very Accurate	✗ Limited to Classical Latin	✗ Slow	None (Graphical Interface)
CLTK	✗ Technical (Python)	✗ Less Accurate	✓ Wide (Classical to Modern)	✓ Automatic	Programming (Python) + Resources

II. Text Analysis



https://github.com/16thExegesisDH/Topic_Modelling/blob/main/Rmd/Lambertus_Network.html

Timothy 1. chapitre 2

Lambert Daneau's (c. 1530–c. 1590)
Commentary

Benedictus Aretius' (1505–1574)
Commentary

https://github.com/16thExegesisDH/Topic_Modelling/blob/main/Rmd/Lambertus_Network.html

Visualizing Key Themes in Daneau's Commentary on 1 Tim : chapitre 2.

Data lemmatize with CLTK, visualisation in R

```
library(quantda.textplots)
textplot_wordcloud(text_dfm, max_words = 50)
```

```
textplot_wordcloud(
  text_dfm,
  max_words = 50,
  color = c("#6f7f81", "#2081f0", "darkblue"), # Custom color gradient
  random_order = FALSE,                        # Disable random placement
  rotation = 0.25,                             # 25% of words rotated (for aesthetics)
  font = "sans"                                # Change font (try "sans", "serif", "mono")
)
```

https://github.com/16thExegesisDH/Topic_Modelling/blob/main/Rmd/Lambertus_Network.html

Visualizing Key Themes in Daneau's Commentary on 1 Tim : chapitre 2.

Data lemmatize with CLTK, visualisation in R

```
library(quantda.textplots)
textplot_wordcloud(text_dfm, max_words = 50)
```

```
textplot_wordcloud(
  text_dfm,
  max_words = 50,
  color = c("#6f7f81", "#2081f0", "darkblue"), # Custom color gradient
  random_order = FALSE, # Disable random placement
  rotation = 0.25, # 25% of words rotated (for aesthetic)
  font = "sans" # Change font (try "sans", "serif")
)
```




https://github.com/16thExegesisDH/Topic_Modelling/blob/main/Rmd/Lambertus_Network.html

Network of co-occurrences of mulier in Daneau's Commentary on 1 Tim : chapitre 2.

Data set prepared with cltk

mulier




II. Text Analysis

Network of co-occurrences of mulier in Daneau's Commentary on 1 Tim : chapitre 2.

Data set prepared with cltk

mulier

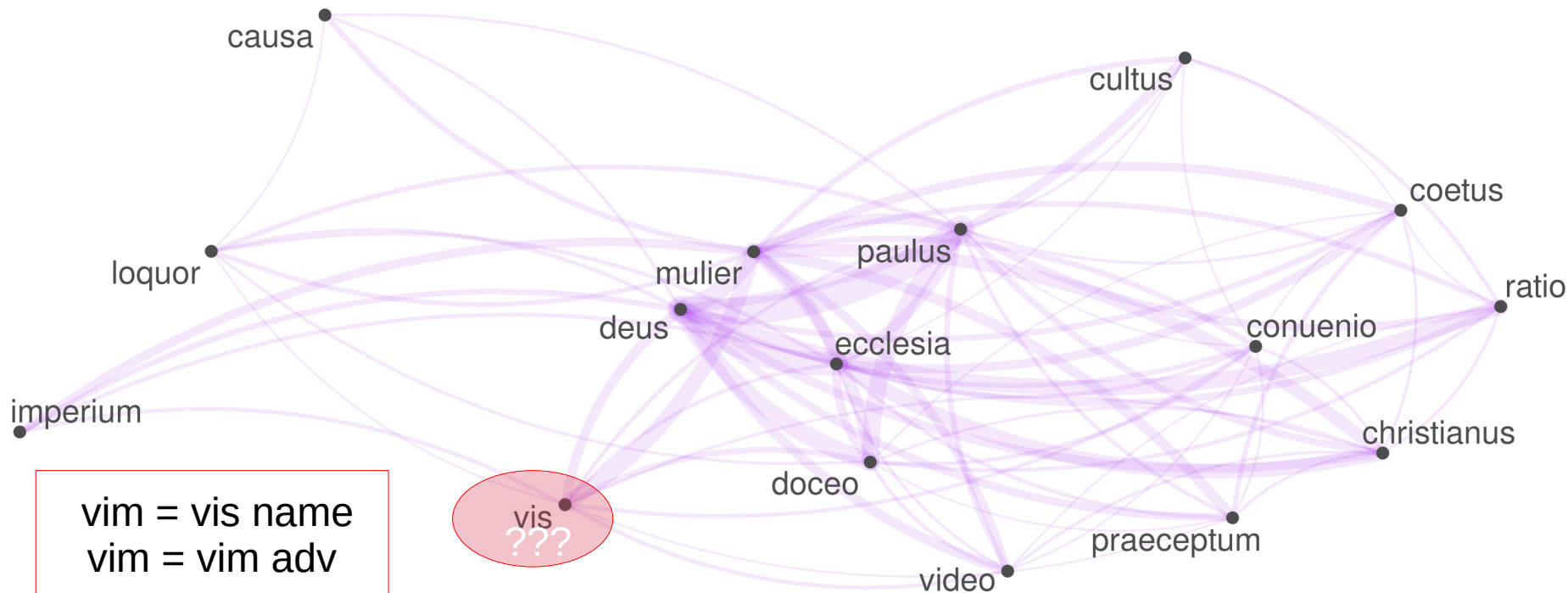


II. Text Analysis

Network of co-occurrences of mulier in Daneau's Commentary on 1 Tim : chapitre 2.


Data set prepared with cltk

mulier



Network of co-occurrences of mulier in Daneau's Commentary on 1 Tim : chapitre 2. **Corrected !**

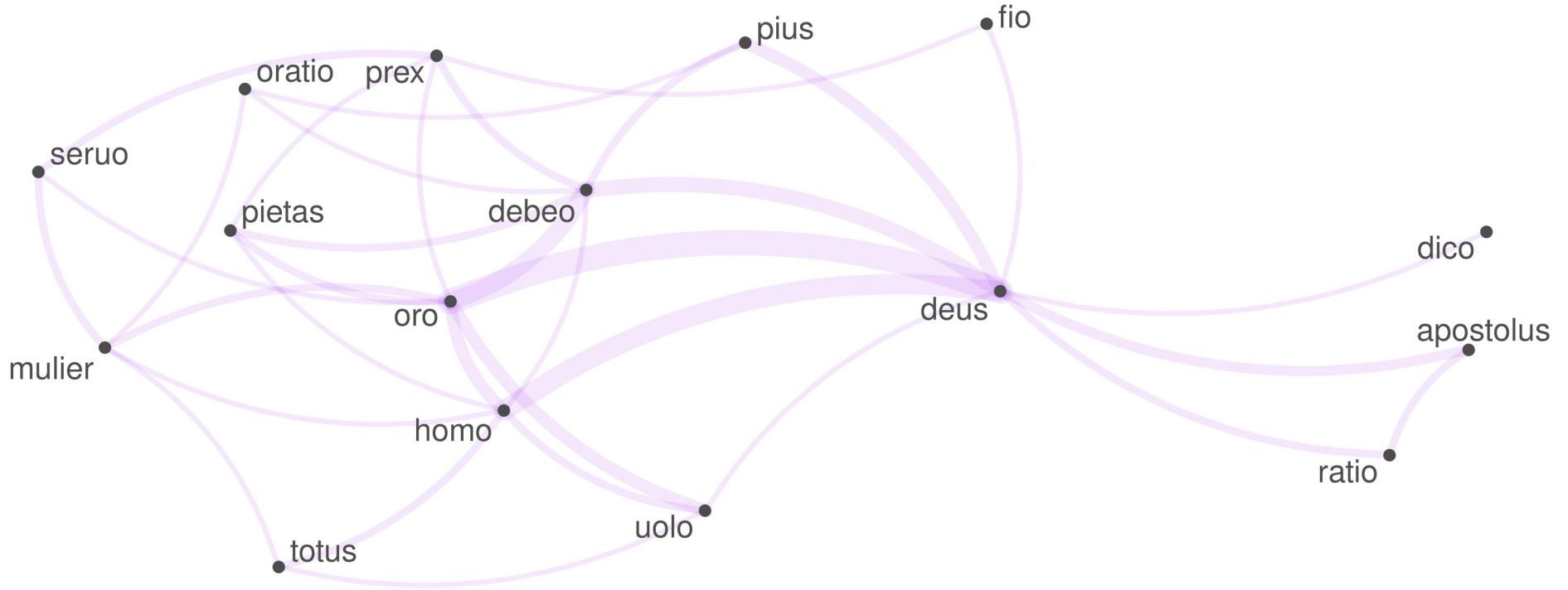
mulier



Network of co-occurrences of mulier in Aretius Commentary on 1 Tim : chapitre 2.

Data set prepared with Pyrrha

mulier



Thanks for your attention !

