

# SUPER STORE SALES DASHBOARD

Central

East

South

West

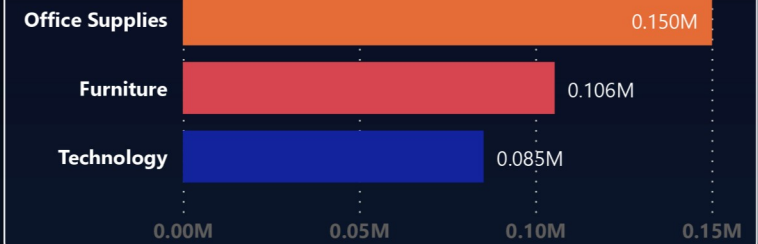
**SALES**  
**341K**

**PROFIT**  
**27K**

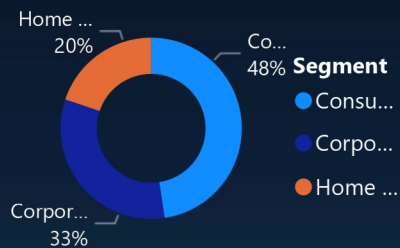
**QUANTITY**  
**5.24K**

**AVG\_DELIVERY**  
**4**

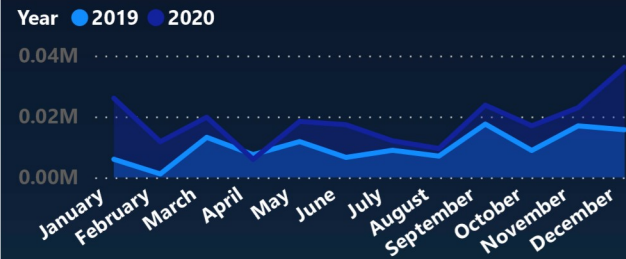
## Sales by Category



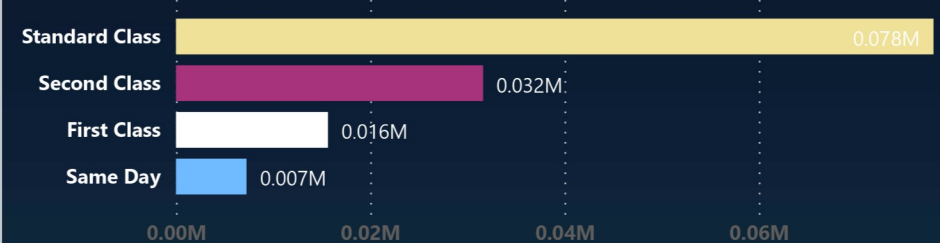
## Sum of Sales by Segment



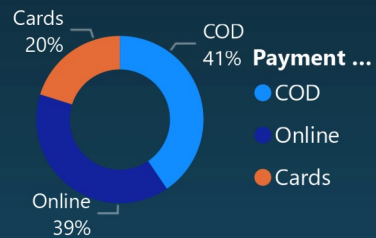
## Monthly sales of different Year(2019 & 2020)



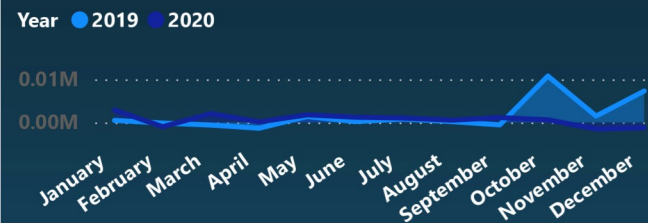
## Sales by ship mode




## Sum of Sales by Payment Mode



## Monthly profit of different Year(2019 & 2020)



## Sales by sub Category



## Forecasting Sales by Order Date

