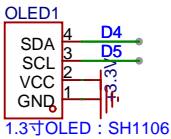
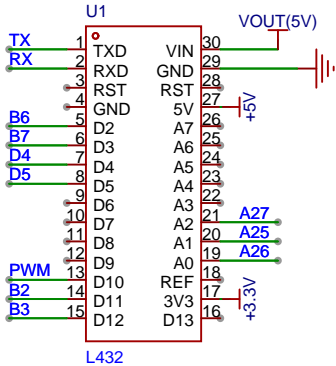


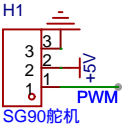
稳压



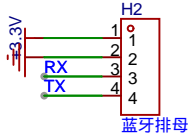
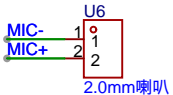
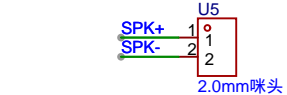
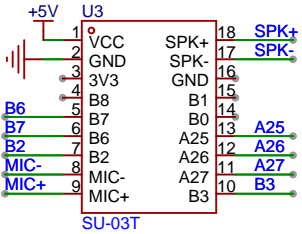
1.3寸OLED : SH1106



L432



SG90舵机



原理图	Schematic1			创建日期	2025-05-21
板子	Board1			更新日期	2025-05-24
绘制	final			图页	P1
审阅					
		版本	尺寸	页 1 共 1	
嘉立创EDA		V1.0	A4	嘉立创EDA	