

TYC dummy Youth Outcomes Snapshot Dashboard January–February 2025 (Demo)

Total Active Youth

Record Count

20

Red Flags Logged (Jan–Feb 2025)

Record Count

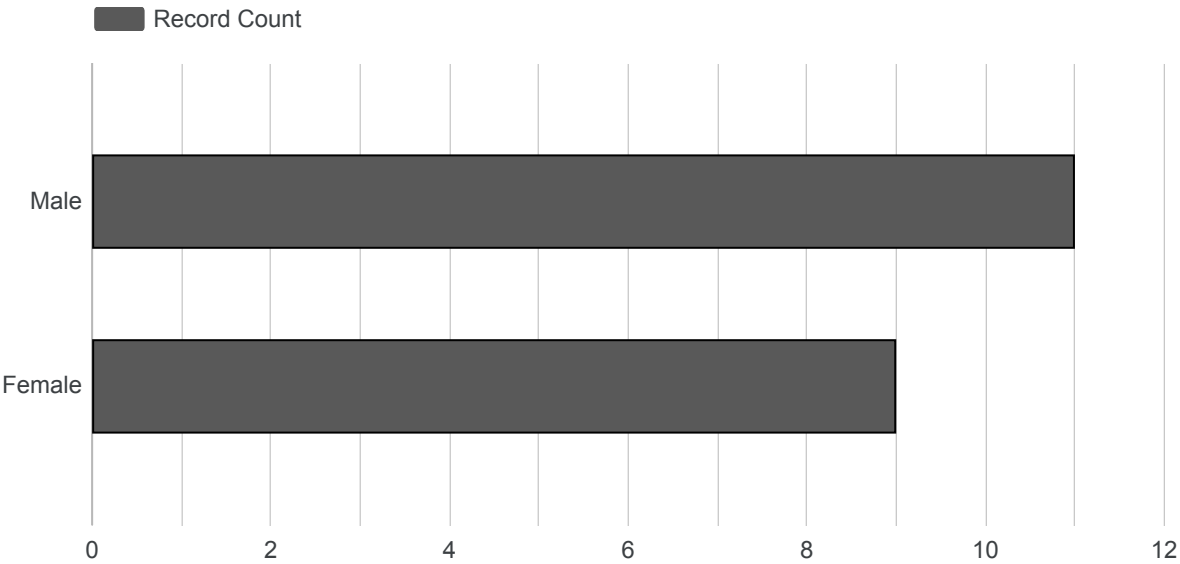
0

Average Youth Engagement Score

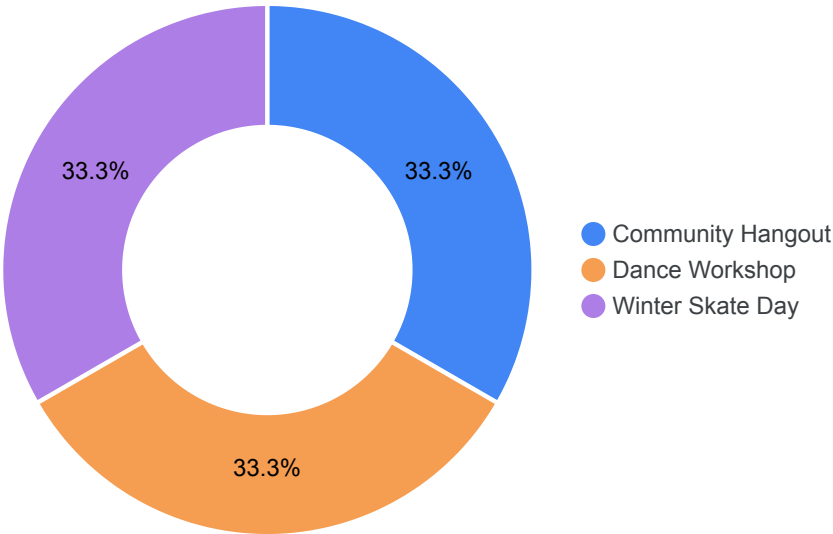
Engagement Score (1-5)

66

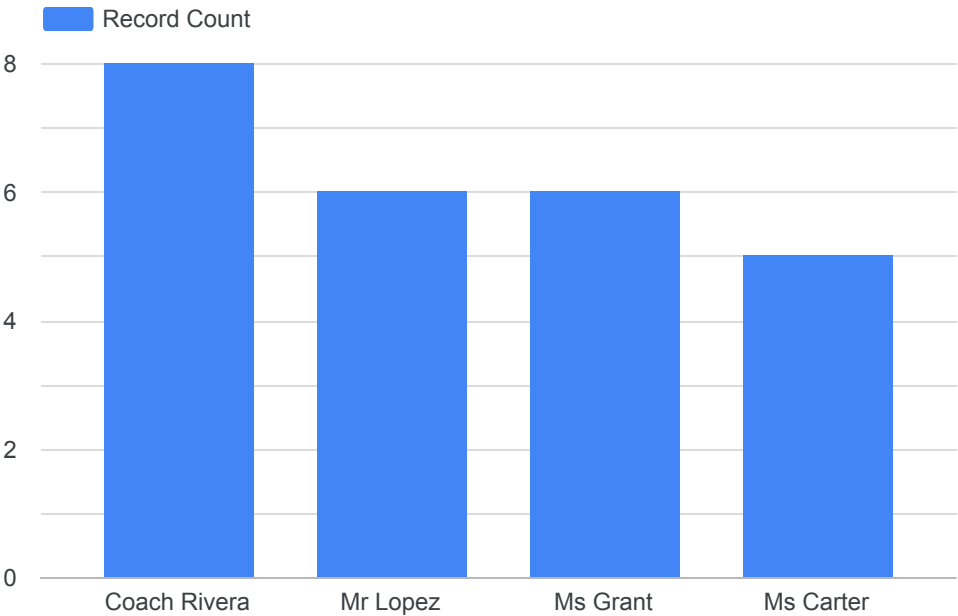
Gender Distribution of Active Youth



Event Participation Breakdown



Mentor Sessions Completed (Jan–Feb 2025)



	Youth Name	Academic Need (1-5)	Behavioural Need (1-5)	Emotional/Social Need (1-5) ▾	Engagement Score (1-5)
1.	Isabella Martinez	4	5	5	2
2.	Maya Singh	4	5	4	5
3.	Emily Walker	1	5	4	5
4.	Jamal Carter	1	2	4	2
5.	Sofia Delgado	2	1	4	4
6.	Luis Hernandez	1	3	4	5
7.	Kwame Boateng	2	1	3	2
8.	Ayaan Patel	5	3	3	3
9.	Noah Thompson	2	3	3	4
10.	Malik Washington	4	3	3	4
11.	Aria Torres	2	5	3	4
12.	Diego Rivera	5	3	2	2

About This Dashboard

This dashboard provides a snapshot of key youth outcomes for The Youth Complex during January–February 2025. It summarises youth participation, engagement levels, mentor interactions, and demographic patterns to support programme planning and grant reporting.

- Total Active Youth shows how many young people engaged with TYC during this period.
- Red Flags Logged reflects the number of youth needing immediate support.
- Youth Engagement Score highlights overall wellbeing and participation across social, emotional, academic, and behavioural areas.
- Event Participation Breakdown shows which community events received the highest attendance.
- Gender Distribution provides a demographic profile of the active youth population.
- Mentor Sessions Completed tracks how consistently youth are meeting with mentors.
- Needs Heatmap visualises areas where youth require the most support. This snapshot helps TYC identify trends, allocate resources, and communicate programme impact to partners, funders, and the community.