

# HR ANALYTICS DASHBOARD

Human Resources

Research &  
Development

Sales

Count of Employee

1470

ATTRITION

237

ATTRITION RATE

16.1%

AVERAGE AGE

37

AVERAGE SALARY

6502.9

AVERAGE YEARS

7.0

Attrition by Gender

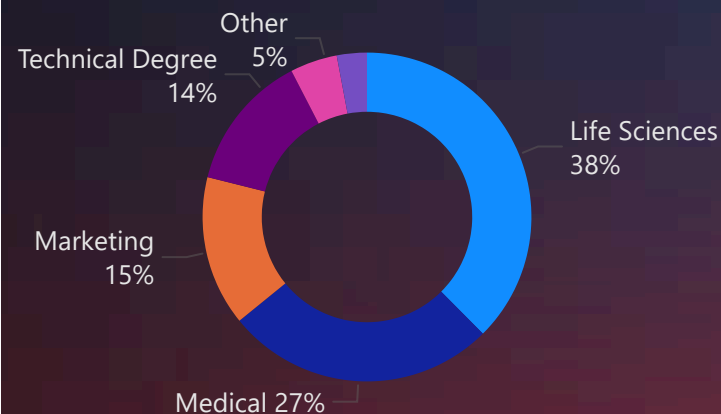
Male

150

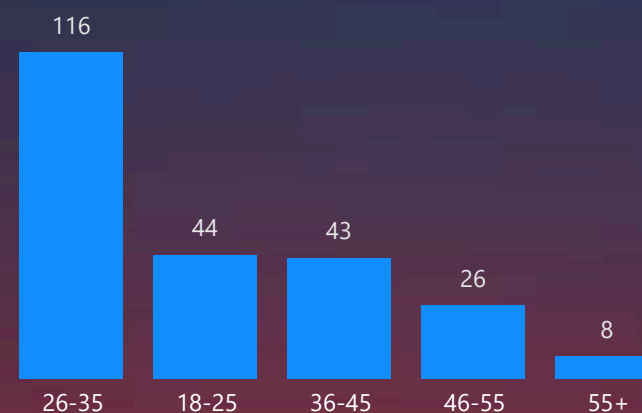
Female

87

ATTRITION BY EDUCATION




ATTRITION BY AGE



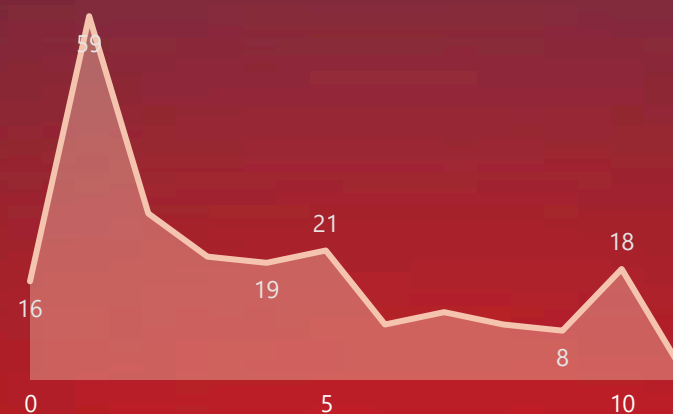
JOB SATISFACTION

JobRole	1	2	3	4	Total
Healthcare Representative	2	2	1	4	9
Human Resources	5	2	3	2	12
Laboratory Technician	20	8	21	13	62
Manager	1	2	1	1	5
Manufacturing Director	2	2	4	2	10
Research Director	0	1	1	0	2
Research Scientist	13	10	15	9	47
Sales Executive	16	9	18	14	57
Sales Representative	7	10	9	7	33
Total	66	46	73	52	237

ATTRITION BY SALARY SLAB



ATTRITION by Years At Company



ATTRITION BY JOB ROLE

