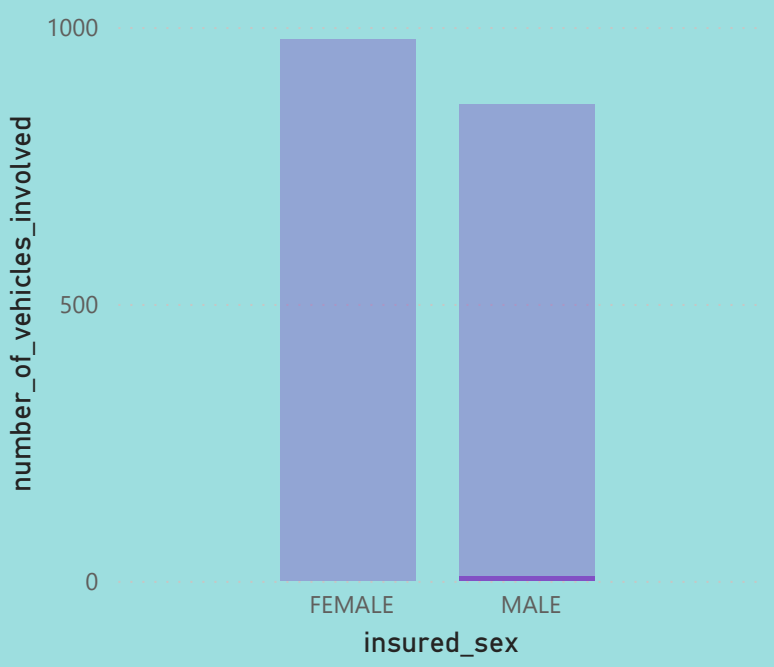
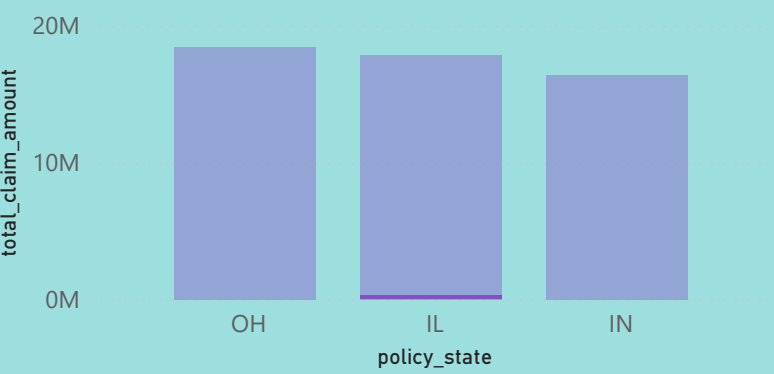


INSURANCE ANALYSIS VISUALIZATION

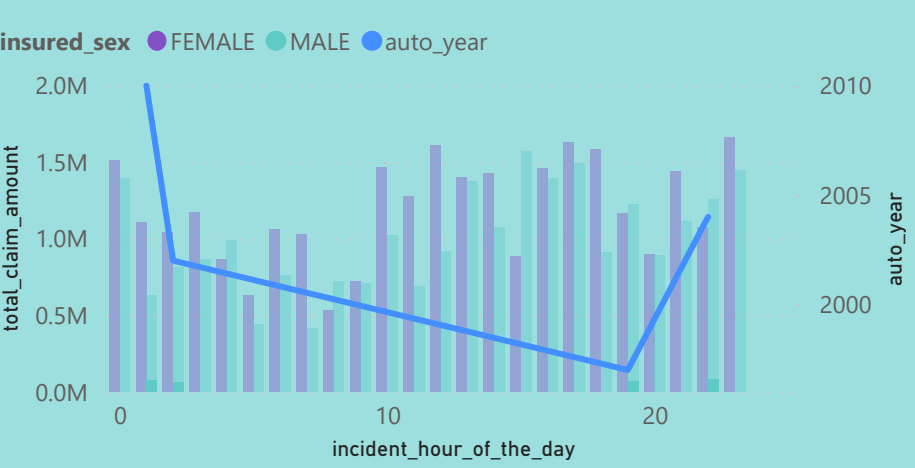
number_of_vehicles_involved by insured_sex



total_claim_amount by policy_state

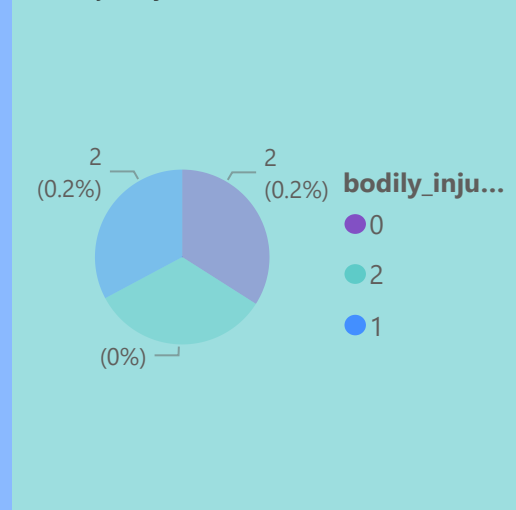


total_claim_amount and auto_year by incident_hour_of_the_day and insured_sex



auto_year	incident_date	incident_state	insured_sex	total_claim_amount
12049	2/2/2015 0:00	NY	FEMALE	~1.2M
10035	1/3/2015 0:00	WV	MALE	~1.0M
8041	1/17/2015 0:00	NY	FEMALE	~0.8M
8028	1/15/2015 0:00	SC	FEMALE	~0.8M
8013	1/20/2015 0:00	SC	MALE	~0.8M
8012	2/17/2015 0:00	NY	MALE	~0.8M
8010	1/24/2015 0:00	SC	FEMALE	~0.8M
8008	2/6/2015 0:00	NY	FEMALE	~0.8M
8005	1/7/2015 0:00	NY	MALE	~0.8M
6035	1/7/2015 0:00	SC	FEMALE	~0.6M
2005103				

Count of policy_state by bodily_injuries



2
bodily_injuries

MALE
insured_sex

9
number_of_vehicles_involved

IL
policy_state

9.53K
Average of property_claim

71.97K
Average of total_claim_amount