



9/28/2018

Assignment Network: CRC

Made By:

Mahmoud Ahmed Selim

Mohamed Osama Mostafa


Mohamed Gamal El said

Younna Ebrahim Helmy

Sec: 3



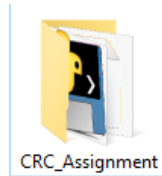
- The program is written using Python.
- Steps to run the executable File:
 - It has the feature of getting the input from an test.txt file
 - 1-Open CRC _Assignment extracted from zip




- 2- Open “dist” Folder



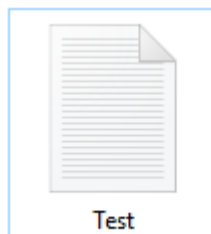
- 3- then open CRC_Assignment in “dist” folder



- 4- then you open CRC_Assignment.exe to run the code in “dist” folder



- 5- you can change the input in the test.txt file in dist folder





- 6- Then to test the program you should enter one of the following lines:
 - generator <file | alter_arg(index) | verifier
 - generator <file | verifier
 - Note: you should change file->test.txt and index-> to the required index