

Total Revenue

713.49K

Sum of Revenue

Total Orders

1544

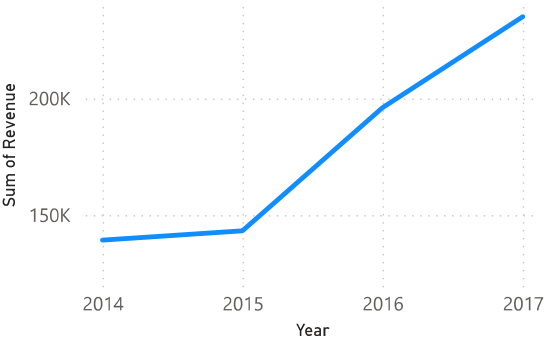
Count of Order ID

Average Order Value (AOV)

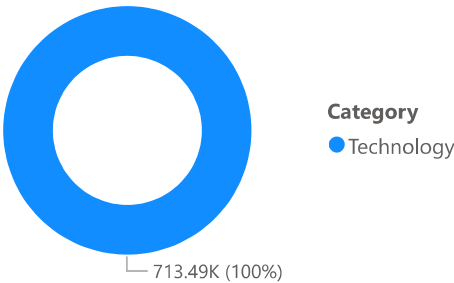
462.11

Average Order Value

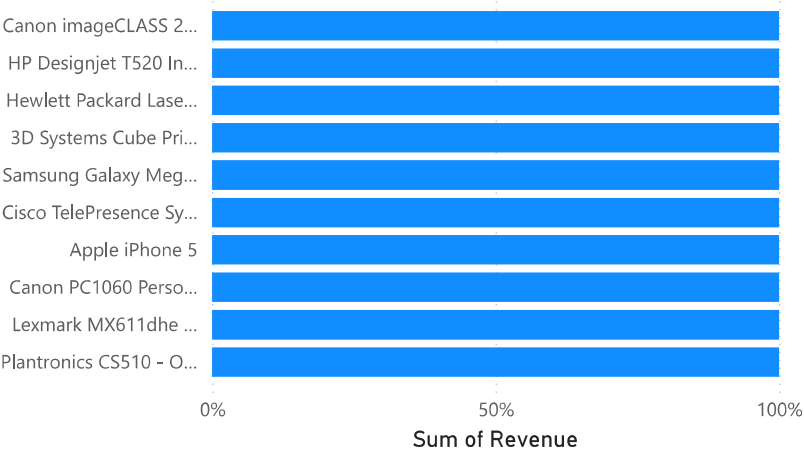
Sum of Revenue by Year



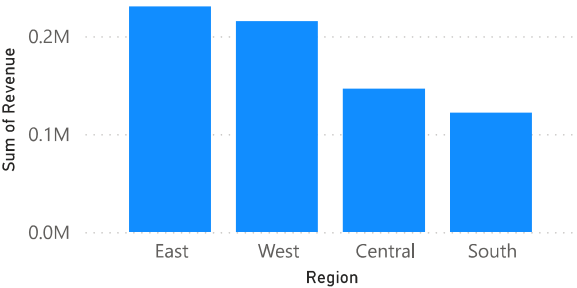
Revenue by Category



Top 10 Products by Revenue



Revenue by Region



Filter by Category

- Category
- ☐ Furniture
 - ☐ Office Supplies
 - ☒ Technology

Select Date Range

Order Date

03-01-2014 30-12-2017

Range selector with start and end date inputs and a range slider.