

Credit Card Transaction Report

Revenue
23M

Transaction Amount
19M

Total Interest
3.32M

Transaction Count
278K

Q4

793.68M

Q3

735.25M

Q2

715.02M

Q1

710.32M

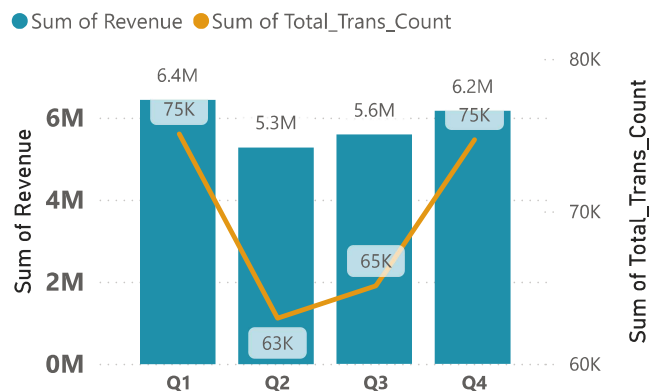
M

740.15M

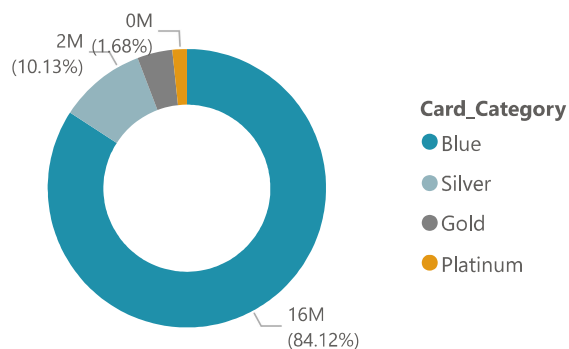
F

739.55M

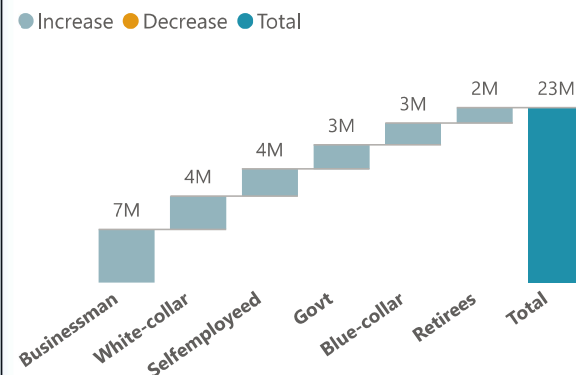
Qtr Revenue & Total Transaction Count



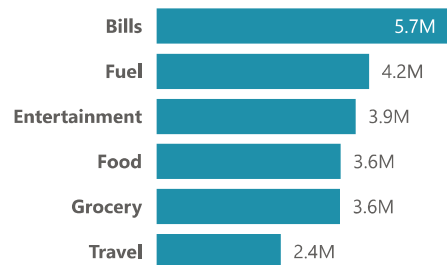
Total Transaction By Card Category



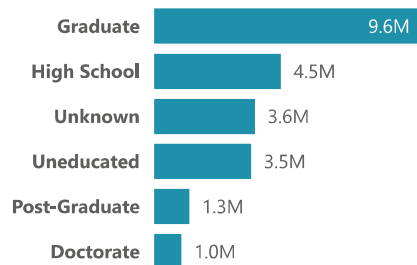
Revenue by Customer Job



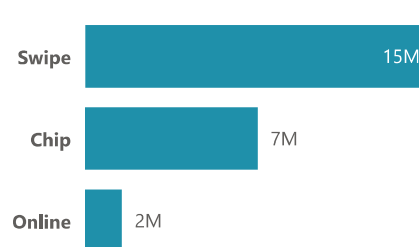
Revenue by Exp Type



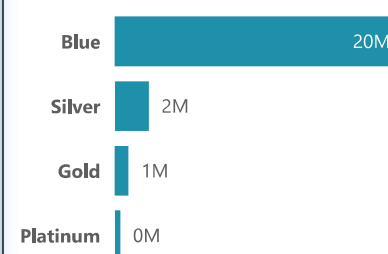
Revenue by Education



Revenue by Chip Use



Revenue by Card Category



Credit Card Customer Report

Revenue

23M

Income

576M

Total Interest

3.3M

Satisfaction

3.19

Silver

743.12M

Blue

739.77M

Gold

733.66M

Platinum

725.99M

Chip

5.72K

Online

4.66K

Swipe

3.92K

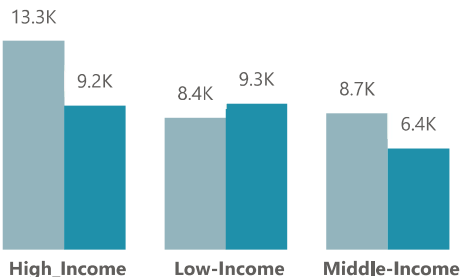
M

10M

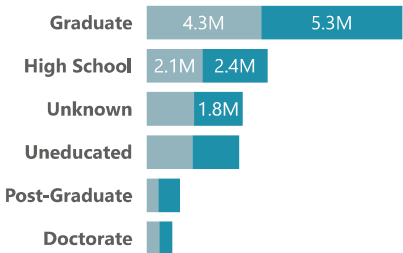
F

9M

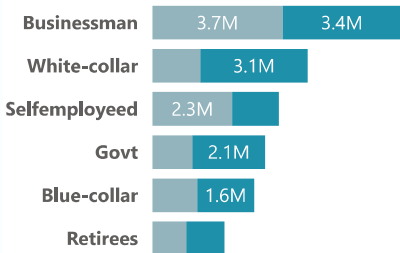
Credit Limit by Income Group



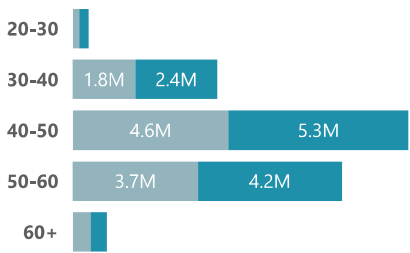
Revenue by Education Level



Revenue by Customer Job



Revenue by Age Group

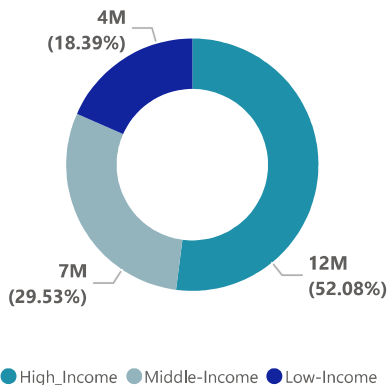


Week Start Date

All

Customer_Job	Sum of Revenue	Sum of Income
White-collar	4454834	103930055
Selfemployed	3633206	75313288
Retirees	2066183	48675030
Govt	3233769	88773989
Businessman	7139858	186959919
Blue-collar	2915160	72262158
Total	23443010	575914439

Revenue by Income Group



Revenue by Week

