

## Superstore Sales Analysis Dashboard

Europe Asia-Pacific America Africa

Total Sales

12.6M

Avg Delivery Days

204K

Quantity

178K

Profit

1M

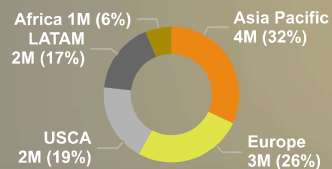
Total Cities

3650

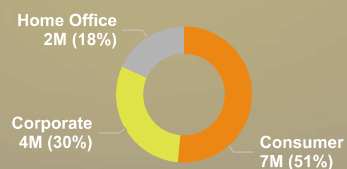
Returns

1079

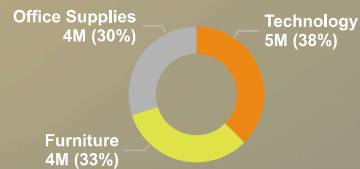
### Sum of Sales by Market



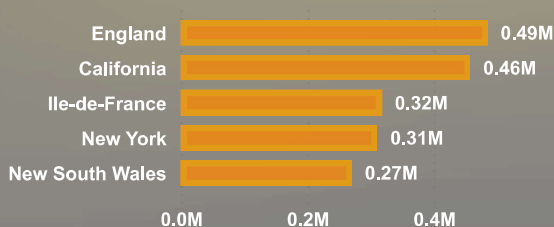
### Sum of Sales by Segment



### Sum of Sales by Category



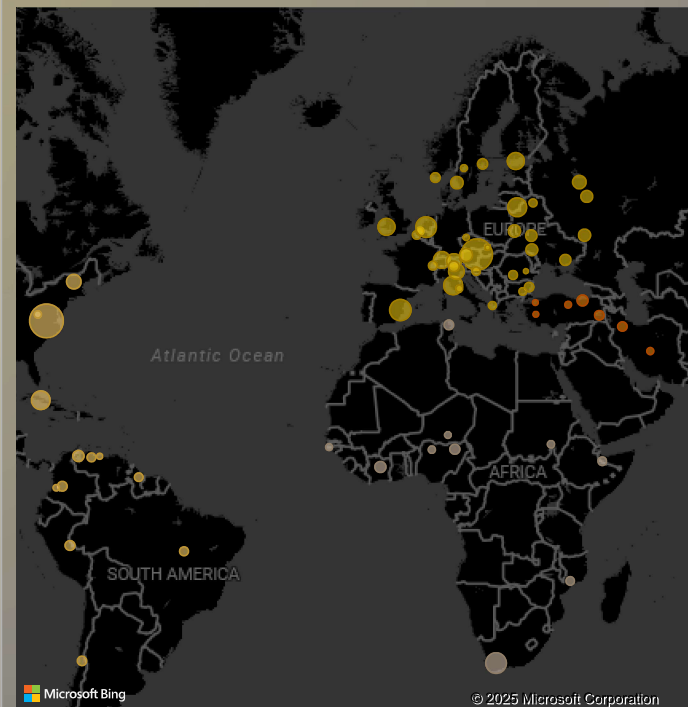
### Top 10 States with Highest Sales



### Top 10 States with Highest Profit

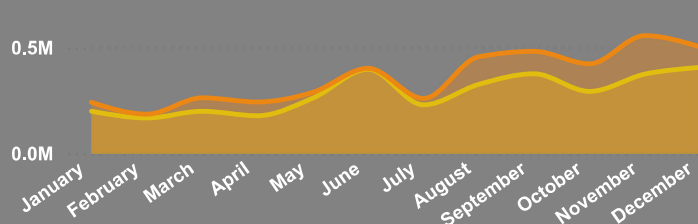


### Sum of Profit by State and Region



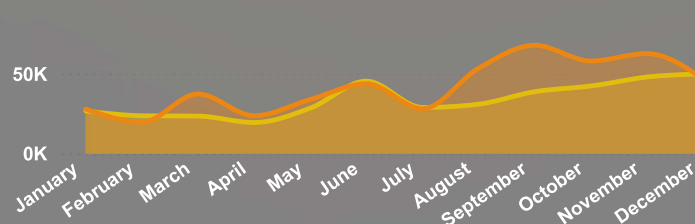
### Monthly Sales by YOY

Year 2014 2015



### Monthly Profit by YOY

Year 2014 2015



### Sales by Ship Mode and Category

