

Filter By City

All

Filter By Room Type

All

May 22

Jun 22

Jul 22

W
19

W
20

W
21

W
22

W
23

W
24

W
25

W
26

W
27

W
28

W
29

W
30



Revenue
1.69bn

↑ 0.2%

RevPAR
7.34K

↑ 0.2%

DSRN
2.53K

↑ 0.2%

Occupancy
57.8%

↑ 0.0%

ADR
12.70K

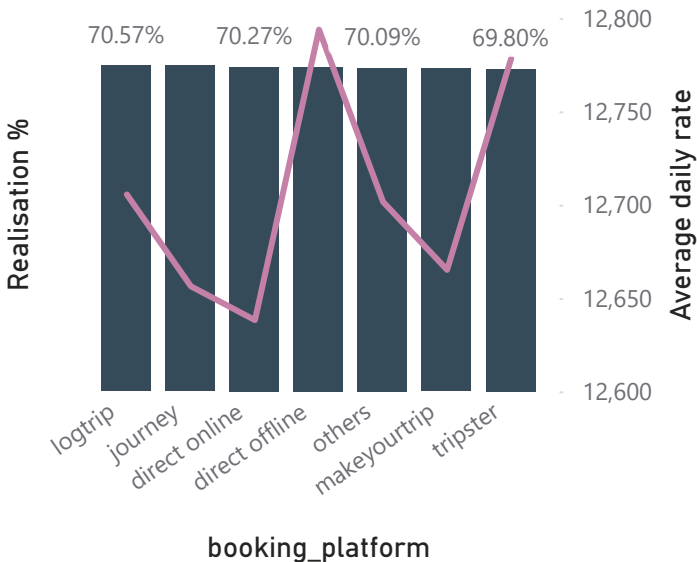
↑ 0.2%

Realisation
70.1%

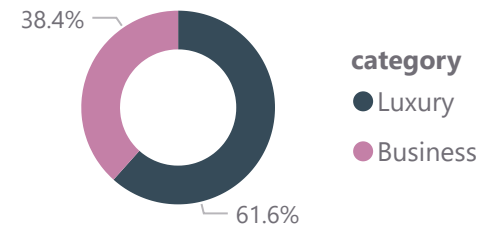
↓ -0.0%

Realisation% & ADR by Platform

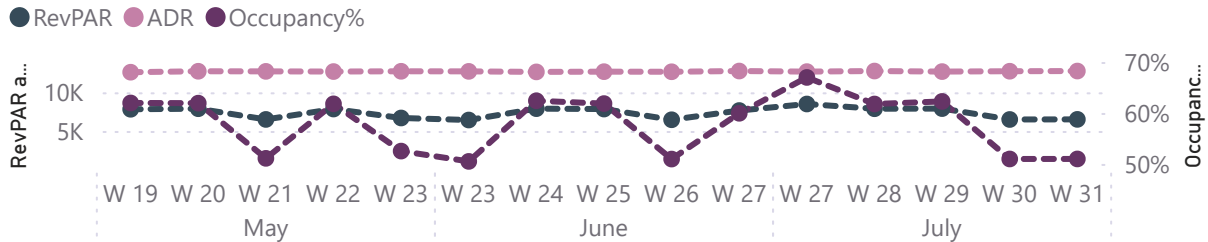
● Realisation % ● Average daily rate



Revenue by category



Trend By KPI



Place By key metrics

Id	property_name	city	Revenue	RevPAR	Occupancy	ADR	DSRN	DBRN	DURN	Realisation	Cancellation	Rating
16559	Atliq Exotica	Mumbai	117M	10,629	65.85%	16,141	121	80	56	70.39%	24.63%	4.32
17559	Atliq Exotica	Mumbai	93M	10,107	66.09%	15,293	101	67	47	70.81%	24.04%	4.32
18562	Atliq Bay	Hyderabad	68M	6,216	65.81%	9,446	121	80	56	70.20%	24.68%	4.31
17561	Atliq Blu	Mumbai	73M	9,447	66.19%	14,271	85	56	39	70.14%	24.41%	4.30
17563	Atliq Palace	Mumbai	100M	10,592	66.13%	16,016	104	69	49	70.67%	24.38%	4.29
19560	Atliq City	Bangalore	81M	8,965	65.53%	13,680	99	65	45	69.00%	26.46%	4.28
19562	Atliq Bay	Bangalore	81M	9,312	65.66%	14,183	96	63	44	70.47%	24.29%	4.28
16561	Atliq Blu	Delhi	57M	8,612	65.66%	13,115	73	48	33	69.85%	25.56%	4.28
16563	Atliq Palace	Delhi	88M	8,269	66.25%	12,480	117	78	54	70.02%	25.19%	4.27
18560	Atliq City	Hyderabad	60M	6,068	66.07%	9,185	109	72	51	70.91%	24.13%	4.26
16558	Atliq Grands	Delhi	36M	7,525	65.81%	11,436	52	34	24	70.01%	25.08%	4.25
18561	Atliq Blu	Hyderabad	55M	5,679	65.46%	8,676	107	70	49	70.36%	24.27%	4.25
19561	Atliq Blu	Bangalore	72M	6,774	53.25%	12,722	117	62	43	69.80%	24.64%	3.08
18563	Atliq Palace	Hyderabad	44M	5,014	52.89%	9,480	97	51	36	69.57%	26.00%	3.07
Total			1688M	7,337	57.79%	12,696	2,528	1,461	1,025	70.14%	24.84%	3.62

ADR-> Average Daily Rate

DSRN->Daily Sellable Room Night

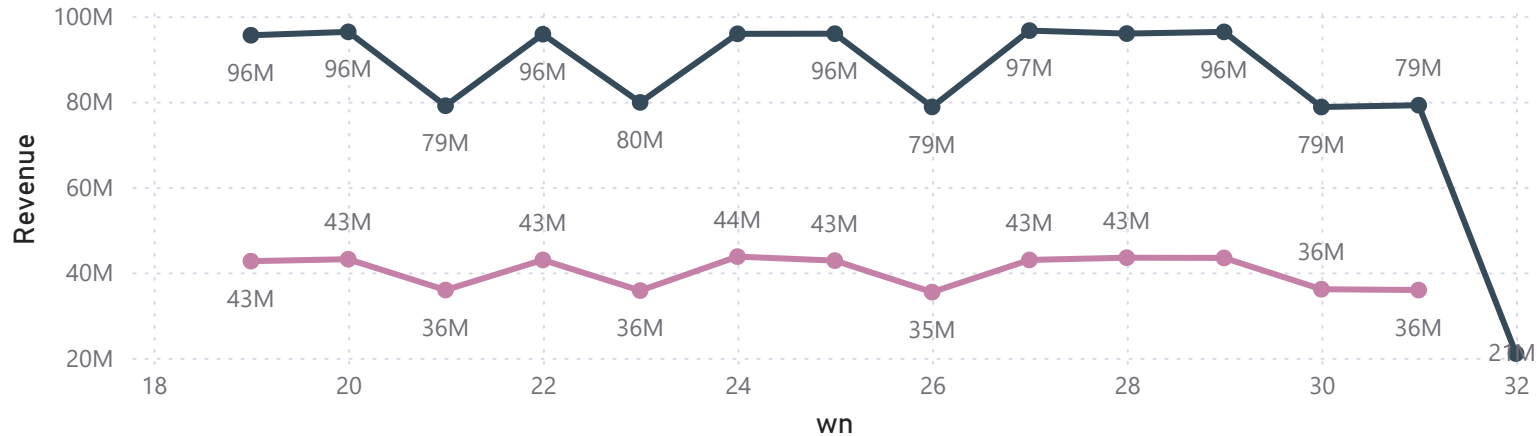
DBRN->Daily Booked Room Night

DURN->Daily Utilized Room Night

RevPAR->Revenue Par Available Room

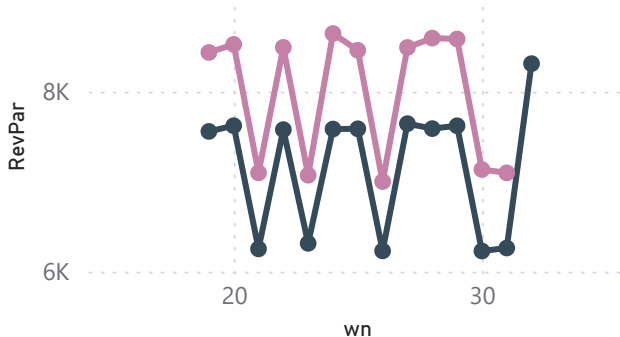
Revenue by wn and day_type

day_type ● weekday ● weekend



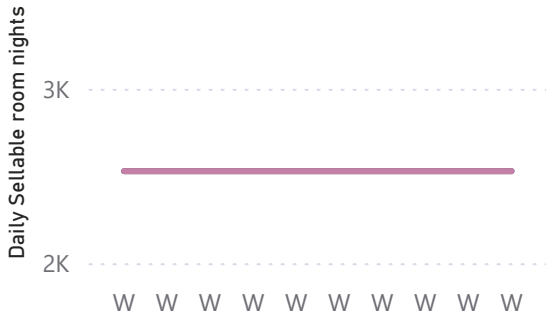
RevPar by wn and day_type

day_type ● weekday ● weekend



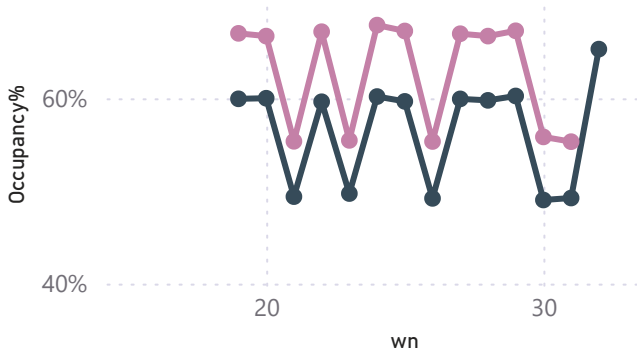
Daily Sellable room nights by week no and day_type

day_type ● weekday ● weekend



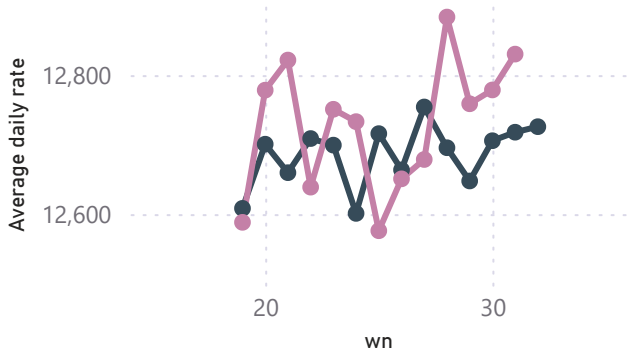
Occupancy% by wn and day_type

day_type ● weekday ● weekend



Average daily rate by wn and day_type

day_type ● weekday ● weekend



Realisation % by wn and day_type

day_type ● weekday ● weekend

