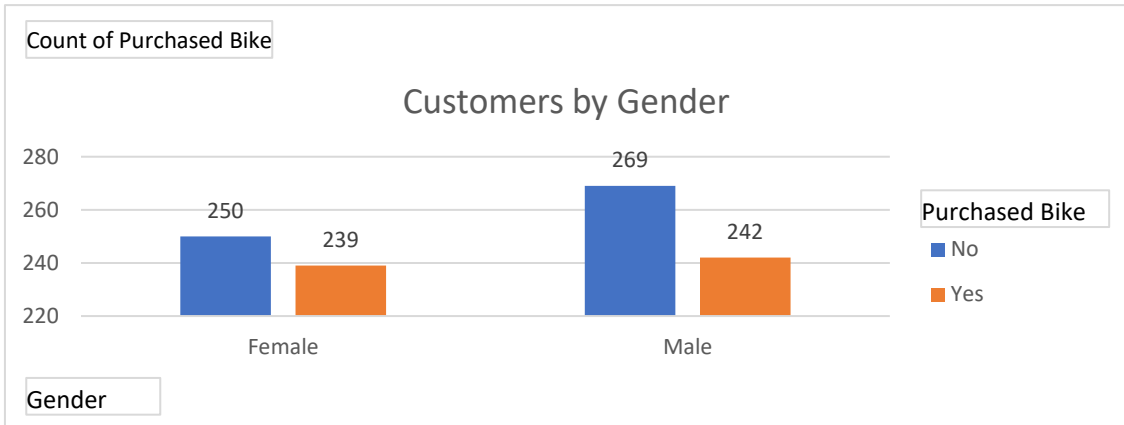
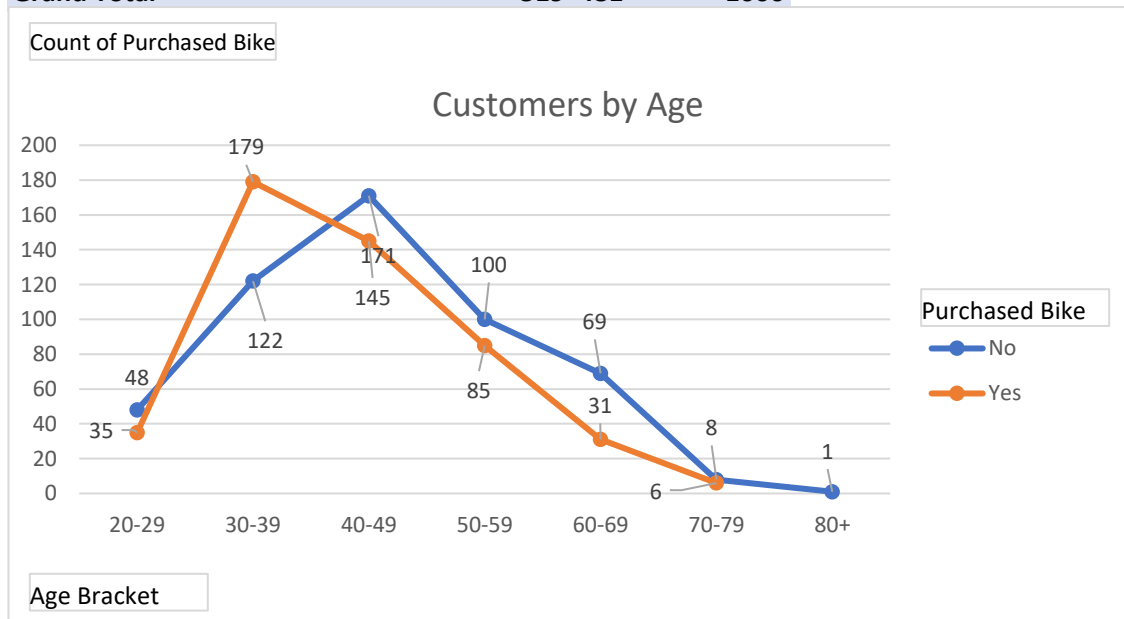


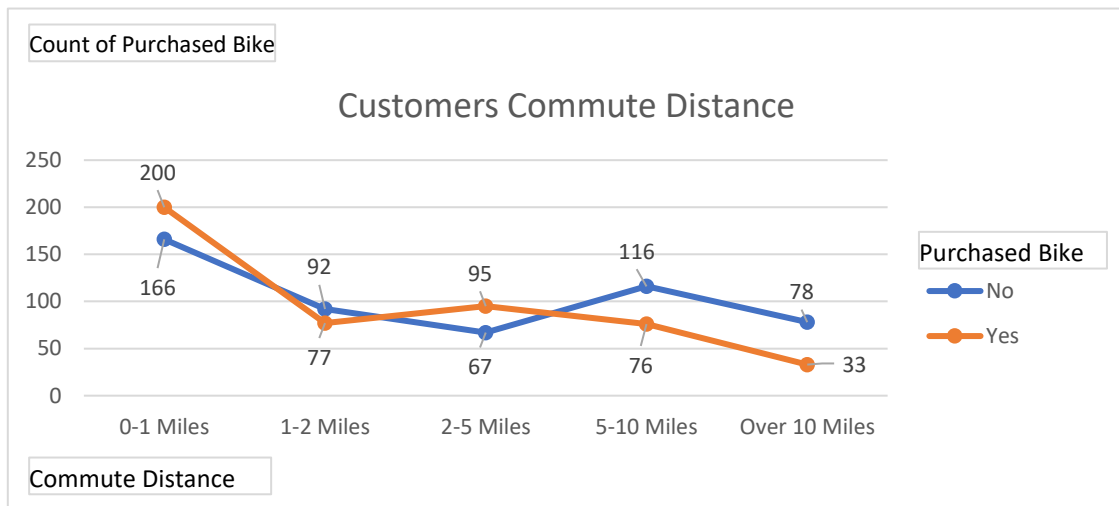
Count of Purchased Bike	Column Labels		
	No	Yes	Grand Total
Row Labels			
Female	250	239	489
Male	269	242	511
Grand Total	519	481	1000



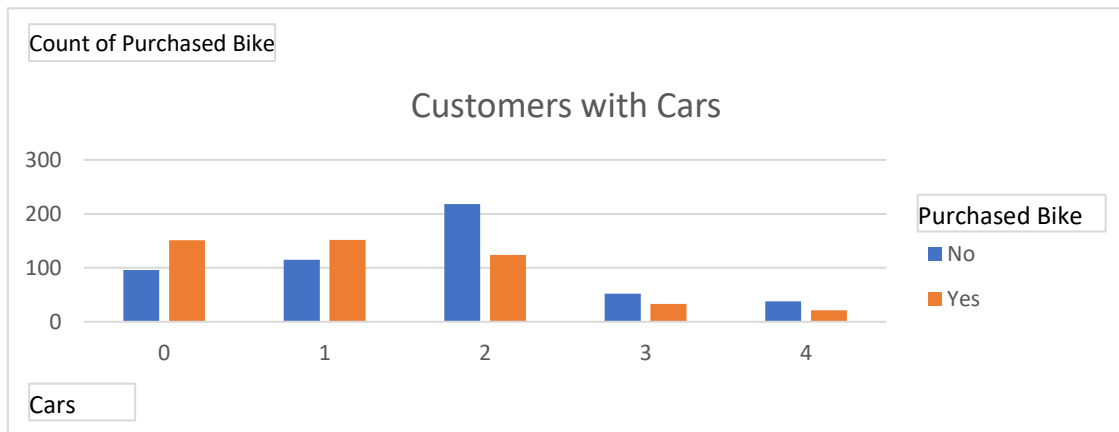
Count of Purchased Bike	Column Labels		
	No	Yes	Grand Total
Row Labels			
20-29	48	35	83
30-39	122	179	301
40-49	171	145	316
50-59	100	85	185
60-69	69	31	100
70-79	8	6	14
80+	1		1
Grand Total	519	481	1000



Count of Purchased Bike Row Labels	Column Labels		
	No	Yes	Grand Total
0-1 Miles	166	200	366
1-2 Miles	92	77	169
2-5 Miles	67	95	162
5-10 Miles	116	76	192
Over 10 Miles	78	33	111
Grand Total	519	481	1000



Count of Purchased Bike Row Labels	Column Labels		
	No	Yes	Grand Total
0	96	151	247
1	115	152	267
2	218	124	342
3	52	33	85
4	38	21	59
Grand Total	519	481	1000



Bike Customers Dashboard

Marrital Status

Married

Single

Income

10000

20000

30000

40000

50000

60000

70000

80000

90000

100000

110000

120000

130000

Education

Bachelors

Graduate Degree

High School

Partial College

Partial High School

Region

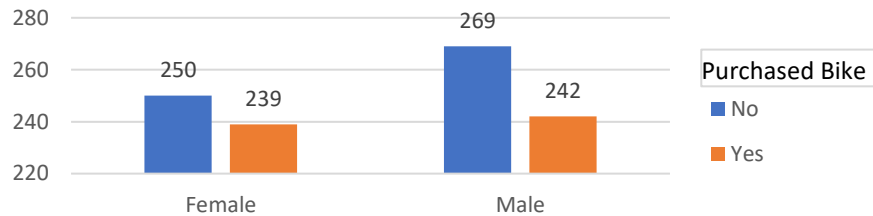
Europe

North America

Pacific

Count of Purchased Bike

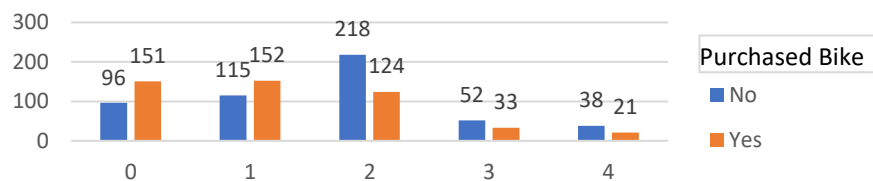
Customers by Gender



Gender

Count of Purchased Bike

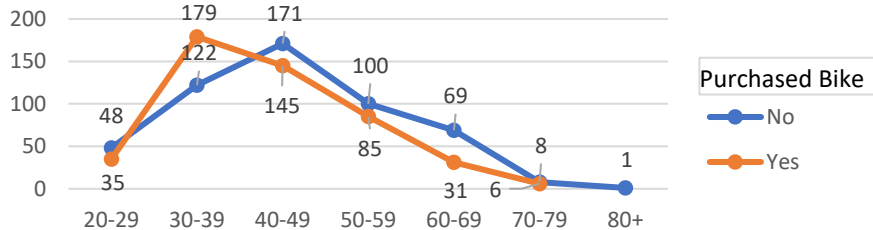
Customers with Cars



Cars

Count of Purchased Bike

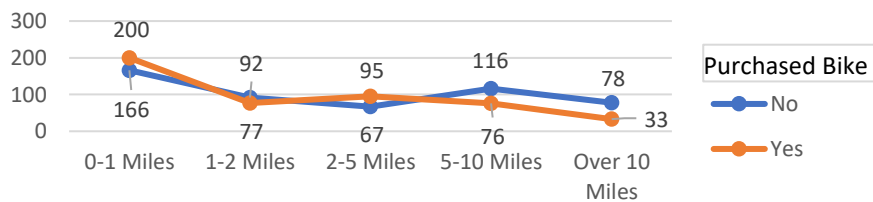
Customers by Age



Age Bracket

Count of Purchased Bike

Customers Commute Distance



Commute Distance