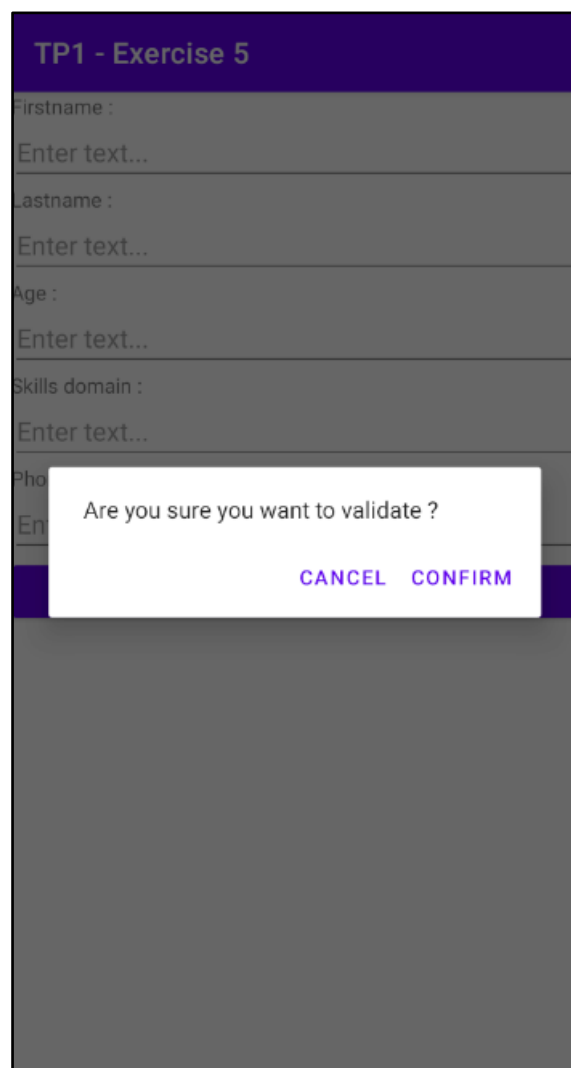


TP1 – Les bases d'Android

Exercice 5 :

Boîte de dialogue de confirmation



The image shows a screenshot of an Android application interface. At the top, there is a dark blue header bar with the text "TP1 - Exercice 5" in white. Below the header, there is a form with several text input fields. The labels for these fields are "Firstname :", "Lastname :", "Age :", "Skills domain :", "Phone number :", and "Email :". Each label is followed by a text input field with the placeholder text "Enter text...". A confirmation dialog box is overlaid on the form, displaying the message "Are you sure you want to validate ?" in black text. At the bottom of the dialog box, there are two buttons: "CANCEL" and "CONFIRM", both in blue text. The background of the dialog box is white, and it has a slight shadow effect.

Exercice 6 :

Formulaire et validation

TP1 - Exercise 6

Firstname :
Nicolas

Lastname :
LAURET

Age :
22

Skills domain :
Java, Android

Phone number :
012345678

VALIDATE

Affichage des informations et
boutons de navigation

TP1 - Exercise 6

Firstname :Nicolas
Lastname :LAURET
Age :22
Skills domain :Java, Android
Phone number :012345678

BACK

OK


3^{ème} activité (appui sur « OK »)

TP1 - Exercise 6

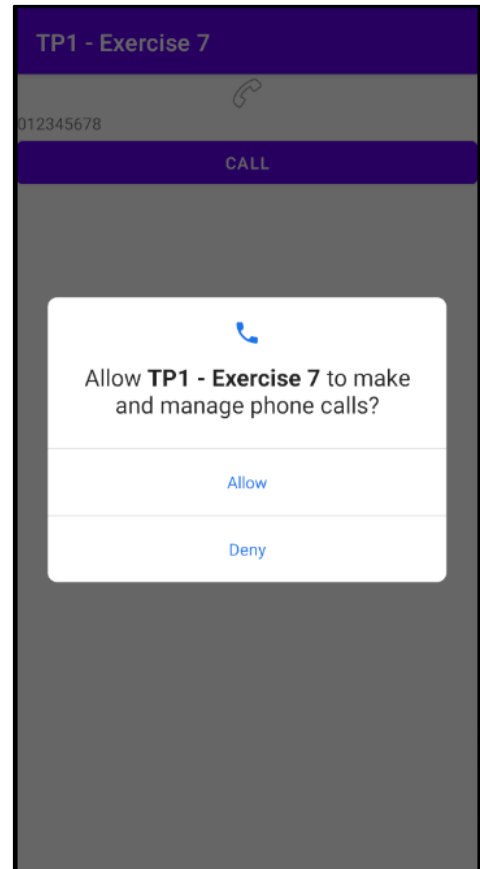
You are on the 3rd activity !

Exercice 7 :

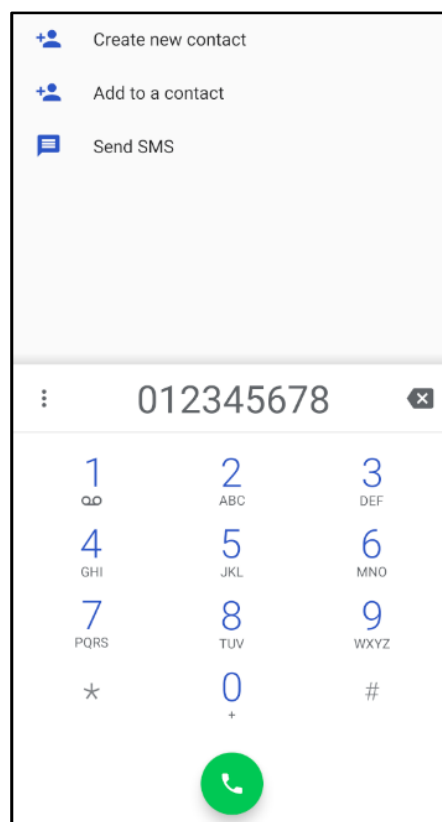
Interface d'appel



Demande d'autorisation d'appel



Écran d'appel (appui sur « Call »)



Exercice 8 :

Saisie de l'itinéraire

TP1 - Exercice 8

ville de départ :

Marseille

ville de d'arrivée :

Montpellier

RECHERCHER

Liste des horaires de trains pour l'itinéraire

TP1 - Exercice 8

Train T4 | 08/02 12:45 | Marseille -> Montpellier (1h55)
Train T7 | 10/02 20:30 | Marseille -> Montpellier (1h15)