



SALES DASHBOARD

2019



City

All

34,492.04K



Revenue



209K

SALES QTY



58.83%

PROFIT MARGIN

Product

All

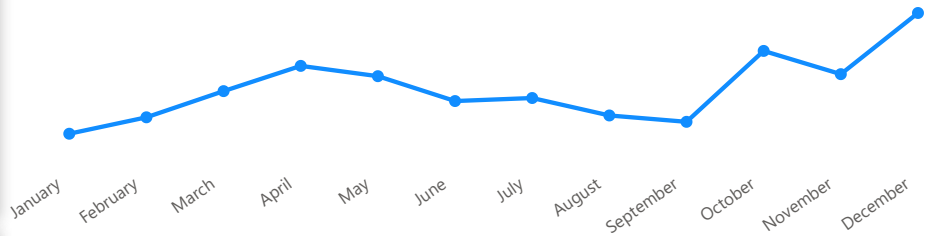
Month

- ☐ January
- ☐ February
- ☐ March
- ☐ April
- ☐ May
- ☐ June

DAY

- ☐ wednesday
- ☐ tuesday
- ☐ thursday
- ☐ sunday
- ☐ saturday
- ☐ monday
- ☐ friday

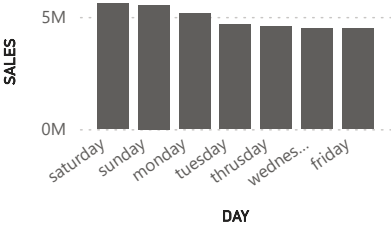
Sales by Month




Top 5 Cities by Sales



Weekly Sales Distribution by Weekday



Top 5 Product by Sales Count



top 5 best selling product

