

PROJECT REPORT TEMPLATE

1. Introduction:

1.1 Overview

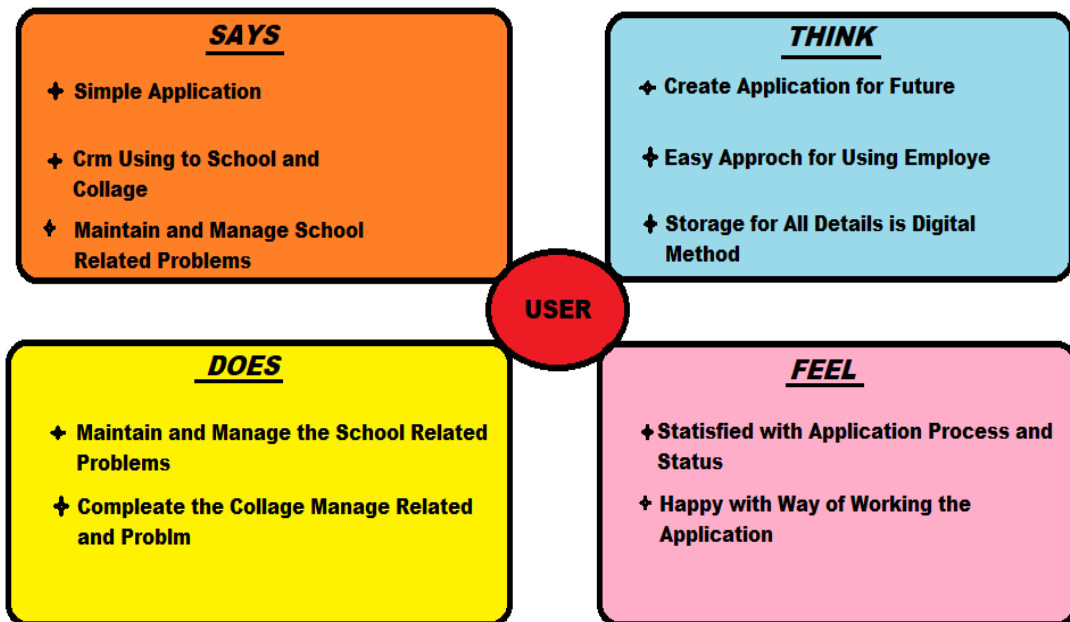
The project is to provide real-time knowledge for all the students who have basic knowledge of Salesforce and Looking for a real-time project.

1.2 Purpose

This project will also help those professionals who are in cross-technology and want to switch to salesforce. With the help of this project they will gain knowledge and can include it into their resume as well.

2. Problem Definition & Design Thinking:

2.1 Empathy Map



2.2 Ideation & Brainstroming Map

IDEATION & BRAINSTORMING MAP

VINOTHA

SHE SAID , FIRSTLY CREATED THE OBJECT,

THE OBJECTS,SCHOOL , STUDENTS,
PARENT....

WE CREATED ABOVE OBJECTS

NARMATHA

SHE HAD SAID TO CREAT THE TABS,

THAT IS ALSO WE NOW SCHOOLS..

WE CREATED THE TABS....

YUVASRI

SHE HAD SAID TO CREATE THE FIELD &
RELATIONSHIPS

FINALLY WE CREATED THE FIELD AND
RELATIONSHIPS...

BRUNTHA

SHE HAD SAID TO COLLEBRATING THE FIELDS WITH OUR
SCHOOL MANAGEMENT APP

AND SHE SAID TO TEST SCHOOL MANAGEMENT
APP IN THE SALESFORCE PLACEMENT....

3. Result:

3.1 Data Model

[Field (Data Type)]

Object:1- School

***Address(Text Area)**

***District(Text Area)**

***Highest marks(Lookup)**

***Number of Students(Master-detail)**

****Phone Number(Phone)***

****School Name(Text)***

****School Websites(Text Area)***

Object:2- Students

****Class(Number)***

****Marks(Number)***

****Students Name(text)***

****Results(Picklist)***

****Students Name(Text)***

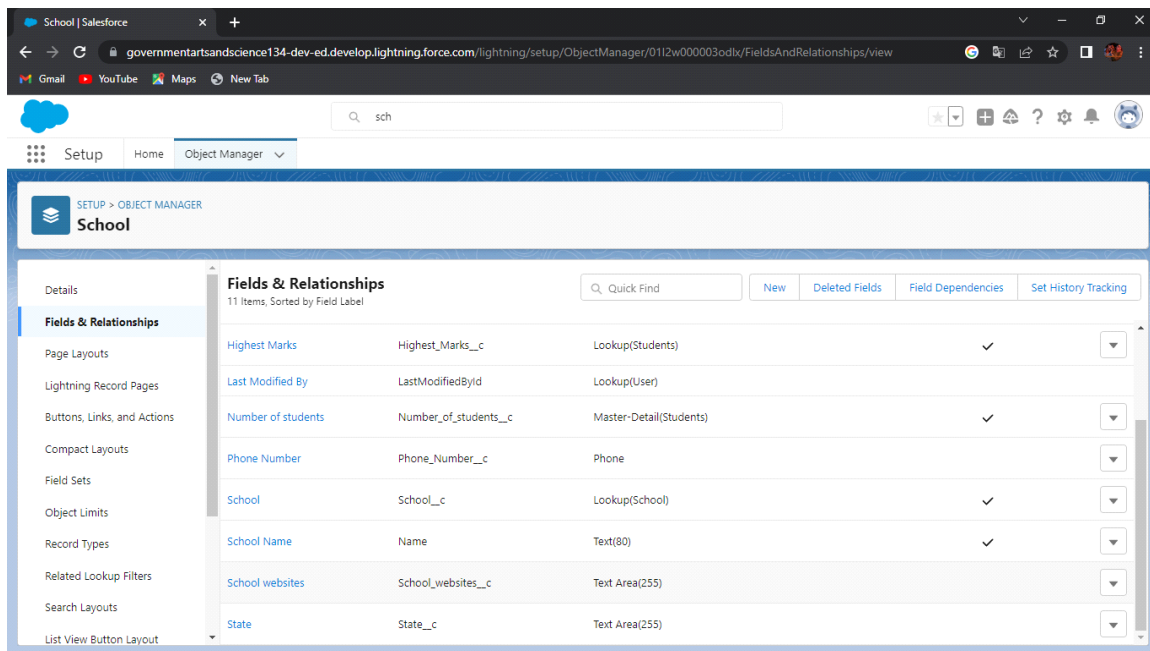
Object:3- Parent

****Parent Name(Text)***

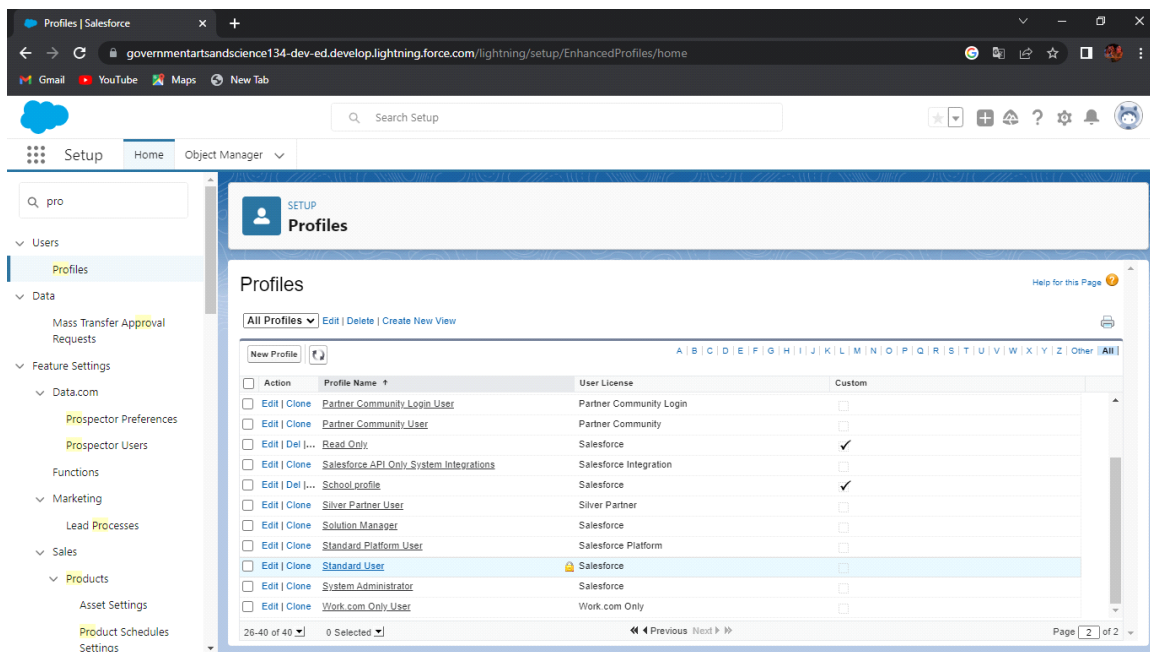
****Parent Number(Phone)***

****Parent Address(Text Area)***

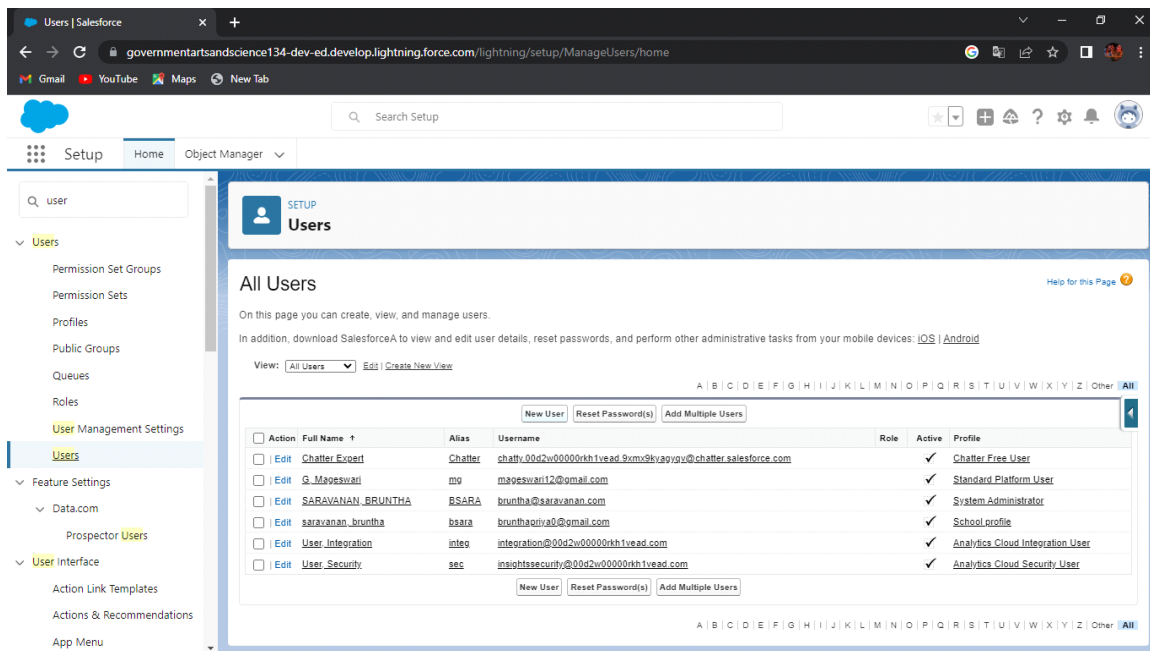
3.2 Activity & Screenshots



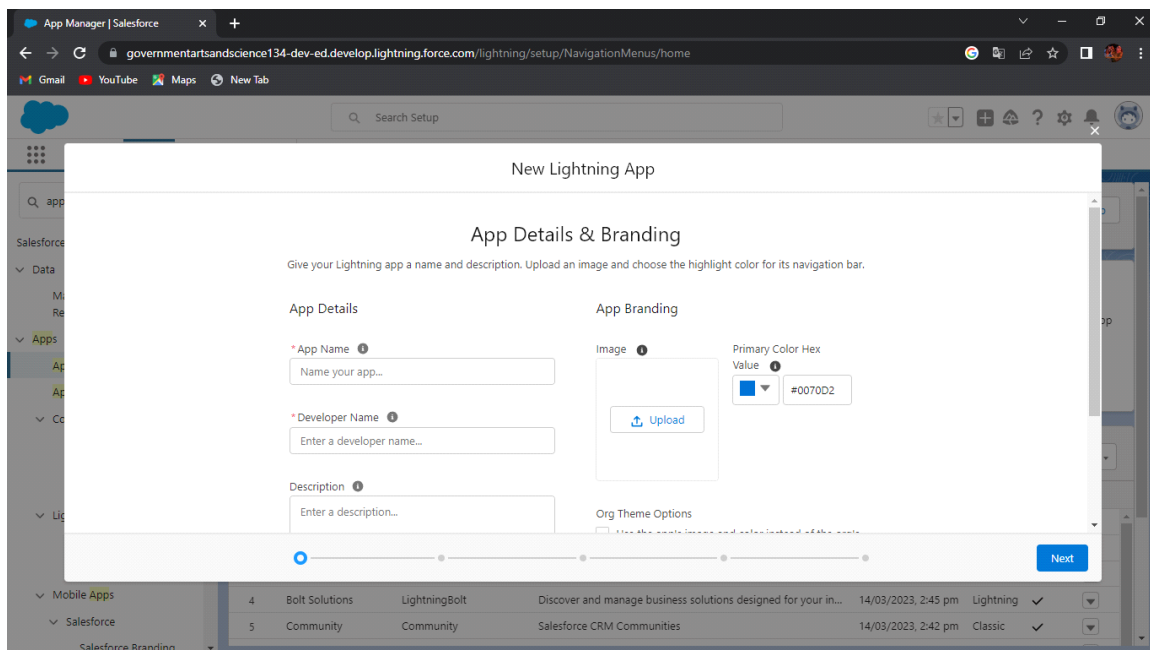
School Object - Fields & Relationship Create Photo



Profile - New Profiles Create (Creation on Profiles)



Users - New User Create For Many User



App Manager - Lightning App Create For New Lightning App

4. Trailhead Profile Public URL:

Team Head: <https://trailblazer.me/id/bpriya117>

Team Member1: <https://trailblazer.me/id/vinok31>

Team Member2: <https://trailblazer.me/id/ymariyappan1>

Team Member3: <https://trailblazer.me/id/nnarmatham>

5. Advantages & Disadvantages:

Advantages

****Improvement in the performance of the students.***

****Reduces the efforts.***

****Increases the efficiency of the teachers.***

****Improved communication.***

****User requirements .***

Disadvantages

****Complex-user interface may lead to increased difficulty in acceptance of the student management software among the school staff.***

6. Application:

A school management system is a software application that is designed to streamline various administrative tasks within a school.

7. Conclusion:

The project work titled `School Management System` has been designed using PHP Hypertext Pre Processor where in many user friendly form controls have been added in order to make it a user interactive application.

8. Future Scope:

Developing the goals and policies for school activities . Providing direction to the developmental programmes designed to achieve the goals and purposes. Planing and implementing programmes of school organisation. Procuring and managing resources men and material necessary for educational process.