

HR DATA ANALYTICS

Department

All



TotalEmp

1470

Attritioncount

237

AttritionRate

16%

AverageIncome

6.5K

AverageYears

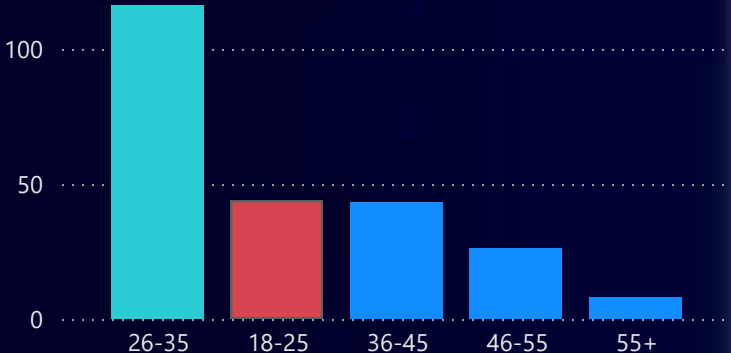
7.0

Gender

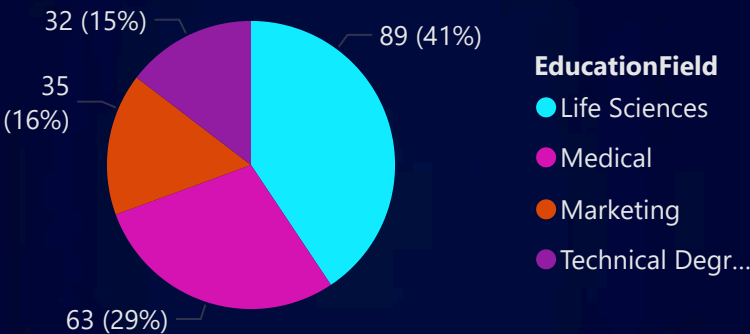
Female

Male

Attrition by Agegroup



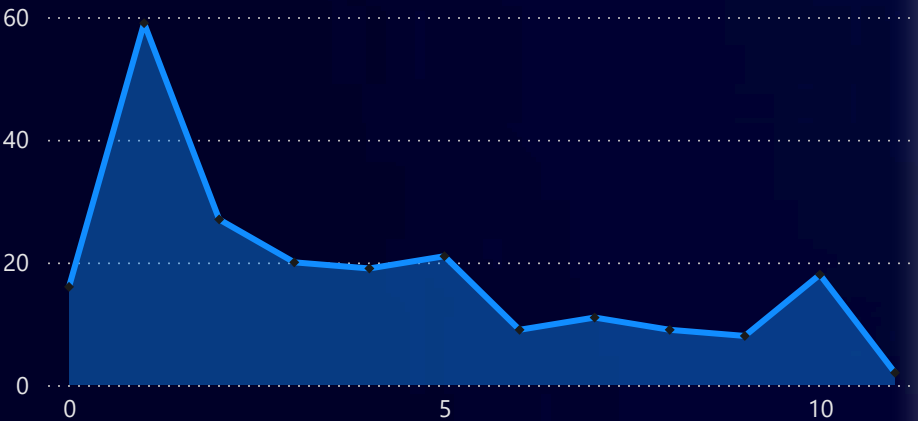
AttritionCount by EducationField



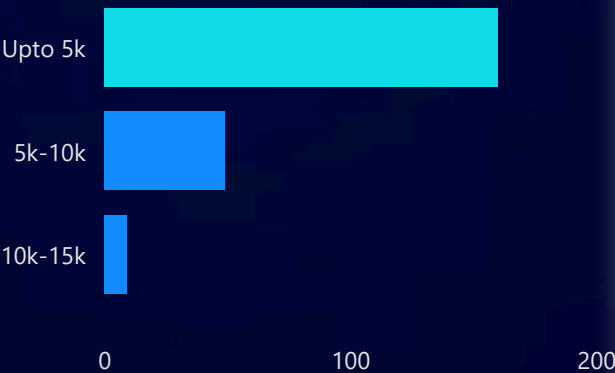
Attrition by JobSatisfaction

JobRole	1	2	3	4	Total
Healthcare Representative	2	2	1	4	9
Human Resources	5	2	3	2	12
Laboratory Technician	20	8	21	13	62
Manager	1	2	1	1	5
Manufacturing Director	2	2	4	2	10
Research Director	0	1	1	0	2
Research Scientist	13	10	15	9	47
Sales Executive	16	9	18	14	57
Sales Representative	7	10	9	7	33
Total	66	46	73	52	237

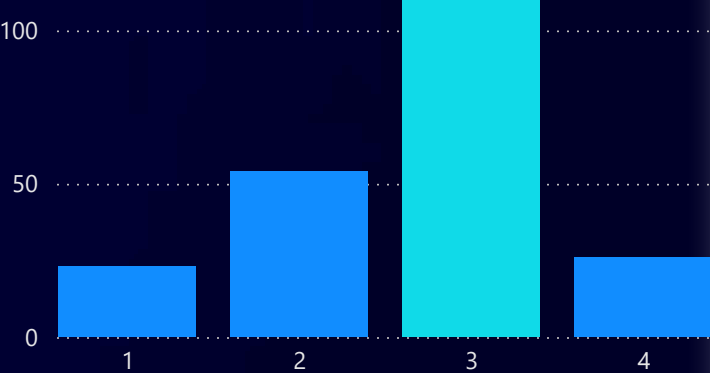
Attrition by YearsAtCompany



Attrition by SalarySlab



Attrition by WorkLifeBalance



Build visuals with your data

Select or drag fields from the **Data** pane onto the report canvas.

