


Story 1

CURRENT EMPLOYEE	DISTANCE FROM HOME	MONTHLY INCOME	EMPLOYEE COUNT
------------------	--------------------	----------------	----------------



Department

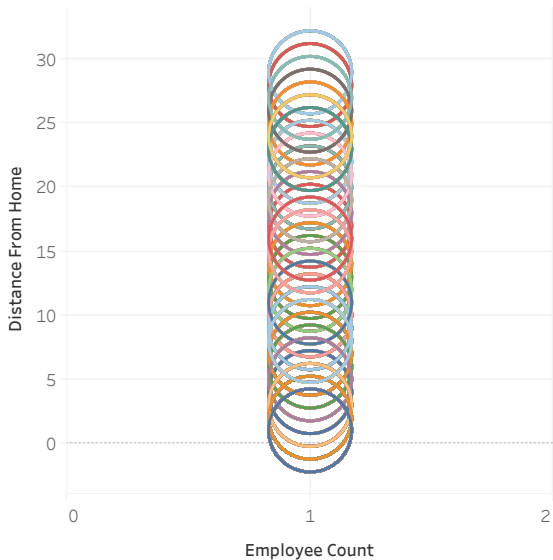
- HR
- R&D
- Sales

Daily Rate

- 47,347
- 200,000
- 400,000
- 600,000
- 775,384

Story 1

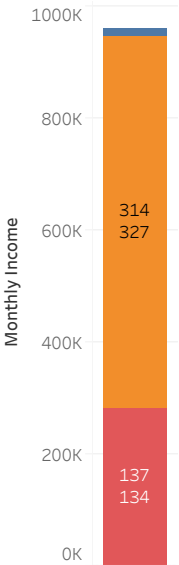
CURRENT EMPLOYEE	DISTANCE FROM HOME	MONTHLY INCOME	EMPLOYEE COUNT
------------------	--------------------	----------------	----------------



- Employee Number
- 1
 - 2
 - 4
 - 5
 - 7
 - 8
 - 10
 - 11
 - 12
 - 13
 - 14
 - 15
 - 16
 - 18
 - 19
 - 20
 - 21
 - 22
 - 23

Story 1

CURRENT EMPLOYEE	DISTANCE FROM HOME	MONTHLY INCOME	EMPLOYEE COUNT
------------------	--------------------	----------------	----------------



- Education
- High School
- Department
- HR
 - R&D
 - Sales

Story 1

CURRENT EMPLOYEE	DISTANCE FROM HOME	MONTHLY INCOME	EMPLOYEE COUNT
------------------	--------------------	----------------	----------------

